





Glides, inserts and plugs



Caps










Height adjustment



Bearing bushings and spacers




Protective elements



Various furniture fittings



Connectors and fasteners



Control elements



Cable management



Glides, inserts and plugs

Plastic inserts and plastic plugs for round, rectangular, square, oval, triangular, and inch tubes for insertion. Some also with felt, plastic, or metal slide face.







GFL



Glides with felt slide base

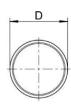
Application: for round tubes

Additional Info: Attention! Please consider that not all

glides have the same clamping ribs form

Material: polyethylene









Order No.	Tube outside Ø	Head Ø	Height	Shaft Ø	Shaft length	Rib Ø	Colour	PU*	MOQ**
		D	н	d	L	d1			
060000150001/FI	15 x 1,5-2	15,0	7,0	8,0	9,6	13,2	black	500	-
060000160001/FI	16 x 1,5-2	16,0	7,0	10,0	10,0	14,1	black	1000	-
060000180001/FI	18 x 1,5-2	18,0	7,0	13,3	12,0	16,8	black	1000	-
060000190001/FI	19 x 1,5-2	19,0	7,0	14,2	11,0	17,8	black	1000	-
060000200001/FI	20 x 1,5-2	20,0	7,0	15,1	12,0	19,0	black	1000	-
060000220001/FI	22 x 1,5-2	22,0	7,0	15,8	11,8	20,6	black	1000	-
060000250001/FI	25 x 1,5-2	25,0	8,0	18,8	11,8	24,0	black	500	-
060000280001/FI	28 x 1,5-2	28,0	8,0	21,5	14,0	27,0	black	100	-
060000300001/FI	30 x 1,5-2	30,0	8,0	23,4	14,0	29,0	black	100	-
060000320001/FI	32 x 1,5-2	32,0	8,0	26,3	14,5	30,5	black	500	-
060000350001/FI	35 x 1,5-2	35,0	8,0	29,5	14,0	34,2	black	500	-

GL



Inserts for round tubes


Application: for round tubes

Additional Info: optionally available with welded felt.

Attention! Please consider that not all glides have the same clamping ribs form

Material: polyethylene black, white, grey Standard-Colour:







Order No.	Tube outside Ø	For other tube wall thickness	Head Ø	Height	Shaft length	Colour	PU*	MOQ**
			D	Н	L			
060401250001000	125	1-4	124,4	6,0	33,5	black	50	-
060401250002000	125	1-4	124,4	6,0	33,5	grey	50	-
060401250003000	125	1-4	124,4	6,0	33,5	white	50	-
060501250001000	125	4-7,5	124,4	6,0	33,5	black	50	-
060501250002000	125	4-7,5	124,4	6,0	33,5	grey	50	-
060501250003000	125	4-7,5	124,4	6,0	33,5	white	50	-
060000100001000	10		10,0	4,0	6,0	black	5000	-
060000100001001	10		10,0	4,0	6,0	black	1000	5000
060000100002000	10		10,0	4,0	6,0	grey	5000	5000
060000100002001	10		10,0	4,0	6,0	grey	1000	5000
060000100003000	10		10,0	4,0	6,0	white	5000	5000
060000120001000	12	1-1,5	12,0	4,0	10,0	black	10000	-
060000120001001	12	1-1,5	12,0	4,0	10,0	black	1000	-
060000120002000	12	1-1,5	12,0	4,0	10,0	grey	10000	10000
060000120002001	12	1-1,5	12,0	4,0	10,0	grey	1000	10000
060000120003000	12	1-1,5	12,0	4,0	10,0	white	10000	10000
060000120003001	12	1-1,5	12,0	4,0	10,0	white	1000	10000
060000130001000	13		13,0	4,0	10,0	black	5000	-
060000130001001	13		13,0	4,0	10,0	black	1000	5000
060000130002000	13		13,0	4,0	10,0	grey	5000	5000
060000130002001	13		13,0	4,0	10,0	grey	1000	5000
060000130003000	13		13,0	4,0	10,0	white	5000	5000
060000130003001	13		13,0	4,0	10,0	white	1000	5000
060000140001000	14		14,0	4,0	9,3	black	5000	-
060000140001001	14		14,0	4,0	9,3	black	1000	5000
060000140002000	14		14,0	4,0	9,3	grey	5000	5000
060000140002001	14		14,0	4,0	9,3	grey	1000	5000
060000140003000	14		14,0	4,0	9,3	white	5000	5000
060000140003001	14		14,0	4,0	9,3	white	1000	5000
060000150001000	15		15,0	4,0	9,6	black	5000	-
060000150001001	15		15,0	4,0	9,6	black	1000	5000

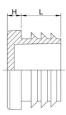
Please note that the product illustrations are exemplary images that could deviate from the ordered/delivered products.


All of the dimensions are in mm should nothing to the contrary be stated.

**PU = Packaging Unit, SW = Spanner opening, n.w. = not detachable, o. K. = excl. The head, o. B. = excl. The collar, m. R. = with the radius, MOQ = Minimum Order Quantity.

** MOQ: Parts with MOQ, set-up costs may apply.

Application: for round tubes Material: polyethylene Standard-Colour: black, white, grey







Order No.	Tube outside Ø	For other tube wall thickness	Head Ø	Height	Shaft length	Colour	PU*	MOQ**
			D	Н	L			
060000150002000	15		15,0	4,0	9,6	grey	5000	5000
060000150002001	15		15,0	4,0	9,6	grey	1000	5000
060000150003000	15		15,0	4,0	9,6	white	5000	5000
060000150003001	15		15,0	4,0	9,6	white	1000	5000
060000160001000	16		16,0	4,0	10,0	black	10000	-
060000160001001	16		16,0	4,0	10,0	black	1000	-
060000160002000	16		16,0	4,0	10,0	grey	10000	10000
060000160002001	16		16,0	4,0	10,0	grey	1000	10000
060000160003000	16		16,0	4,0	10,0	white	10000	10000
060000160003001	16		16,0	4,0	10,0	white	1000	10000
060000180001000	18		18,0	4,1	12,0	black	5000	-
060000180001001	18		18,0	4,1	12,0	black	1000	5000
060000180002000	18		18,0	4,1	12,0	grey	5000	15000
060000180002001	18		18,0	4,1	12,0	grey	1000	15000
060000180003000	18		18,0	4,1	12,0	white	5000	15000
060000180003001	18		18,0	4,1	12,0	white	1000	15000
060000190001000	19		19,0	4,1	11,0	black	5000	-
060000190001001	19		19,0	4,1	11,0	black	1000	5000
060000190002000	19		19,0	4,1	11,0	grey	5000	10000
060000190002001	19		19,0	4,1	11,0	grey	1000	10000
060000190003000	19		19,0	4,1	11,0	white	5000	10000
060000190003001	19		19,0	4,1	11,0	white	1000	10000
060000200001000	20		20,0	4,0	12,0	black	5000	-
060000200001001	20		20,0	4,0	12,0	black	1000	-
060000200002000	20		20,0	4,0	12,0	grey	5000	-
060000200002001	20		20,0	4,0	12,0	grey	1000	5000
060000200003000	20		20,0	4,0	12,0	white	5000	-
060000200003001	20		20,0	4,0	12,0	white	1000	5000
060000220001000	22		22,0	4,0	11,8	black	5000	-
060000220001001	22		22,0	4,0	11,8	black	1000	-
060000220002000	22		22,0	4,0	11,8	grey	5000	10000

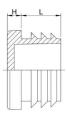
Please note that the product illustrations are exemplary images that could deviate from the ordered/delivered products.


All of the dimensions are in mm should nothing to the contrary be stated.

**PU = Packaging Unit, SW = Spanner opening, n.w. = not detachable, o. K. = excl. The head, o. B. = excl. The collar, m. R. = with the radius, MOQ = Minimum Order Quantity.

** MOQ: Parts with MOQ, set-up costs may apply.

Application: for round tubes Material: polyethylene Standard-Colour: black, white, grey







Order No.	Tube outside Ø	For other tube wall thickness	Head Ø	Height	Shaft length	Colour	PU*	MOQ**
			D	Н	L			
060000220002001	22		22,0	4,0	11,8	grey	1000	10000
060000220003000	22		22,0	4,0	11,8	white	5000	10000
060000220003001	22		22,0	4,0	11,8	white	1000	10000
060000250001000	25		25,0	5,0	11,8	black	5000	-
060000250001001	25		25,0	5,0	11,8	black	500	-
060000250002000	25		25,0	5,0	11,8	grey	5000	-
060000250002001	25		25,0	5,0	11,8	grey	500	5000
060000250003000	25		25,0	5,0	11,8	white	5000	-
060000250003001	25		25,0	5,0	11,8	white	500	5000
060000270001000	27		27,0	5,0	13,8	black	2500	-
060000270001001	27		27,0	5,0	13,8	black	500	2500
060000270002000	27		27,0	5,0	13,8	grey	2500	2500
060000270003000	27		27,0	5,0	13,8	white	2500	2500
060000280001000	28		28,0	5,0	14,0	black	5000	-
060000280001001	28		28,0	5,0	14,0	black	500	-
060000280002000	28		28,0	5,0	14,0	grey	5000	5000
060000280002001	28		28,0	5,0	14,0	grey	500	4000
060000280003000	28		28,0	5,0	14,0	white	5000	5000
060000280003001	28		28,0	5,0	14,0	white	500	4000
060000300001000	30		30,0	5,0	14,0	black	2000	-
060000300001001	30		30,0	5,0	14,0	black	500	-
060000300002000	30		30,0	5,0	14,0	grey	2000	6000
060000300002001	30		30,0	5,0	14,0	grey	500	6000
060000300003000	30		30,0	5,0	14,0	white	2000	6000
060000300003001	30		30,0	5,0	14,0	white	500	6000
060000320001000	32		32,0	5,0	14,5	black	2000	-
060000320001001	32		32,0	5,0	14,5	black	500	2000
060000320002000	32		32,0	5,0	14,5	grey	2000	-
060000320002001	32		32,0	5,0	14,5	grey	500	2000
060000320003000	32		32,0	5,0	14,5	white	2000	4000
060000320003001	32		32,0	5,0	14,5	white	500	4000

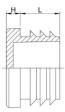
Please note that the product illustrations are exemplary images that could deviate from the ordered/delivered products.


All of the dimensions are in mm should nothing to the contrary be stated.

**PU = Packaging Unit, SW = Spanner opening, n.w. = not detachable, o. K. = excl. The head, o. B. = excl. The collar, m. R. = with the radius, MOQ = Minimum Order Quantity.

** MOQ: Parts with MOQ, set-up costs may apply.

Application: for round tubes Material: polyethylene Standard-Colour: black, white, grey







Order No.	Tube outside Ø	For other tube wall thickness	Head Ø	Height	Shaft length	Colour	PU*	MOQ**
			D	Н	L			
060000340001000	34		34,0	5,5	14,5	black	2500	-
060000340001001	34		34,0	5,5	14,5	black	500	-
060000340002000	34		34,0	5,5	14,5	grey	2500	-
060000340003000	34		34,0	5,5	14,5	white	2500	2500
060000340003001	34		34,0	5,5	14,5	white	500	2500
060000350001000	35		35,0	5,0	14,3	black	2500	-
060000350001001	35		35,0	5,0	14,3	black	250	-
060000350002000	35		35,0	5,0	14,3	grey	2500	2500
060000350003000	35		35,0	5,0	14,3	white	2500	2500
060000350003001	35		35,0	5,0	14,3	white	250	2500
060000360001000	36		36,0	5,0	13,8	black	2000	-
060000360002000	36		36,0	5,0	13,8	grey	1000	3000
060000360003000	36		36,0	5,0	13,8	white	1000	3000
060000380001000	38		38,0	5,0	11,8	black	1000	-
060000380002000	38		38,0	5,0	11,8	grey	1000	2000
060000380003000	38		38,0	5,0	11,8	white	1000	-
060000400001000	40		40,0	5,0	11,7	black	1000	-
060000400002000	40		40,0	5,0	11,7	grey	1000	-
060000400003000	40		40,0	5,0	11,7	white	1000	2000
060000420001000	42		42,0	5,0	11,5	black	1000	-
060000420002000	42		42,0	5,0	11,5	grey	1000	2000
060000420003000	42		42,0	5,0	11,5	white	1000	2000
060000450001000	45		45,3	5,0	15,0	black	1000	-
060000450002000	45		45,3	5,0	15,0	grey	1000	-
060000450003000	45		45,3	5,0	15,0	white	1000	2000
060000500001000	50	1,5-2,5	50,0	5,2	16,0	black	1000	-
060000500001001	50	1,5-2,5	50,0	5,2	16,0	black	100	1000
060000500002000	50	1,5-2,5	50,0	5,2	16,0	grey	1000	2000
060000500003000	50	1,5-2,5	50,0	5,2	16,0	white	1000	2000
060000550001000	55		55,0	4,7	13,7	black	1000	-
060000550001001	55		55,0	4,7	13,7	black	100	1000

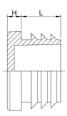
Please note that the product illustrations are exemplary images that could deviate from the ordered/delivered products.


All of the dimensions are in mm should nothing to the contrary be stated.

**PU = Packaging Unit, SW = Spanner opening, n.w. = not detachable, o. K. = excl. The head, o. B. = excl. The collar, m. R. = with the radius, MOQ = Minimum Order Quantity.

** MOQ: Parts with MOQ, set-up costs may apply.

Application: for round tubes Material: polyethylene Standard-Colour: black, white, grey







	•	For other tube wall thickness	Head Ø	Height	Shaft length	Colour	PU*	MOQ**
			D	Н	L			
060000550002000	55		55,0	4,7	13,7	grey	1000	2000
060000550002001	55		55,0	4,7	13,7	grey	100	2000
060000550003000	55		55,0	4,7	13,7	white	1000	2000
060000550003001	55		55,0	4,7	13,7	white	100	2000
060000650001000	65	1,5 - 3,5	65,0	5,0	21,0	black	250	-
060000650002000	65	1,5 - 3,5	65,0	5,0	21,0	trafficgrey	250	-
060000700001000	70		70,0	5,3	21,0	black	250	1000
060000800001000	80	1,5-2	80,0	6,5	17,5	black	300	-
060000800002000	80	1,5-2	80,0	6,5	17,5	grey	300	600
060000800003000	80	1,5-2	80,0	6,5	17,5	white	300	600
060100510001000	51	2-3,5	51,1	4,6	15,8	black	1000	2000
060100510002000	51	2-3,5	51,1	4,6	15,8	grey	1000	1000
060100510003000	51	2-3,5	51,1	4,6	15,8	white	1000	1000
060100700001000	70	1-3,5	70,0	5,0	21,0	black	225	-
060100700002000	70	1-3,5	70,0	5,0	21,0	grey	225	-
060100700003000	70	1-3,5	70,0	5,0	21,0	white	225	-
060200480001000	48	1,5-2,5	48,0	5,1	18,0	black	1000	-
060200480001001	48	1,5-2,5	48,0	5,1	18,0	black	100	1000
060200480002000	48	1,5-2,5	48,0	5,1	18,0	grey	1000	2000
060200480002001	48	1,5-2,5	48,0	5,1	18,0	grey	100	2000
060200480003000	48	1,5-2,5	48,0	5,1	18,0	white	1000	2000
060200480003001	48	1,5-2,5	48,0	5,1	18,0	white	100	2000
060200550001000	55	1-3	55,0	5,0	14,5	black	500	-
060200550002000	55	1-3	55,0	5,0	14,5	grey	500	-
060200550003000	55	1-3	55,0	5,0	14,5	white	500	-
060200600001000	60	1,5-2,5	60,0	5,3	21,4	black	500	-
060200600002000	60	1,5-2,5	60,0	5,3	21,4	grey	500	-
060200600003000	60	1,5-2,5	60,0	5,3	21,4	white	500	1500
060200700001000	70	2-4,5	70,0	5,3	21,0	black	250	-
060200700002000	70	2-4,5	70,0	5,3	21,0	grey	250	1000
060200700003000	70	2-4,5	70,0	5,3	21,0	white	250	1000


Please note that the product illustrations are exemplary images that could deviate from the ordered/delivered products.


All of the dimensions are in mm should nothing to the contrary be stated.

**PU = Packaging Unit, SW = Spanner opening, n.w. = not detachable, o. K. = excl. The head, o. B. = excl. The collar, m. R. = with the radius, MOQ = Minimum Order Quantity.

** MOQ: Parts with MOQ, set-up costs may apply.

Application: for round tubes Material: polyethylene Standard-Colour: black, white, grey

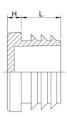







Order No.	Tube outside Ø	For other tube wall thickness	Head Ø	Height	Shaft length	Colour	PU*	MOQ**
			D	Н	L			
060200760001000	76	1,5-2,5	76,0	5,0	21,5	black	250	-
060200760002000	76	1,5-2,5	76,0	5,0	21,5	grey	250	1000
060200760003000	76	1,5-2,5	76,0	5,0	21,5	white	250	1000
060201020001000	102	2-4	102,0	5,0	20,0	black	250	-
060201020002000	102	2-4	102,0	5,0	20,0	grey	250	500
060201020003000	102	2-4	102,0	5,0	20,0	white	250	500
060201200001000	120	2-4	119,5	5,6	28,0	black	60	-
060201200002000	120	2-4	119,5	5,6	28,0	trafficgrey	60	-
060201200003000	120	2-4	119,5	5,6	28,0	white	60	-
060201300001000	130	2-6	130,0	6,0	33,5	black	40	-
060201300002000	130	2-6	130,0	6,0	33,5	grey	40	120
060201300003000	130	2-6	130,0	6,0	33,5	white	40	-
060201400001000	140	2-6,5	140,0	6,0	33,5	black	40	-
060201400002000	140	2-6,5	140,0	6,0	33,5	grey	40	-
060201400003000	140	2-6,5	140,0	6,0	33,5	white	40	-
060201500001000	150	2-7	150,7	6,0	33,5	black	30	-
060201500002000	150	2-7	150,7	6,0	33,5	grey	30	-
060201500003000	150	2-7	150,7	6,0	33,5	white	30	-
060300250001000	25	3,0	25,0	5,0	11,8	black	5000	-
060300250001001	25	3,0	25,0	5,0	11,8	black	500	5000
060300250002000	25	3,0	25,0	5,0	11,8	grey	5000	10000
060300250002001	25	3,0	25,0	5,0	11,8	grey	500	5000
060300250003000	25	3,0	25,0	5,0	11,8	white	5000	10000
060300250003001	25	3,0	25,0	5,0	11,8	white	500	5000
060300300001000	30	3,0	30,0	5,0	14,0	black	2500	-
060300300001001	30	3,0	30,0	5,0	14,0	black	500	2500
060300300002000	30	3,0	30,0	5,0	14,0	grey	2500	5000
060300300002001	30	3,0	30,0	5,0	14,0	grey	500	5000
060300300003000	30	3,0	30,0	5,0	14,0	white	2500	5000
060300300003001	30	3,0	30,0	5,0	14,0	white	500	5000
060300320001000	32	3,0	32,0	5,0	14,0	black	2000	-

Application: for round tubes Material: polyethylene Standard-Colour: black, white, grey







Order No.	Tube outside Ø	For other tube wall thickness	Head Ø	Height	Shaft length	Colour	PU*	MOQ**
			D	Н	L			
060300320001001	32	3,0	32,0	5,0	14,0	black	500	2000
060300320002000	32	3,0	32,0	5,0	14,0	grey	2000	2000
060300320002001	32	3,0	32,0	5,0	14,0	grey	500	2000
060300320003000	32	3,0	32,0	5,0	14,0	white	2000	2000
060300320003001	32	3,0	32,0	5,0	14,0	white	500	2000
060300400001000	40	3,0	40,0	5,0	11,7	black	2000	-
060300400001001	40	3,0	40,0	5,0	11,7	black	500	2000
060300400002000	40	3,0	40,0	5,0	11,7	grey	2000	2000
060300400002001	40	3,0	40,0	5,0	11,7	grey	500	2000
060300400003000	40	3,0	40,0	5,0	11,7	white	2000	2000
060300400003001	40	3,0	40,0	5,0	11,7	white	500	2000
060300420001000	42	3-4	42,0	4,7	12,0	black	1000	-
060300420002000	42	3-4	42,0	4,7	12,0	grey	1000	3000
060300460001000	46	1,5-3,5	45,9	4,7	11,7	black	1000	-
060300460002000	46	1,5-3,5	45,9	4,7	11,7	grey	1000	-
060300460003000	46	1,5-3,5	45,9	4,7	11,7	white	1000	-
060300480001000	48	3-4	48,0	5,1	17,8	black	1000	-
060300480001001	48	3-4	48,0	5,1	17,8	black	100	1000
060300480002000	48	3-4	48,0	5,1	17,8	grey	1000	2000
060300480003000	48	3-4	48,0	5,1	17,8	white	1000	2000
060300500001000	50	2,5-3,5	50,0	5,2	17,5	black	1000	-
060300500002000	50	2,5-3,5	50,0	5,2	17,5	grey	1000	2000
060300500003000	50	2,5-3,5	50,0	5,2	17,5	white	1000	2000
060300600001000	60	3-4	60,0	5,3	21,3	black	500	-
060300600002000	60	3-4	60,0	5,3	21,3	grey	500	1000
060300600003000	60	3-4	60,0	5,3	21,3	white	500	1000
060300750001000	75	3-5	75,0	6,0	21,0	black	200	-
060300750002000	75	3-5	75,0	6,0	21,0	grey	200	-
060300750003000	75	3-5	75,0	6,0	21,0	white	200	-
060300760002000	76	3-4	76,0	5,0	22,0	grey	250	750
060300760003000	76	3-4	76,0	5,0	22,0	white	250	750


Please note that the product illustrations are exemplary images that could deviate from the ordered/delivered products.

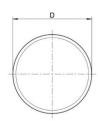
All of the dimensions are in mm should nothing to the contrary be stated.

**PU = Packaging Unit, SW = Spanner opening, n.w. = not detachable, o. K. = excl. The head, o. B. = excl. The collar, m. R. = with the radius, MOQ = Minimum Order Quantity.

** MOQ: Parts with MOQ, set-up costs may apply.

Application: for round tubes Material: polyethylene Standard-Colour: black, white, grey







Order No.	Tube outside Ø	For other tube wall thickness	Head Ø	Height	Shaft length	Colour	PU*	MOQ**
			D	H	L			
060300800001000	80	3,0 - 5,5	80,0	6,0	21,0	black	175	-
060300800002000	80	3,0 - 5,5	80,0	6,0	21,0	trafficgrey	175	-
060300800003000	80	3,0 - 5,5	80,0	6,0	21,0	white	175	-
060300900001000	90	2,5-4	90,0	5,0	20,0	black	250	-
060300900002000	90	2,5-4	90,0	5,0	20,0	grey	250	500
060300900003000	90	2,5-4	90,0	5,0	20,0	white	250	500
060500850001000	85	3,5-6	85,0	6,0	21,0	black	150	-
060500850002000	85	3,5-6	85,0	6,0	21,0	grey	150	-
060500850003000	85	3,5-6	85,0	6,0	21,0	white	150	-

GLF



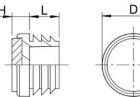
Glides with felt slide base

Application: for round tubes

Additional Info: Attention! Please consider that not all

glides have the same clamping ribs form

Material: polypropylene









Order No.	Head Ø	Wall thickness	Height	Shaft Ø	Shaft length	Ribs Ø	Felt	Colour	PU*	MOQ**
	D	E	H	d	L	d1	d2xh			
601100190001000	19,0	1,5-2	6,0	12,3	16,0	16,5	14 x 2	black	500	500
601100200001000	20,0	1,5-2,5	6,0	13,5	16,0	17,5	Ø15x2	black	3500	3500
601100220001000	25,0	1,5-2,5	6,0	15,5	16,0	19,4	Ø20x2	black	2500	2500
601100250001000	25,0	1,5-2,5	6,0	18,5	16,0	22,4	Ø20x2	black	2250	2250
601100280001000	28,0	1,5-2,5	5,0	21,5	14,0	27,0	Ø20x3	black	1500	1500
601100300001000	32,0	1,5-2,5	6,0	23,5	16,0	27,7	Ø27x2	black	1500	1500
601100320001000	32,0	1,5-2,5	6,0	25,5	16,0	29,4	Ø27x2	black	1250	1250



Glides with conical base

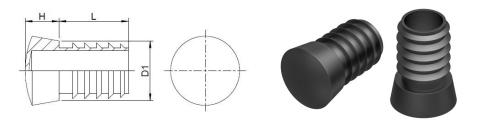
Application: for round tubes

Additional Info: Attention! Please consider that not all

glides have the same clamping ribs form

Material: polyethylene

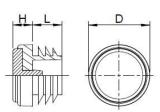




Order No.	Tube outside Ø	Rib Ø	Shaft Ø	Shaft length	Head height	Colour	PU*	MOQ**
		d1	d	L	H			
602100180001000	18 x 1-2	17,0	13,0	25,0	12,0	black	500	2500
602100200001000	20 x 1-2	19,0	15,0	25,0	13,0	black	500	-
602100220001000	22 x 1,5-2,5	20,8	15,0	30,0	14,0	black	1000	-
602100250001000	25 x 1,5-2,5	23,0	18,0	30,0	15,0	black	500	1000
602100280001000	28 x 1,5-2,5	26,0	21,0	30,0	16,0	black	500	1500
602100300001000	30 x 1,5-2,5	28,0	23,0	35,0	17,0	black	500	-

Glides with PA6 slide face

GLP 1



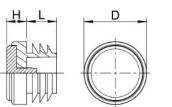


Order No.	Tube outside Ø	Head Ø	Height	Shaft Ø	Shaft length	Rib Ø	Colour	PU*	MOQ**
		D	н	d	L	d1			
060216130001/PA	16 x 1,5-2	16	8	10,1	9,7	14,6	black	1000	-
060218150001/PA	18 x 1,5-2	18	8	13,3	12,0	16,8	black	1000	-
060219150001/PA	19 x 1,5-2	19	8	14,2	11,0	17,8	black	5000	5000
060220170001/PA	20 x 1,5-2	20	8	15,1	12,0	19,0	black	5000	-
060222190001/PA	22 x 1,5-2	22	8	15,8	11,8	20,6	black	1000	-
060225220001/PA	25 x 1,5-2	25	8	18,8	11,8	24,0	black	500	-

Glides with POM/PTFE slide face

Application: for round tubes Material: polyethylene Standard-Colour: black

GLP 2







Order No.	Tube outside Ø	Head Ø	Height	Shaft Ø	Shaft length	Rib Ø	Colour	PU*	MOQ**
		D	н	d	L	d1			
060216130001/PT	16 x 1,5-2	16	8	10,1	9,7	14,6	black	1000	-
060218150001/PT	18 x 1,5-2	18	8	13,3	12,0	16,8	black	1000	-
060219150001/PT	19 x 1,5-2	19	8	14,2	11,0	17,8	black	5000	5000
060220170001/PT	20 x 1,5-2	20	8	15,1	12,0	19,0	black	5000	-
060222190001/PT	22 x 1,5-2	22	8	15,8	11,8	20,6	black	1000	-
060225220001/PT	25 x 1,5-2	25	8	18,8	11,8	24,0	black	500	-

GLR

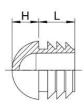
Inserts with ball-head

Application: for round tubes

Additional Info: Attention! Please consider that not all

glides have the same clamping ribs form

polyethylene Material: Standard-Colour: black









Order No.	Article	Head Ø	Height	Shaft length	Colour	PU*	MOQ**
		D	H	L			
058500160002000	GLR 16	16,0	7,3	12,0	grey	10000	10000
058500160001000	GLR 16	16,0	7,3	12,0	black	10000	-
058500160001001	GLR 16	16,0	7,3	12,0	black	1000	-
058500160003000	GLR 16	16,0	7,3	12,0	white	10000	10000
058500180001000	GLR 18	18,0	8,8	11,5	black	5000	10000
058500180001001	GLR 18	18,0	8,8	11,5	black	1000	10000
058500180002000	GLR 18	18,0	8,8	11,5	grey	5000	10000
058500180003000	GLR 18	18,0	8,8	11,5	white	5000	10000
058500200001000	GLR 20	20,0	10,0	15,5	black	4000	-
058500200001001	GLR 20	20,0	10,0	15,5	black	1000	4000
058500200002000	GLR 20	20,0	10,0	15,5	grey	4000	8000
058500200003000	GLR 20	20,0	10,0	15,5	white	1000	7000
058500220001000	GLR 22	22,0	11,0	15,5	black	2000	-
058500220001001	GLR 22	22,0	11,0	15,5	black	500	2000
058500220002000	GLR 22	22,0	11,0	15,5	grey	1000	6000
058500220003000	GLR 22	22,0	11,0	15,5	white	1000	6000
058500250001000	GLR 25	25,0	11,5	15,5	black	3000	-
058500250001001	GLR 25	25,0	11,5	15,5	black	500	-
058500250002000	GLR 25	25,0	11,5	15,5	grey	3000	6000
058500280001000	GLR 28	28,0	14,0	14,5	black	2500	-
058500280001001	GLR 28	28,0	14,0	14,5	black	500	2500
058500280003000	GLR 28	28,0	14,0	14,5	white	2500	2500
058500300001000	GLR 30	30,0	14,2	17,5	black	1250	-
058500300002000	GLR 30	30,0	14,2	17,5	trafficgrey	1250	1250
058500320001000	GLR 32	32,0	16,0	20,0	black	1000	-
058500320002000	GLR 32	32,0	16,0	20,0	grey	1000	1000
058500320003000	GLR 32	32,0	16,0	20,0	white	1000	1000
058500350001000	GLR 35	35,0	17,3	19,5	black	800	-
058500350003000	GLR 35	35,0	17,3	19,5	white	800	800
058500400001000	GLR 40	39,5	21,3	12,0	black	1500	-
058500400001001	GLR 40	39,5	21,3	12,0	black	250	1500

Please note that the product illustrations are exemplary images that could deviate from the ordered/delivered products.

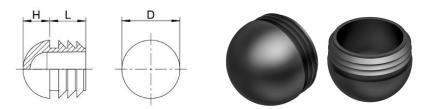
All of the dimensions are in mm should nothing to the contrary be stated.

**PU = Packaging Unit, SW = Spanner opening, n.w. = not detachable, o. K. = excl. The head, o. B. = excl. The collar, m. R. = with the radius, MOQ = Minimum Order Quantity.

** MOQ: Parts with MOQ, set-up costs may apply.

Inserts with ball-head

GLR



Order No.	Article	Head Ø	Height	Shaft length	Colour	PU*	MOQ**
		D	H	L			
058500400003000	GLR 40	39,5	21,3	12,0	white	1500	3000
058500500001000	GLR 50	49,8	25,5	29,5	black	250	-
058500500002000	GLR 50	49,8	25,5	29,5	grey	250	250
058500600001000	GLR 60	60,0	30,0	39,4	black	200	800



Low-noise glides **LGG**

Application: for round tubes

Additional Info: Attention! Please consider that not all

glides have the same clamping ribs form

Material: LD-PE / EVA / POM / PTFE



Order No.	Tube outside Ø	Head Ø	Height	Shaft length	Colour	PU*	MOQ**
		D	H	L			
060316130001/PT	16 x 1,5-2	16	8,0	9,7	black	500	-
060318150001/PT	18 x 1,5-2	18	8,0	12,0	black	500	-
060319150001/PT	19 x 1,5-2	19	8,0	11,0	black	500	3000
060320170001/PT	20 x 1,5-2	20	8,0	12,0	black	500	2000
060322190001/PT	22 x 1,5-2	22	8,0	11,8	black	500	-
060325220001/PT	25 x 1,5-2	25	8,0	11,8	black	500	3000

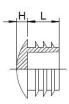
Application: for round tubes

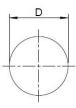
Additional Info: Attention! Please consider that not all

glides have the same clamping ribs form

polyethylene Material:



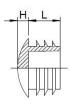


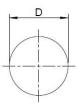




Order No.	Tube outside Ø	Reinforced base	Head Ø	Height	Shaft Ø	Shaft length	Rib Ø	Colour	PU*	MOQ**
			D	Н	d	L	d1			
059000100001000	10	-	10,0	3,5	6,5	6,0	8,9	black	10000	-
059000100001001	10	-	10,0	3,5	6,5	6,0	8,9	black	1000	10000
059000100002000	10	-	10,0	3,5	6,5	6,0	8,9	grey	10000	10000
059000100002001	10	-	10,0	3,5	6,5	6,0	8,9	grey	1000	10000
059000100003000	10	-	10,0	3,5	6,5	6,0	8,9	white	10000	10000
059000100003001	10	-	10,0	3,5	6,5	6,0	8,9	white	1000	10000
059000120001000	12	-	12,1	4,0	8,0	10,0	11,2	black	10000	-
059000120001001	12	-	12,1	4,0	8,0	10,0	11,2	black	1000	10000
059000120002000	12	-	12,1	4,0	8,0	10,0	11,2	grey	10000	10000
059000120002001	12	-	12,1	4,0	8,0	10,0	11,2	grey	1000	10000
059000120003000	12	-	12,1	4,0	8,0	10,0	11,2	white	10000	10000
059000120003001	12	-	12,1	4,0	8,0	10,0	11,2	white	1000	10000
059000130001000	13	-	12,9	4,0	8,0	10,0	11,2	black	5000	-
059000130001001	13	-	12,9	4,0	8,0	10,0	11,2	black	1000	5000
059000130002000	13	-	12,9	4,0	8,0	10,0	11,2	grey	5000	5000
059000130003000	13	-	12,9	4,0	8,0	10,0	11,2	white	5000	5000
059000140001000	14	-	14,0	3,5	8,0	9,5	13,5	black	5000	-
059000140001001	14	-	14,0	3,5	8,0	9,5	13,5	black	1000	5000
059000140003000	14	-	14,0	3,5	8,0	9,5	13,5	white	5000	5000
059000150001000	15	-	15,0	4,4	8,0	9,0	13,5	black	5000	-
059000150001001	15	-	15,0	4,4	8,0	9,0	13,5	black	1000	5000
059000150002000	15	-	15,0	4,4	8,0	9,0	13,5	grey	5000	5000
059000150002001	15	-	15,0	4,4	8,0	9,0	13,5	grey	1000	5000
059000150003000	15	-	15,0	4,4	8,0	9,0	13,5	white	5000	5000
059000160001000	16	-	15,9	4,2	10,0	9,0	14,8	black	10000	-
059000160001001	16	-	15,9	4,2	10,0	9,0	14,8	black	1000	-
059000160002000	16	-	15,9	4,2	10,0	9,0	14,8	grey	10000	10000
059000160003000	16	-	15,9	4,2	10,0	9,0	14,8	white	10000	10000
059000180001000	18	-	18,1	4,3	13,3	12,0	16,8	black	10000	-
059000180001001	18	-	18,1	4,3	13,3	12,0	16,8	black	1000	10000
059000180002000	18	-	18,1	4,3	13,3	12,0	16,8	grey	10000	10000









Order No.	Tube outside Ø	Reinforced base	Head Ø	Height	Shaft Ø	Shaft length	Rib Ø	Colour	PU*	MOQ**
			D	Н	d	L	d1			
059000180003000	18	_	18,1	4,3	13,3	12,0	16,8	white	10000	10000
059000180003001	18	-	18,1	4,3	13,3	12,0	16,8	white	1000	10000
059000190001000	19	-	19,0	4,3	14,5	11,2	17,7	black	10000	10000
059000190001001	19	-	19,0	4,3	14,5	11,2	17,7	black	1000	10000
059000190002000	19	-	19,0	4,3	14,5	11,2	17,7	grey	10000	10000
059000190003000	19	-	19,0	4,3	14,5	11,2	17,7	white	10000	10000
059000190003001	19	-	19,0	4,3	14,5	11,2	17,7	white	1000	10000
059000200001000	20	-	20,0	5,0	15,5	11,8	19,0	black	5000	-
059000200002000	20	_	20,0	5,0	15,5	11,8	19,0	grey	5000	10000
059000200003000	20	-	20,0	5,0	15,5	11,8	19,0	white	5000	10000
059000220001000	22	-	22,0	4,0	16,3	11,8	20,7	black	5000	-
059000220001001	22	-	22,0	4,0	16,3	11,8	20,7	black	1000	5000
059000220002000	22	-	22,0	4,0	16,3	11,8	20,7	grey	5000	10000
059000220002001	22	-	22,0	4,0	16,3	11,8	20,7	grey	1000	10000
059000220003000	22	-	22,0	4,0	16,3	11,8	20,7	white	5000	10000
059000250001000	25	-	25,0	5,0	18,8	12,0	24,0	black	5000	-
059000250001001	25	-	25,0	5,0	18,8	12,0	24,0	black	500	-
059000250002000	25	-	25,0	5,0	18,8	12,0	24,0	grey	5000	10000
059000250002001	25	-	25,0	5,0	18,8	12,0	24,0	grey	500	10000
059000250003000	25	-	25,0	5,0	18,8	12,0	24,0	white	5000	10000
059000250003001	25	-	25,0	5,0	18,8	12,0	24,0	white	500	10000
059000270001000	27	-	27,0	5,0	21,4	13,8	26,2	black	2500	-
059000270001001	27	-	27,0	5,0	21,4	13,8	26,2	black	500	2500
059000270002000	27	-	27,0	5,0	21,4	13,8	26,2	grey	2500	2500
059000270003000	27	-	27,0	5,0	21,4	13,8	26,2	white	2500	2500
059000280001000	28	-	28,0	5,0	21,5	14,0	27,0	black	5000	-
059000280001001	28	-	28,0	5,0	21,5	14,0	27,0	black	500	5000
059000280002000	28	-	28,0	5,0	21,5	14,0	27,0	grey	5000	5000
059000280003000	28	-	28,0	5,0	21,5	14,0	27,0	white	5000	5000
059000300001000	30	-	30,1	5,0	23,3	14,0	28,8	black	3000	-
059000300001001	30	-	30,1	5,0	23,3	14,0	28,8	black	500	3000

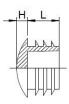
Please note that the product illustrations are exemplary images that could deviate from the ordered/delivered products.

All of the dimensions are in mm should nothing to the contrary be stated.

**PU = Packaging Unit, SW = Spanner opening, n.w. = not detachable, o. K. = excl. The head, o. B. = excl. The collar, m. R. = with the radius, MOQ = Minimum Order Quantity.

** MOQ: Parts with MOQ, set-up costs may apply.









Order No.	Tube outside Ø	Reinforced base	Head Ø	Height	Shaft Ø	Shaft length	Rib Ø	Colour	PU*	MOQ**
			D	Н	d	L	d1			
059000300002000	30	-	30,1	5,0	23,3	14,0	28,8	grey	3000	-
059000300002001	30	_	30,1	5,0	23,3	14,0	28,8	grey	500	3000
059000300003000	30	-	30,1	5,0	23,3	14,0	28,8	white	3000	6000
059000320001000	32	_	32,1	5,0	26,3	14,6	30,2	black	2000	-
059000320001001	32	-	32,1	5,0	26,3	14,6	30,2	black	500	2000
059000320002000	32	-	32,1	5,0	26,3	14,6	30,2	grey	2000	4000
059000320003000	32	-	32,1	5,0	26,3	14,6	30,2	white	2000	4000
059000340001000	34	-	34,0	6,5	27,0	14,5	31,4	black	2500	-
059000340001001	34	-	34,0	6,5	27,0	14,5	31,4	black	500	2500
059000340002000	34	-	34,0	6,5	27,0	14,5	31,4	grey	2500	2500
059000340002001	34	-	34,0	6,5	27,0	14,5	31,4	grey	500	2500
059000350001000	35	-	35,0	6,0	29,5	14,0	34,4	black	2500	-
059000350001001	35	-	35,0	6,0	29,5	14,0	34,4	black	500	-
059000350002000	35	_	35,0	6,0	29,5	14,0	34,4	grey	2500	2500
059000350003000	35	-	35,0	6,0	29,5	14,0	34,4	white	2500	2500
059000380001000	38	-	37,9	5,5	31,4	11,5	36,1	black	1000	-
059000380002000	38	-	37,9	5,5	31,4	11,5	36,1	grey	1000	2000
059000380003000	38	-	37,9	5,5	31,4	11,5	36,1	white	1000	2000
059000400001000	40	-	40,0	6,0	33,6	12,0	38,3	black	1000	-
059000400002000	40	-	40,0	6,0	33,6	12,0	38,3	grey	1000	3000
059000400003000	40	-	40,0	6,0	33,6	12,0	38,3	white	1000	2000
059000420001000	42	-	42,0	6,0	35,5	12,0	40,0	black	1000	2000
059000420002000	42	-	42,0	6,0	35,5	12,0	40,0	grey	1000	2000
059000420003000	42	-	42,0	6,0	35,5	12,0	40,0	white	1000	3000
059000450001000	45	-	44,8	5,0	38,0	15,0	43,7	black	1000	-
059000450002000	45	-	44,8	5,0	38,0	15,0	43,7	grey	1000	1000
059000500001000	50 x 1,5-2,5	_	50,0	6,0	41,1	16,0	47,9	black	1000	2000
059000500003000	50 x 1,5-2,5	_	50,0	6,0	41,1	16,0	47,9	white	1000	2000
059000600001000	60 x 1,5-2,5	-	60,0	6,0	54,0	21,4	58,6	black	300	1200
059000600002000								grey	300	1200
059000600003000	60x1,5-2,5		60,0	6,0	54,0	21,4	58,6	white	300	1200

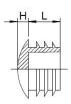
Please note that the product illustrations are exemplary images that could deviate from the ordered/delivered products.

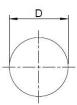
All of the dimensions are in mm should nothing to the contrary be stated.

**PU = Packaging Unit, SW = Spanner opening, n.w. = not detachable, o. K. = excl. The head, o. B. = excl. The collar, m. R. = with the radius, MOQ = Minimum Order Quantity.

** MOQ: Parts with MOQ, set-up costs may apply.









Order No.	Tube outside Ø	Reinforced base	Head Ø	Height	Shaft Ø	Shaft length	Rib Ø	Colour	PU*	MOQ**
			D	Н	d	L	d1			
059000800001000	80x1,5-3,0		80,0	5,5	68,0	22,0	78,0	black	300	600
059000800002000	80x1,5-3,0		80,0	5,5	68,0	22,0	78,0	grey	300	600
059000800003000	80x1,5-3,0		80,0	5,5	68,0	22,0	78,0	white	300	600
059300250001000	25	х 3	25,0	5,0	16,5	11,8	21,0	black	5000	10000
059300250001001	25	х 3	25,0	5,0	16,5	11,8	21,0	black	500	5000
059300250002000	25	х 3	25,0	5,0	16,5	11,8	21,0	grey	5000	10000
059300250003000	25	х 3	25,0	5,0	16,5	11,8	21,0	white	5000	10000
059600250001000	25	v.B.	24,9	8,0	19,2	11,5	23,3	black	3000	3000
059600250002000	25	v.B.	24,9	8,0	19,2	11,5	23,3	grey	3000	3000
059600250003000	25	v.B.	24,9	8,0	19,2	11,5	23,3	white	3000	3000
059600330001000	33	v.B	32,9	10,0	26,0	14,0	30,0	black	2500	2500
059600330002000	33	v.B.	32,9	10,0	26,0	14,0	30,0	grey	2500	2500
059600330003000	33	v.B.	32,9	10,0	26,0	14,0	30,0	white	2500	2500

Please note that the product illustrations are exemplary images that could deviate from the ordered/delivered products.

All of the dimensions are in mm should nothing to the contrary be stated.

**PU = Packaging Unit, SW = Spanner opening, n.w. = not detachable, o. K. = excl. The head, o. B. = excl. The collar, m. R. = with the radius, MOQ = Minimum Order Quantity.

** MOQ: Parts with MOQ, set-up costs may apply.

GFS



Angled glides with stack protection and felt slide

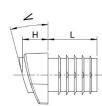
base

Application: for round tubes

Additional Info: with angled bottom. Attention! Please consider that not all glides have the

same clamping ribs form

Material: polyethylene









Order No.	Tube outside Ø	Height	Shaft Ø	Shaft length	Rib Ø	Angle A degrees	Stacking height protection	Colour	PU*	MOQ**
	D	Н	d	L	d1	W	Α			
066818220001000	18 x 1,5-2	11,4	12	21	15,6	12°-18°	3	black	500	-
066818280001000	18 x 1,5-2	13,7	12	21	15,6	18°-22°	3	black	100	2000
066820220001000	20 x 1,5-2	12,1	14	23	17,6	12°-18°	3	black	500	-
066820280001000	20 x 1,5-2	14,5	14	23	17,6	18°-22°	3	black	100	-
066822220001000	22 x 1,5-2	12,9	16	25	19,6	12°-18°	3	black	250	-
066822280001000	22 x 1,5-2	15,3	16	25	19,6	18°-22°	3	black	100	-
066825220001000	25 x 1,5-2	13,8	19	28	22,6	12°-18°	3	black	100	2000
066825280001000	25 x 1,5-2	16,3	19	28	22,6	18°-22°	3	black	100	2000

GR

Angled glides for round tubes

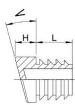
Application: for round tubes

Additional Info: with angled bottom. Attention! Please

consider that not all glides have the

same clamping ribs form

Material: polyethylene









Order No.	Tube size	For other tube wall thickness	Head	Height	Angle	Shaft	Ribs	Shaft	Colour	PU*	MOQ**
			D	Н	W	d	d1	L			
065118120001000	18	1,5	18,0	7,2	12°	14,1	15,5	20,0	black	4000	-
065118150001000	18	1,5	18,0	9,0	15°	14,1	15,5	20,0	black	4000	-
065118210001000	18	1,5	18,0	11,0	21°	14,1	15,5	20,0	black	4000	-
065120090001000	20	1,5-2	20,0	7,0	9°	13,4	17,6	20,0	black	3000	-
065220090001000	20	2-2,5	20,0	7,0	9°	13,3	16,5	20,0	black	3000	-
065120120001000	20	1,5-2	20,0	9,0	12°	13,5	17,8	20,0	black	3000	-
065220120001000	20	2-2,5	20,0	9,0	12°	13,3	16,5	20,0	black	3000	-
065120150001000	20	1,5-2	20,0	10,0	15°	13,4	17,6	20,0	black	3000	-
065220150001000	20	2-2,5	20,0	10,0	15°	13,0	16,5	20,0	black	3000	-
065120180001000	20	1,5-2	20,0	11,0	18°	13,4	17,6	20,0	black	3000	-
065220180001000	20	2-2,5	20,0	11,0	18°	13,0	16,5	20,0	black	3000	-
065122090001000	22	1,5-2	22,0	7,8	9°	15,5	19,6	20,0	black	2500	-
065122120001000	22	1,5-2	22,0	8,0	12°	15,0	19,6	20,0	black	2500	-
065122150001000	22	1,5-2	22,0	10,0	15°	15,3	19,7	20,0	black	2500	-
065122180001000	22	1,5-2	22,0	10,0	18°	15,0	19,5	20,0	black	2500	-
065122220001000	22	1,5-2	22,0	11,5	22°	17,0	20,0	20,0	black	2500	-
065125090001000	25	1,5-2	25,0	8,5	9°	18,0	22,5	20,0	black	1750	-
065125120001000	25	1,5-2	25,0	9,5	12°	18,0	22,5	20,0	black	1750	-
065125150001000	25	1,5-2	25,0	12,0	15°	18,2	22,5	20,0	black	1750	-
065125180001000	25	1,5-2	25,0	12,0	18°	18,2	22,5	20,0	black	1750	-

GRF



Angled glides with felt slide base

Application: for round tubes

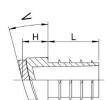
Additional Info: with angled bottom. Attention! Please

consider that not all glides have the

same clamping ribs form

Material: polyethylene

black Standard-Colour:









Order No.	Tube outside Ø	Head Ø	Height	Shaft Ø	Shaft length	Rib Ø	Angle	Colour	PU*	MOQ**
		D	н	d	L	d1	W			
066818080001000	18 x 1,5-2	18	10,7	8,6	21	15,6	8°-12°	black	500	2000
066818120001000	18 x 1,5-2	18	11,4	12	21	15,6	12°-18°	black	500	-
066818180001000	18 x 1,5-2	18	13,7	12	21	15,6	18°-22°	black	500	-
066820120001000	20 x 1,5-2	20	12,1	14	23	17,6	12°-18°	black	500	-
066820180001000	20 x 1,5-2	20	14,5	14	23	17,6	18°-22°	black	500	-
066822120001000	22 x 1,5-2	22	12,9	16	25	19,6	12°-18°	black	1000	-
066822180001000	22 x 1,5-2	22	15,3	16	25	19,6	18°-22°	black	500	-
066825120001000	25 x 1,5-2	25	13,8	19	28	22,6	12°-18°	black	500	2500
066825180001000	25x1,5-2	25	16,3	19	28	22,6	18°-22°	black	1000	2000



Angled glides

Application: for round tubes

Additional Info: with angled bottom. Attention! Please

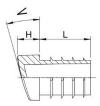
consider that not all glides have the

same clamping ribs form

Material: polyethylene

black Standard-Colour:







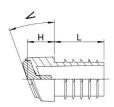


Order No.	Tube outside Ø	Head Ø	Height	Shaft Ø	Shaft length	Rib Ø	Angle	Colour	PU*	MOQ**
		D	н	d	L	d1	W			
065818080001000	18 x 1,5-2	18	10,7	8,6	21	15,6	8°-12°	black	500	3500
065818120001000	Ø 18x1,5-2	18	11,4	12	21	15,6	12°-18°	black	5000	-
065818180001000	Ø 18x1,5-2	18	13,7	12	21	15,6	18°-22°	black	5000	-
065820120001000	Ø 20x1,5-2	20	12,1	14	23	17,6	12°-18°	black	3000	-
065820180001000	20 x 1,5-2	20	14,5	14	23	17,6	18°-22°	black	1000	-
065822120001000	22 x 1,5-2	22	12,9	16	25	19,6	12°-18°	black	1000	-
065822180001000	22 x 1,5-2	22	15,3	16	25	19,6	18°-22°	black	1000	4000
065825120001000	25 x 1,5-2	25	13,8	19	28	22,6	12°-18°	black	1000	-
065825180001000	25 x 1,5-2	25	16,3	19	28	22,6	18°-22°	black	1000	4000

Angled glides with PA6 slide face

Application: for round tubes Additional Info: with angled bottom Material: polyethylene Standard-Colour: black

GRP 1







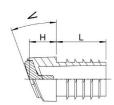


Order No.	Tube outside Ø	Head Ø	Height	Shaft Ø	Shaft length	Rib Ø	Angle	Colour	PU*	MOQ**
		D	Н	d	L	d1	W			
065818120001/PA	18 x 1,5-2	18	13,1	12	21	15,6	12°-18°	black	500	5000
065818180001/PA	18 x 1,5-2	18	15,4	12	21	15,6	18°-22°	black	500	5000
065820120001/PA	20 x 1,5-2	20	13,8	14	23	17,6	12°-18°	black	500	6000
065820180001/PA	20 x 1,5-2	20	16,2	14	23	17,6	18°-22°	black	500	6000
065822120001/PA	22 x 1,5-2	22	14,6	16	25	19,6	12°-18°	black	500	5000
065822180001/PA	22 x 1,5-2	22	17,0	16	25	19,6	18°-22°	black	500	4500
065825120001/PA	25 x 1,5-2	25	15,5	19	28	22,6	12°-18°	black	500	5000
065825180001/PA	25 x 1,5-2	25	18,0	19	28	22,6	18°-22°	black	500	5000

Angled glides with POM/PTFE slide face

GRP 2

Application: for round tubes Additional Info: with angled bottom Material: polyethylene Standard-Colour: black









Order No.	Tube outside Ø	Head Ø	Height	Shaft Ø	Shaft length	Rib Ø	Angle	Colour	PU*	MOQ**
		D	Н	d	L	d1	W			
065818120001/PT	18 x 1,5-2	18	13,1	12	21	15,6	12°-18°	black	500	-
065818180001/PT	18 x 1,5-2	18	15,4	12	21	15,6	18°-22°	black	500	-
065820120001/PT	20 x 1,5-2	20	13,8	14	23	17,6	12°-18°	black	500	-
065820180001/PT	20 x 1,5-2	20	16,2	14	23	17,6	18°-22°	black	500	-
065822120001/PT	22 x 1,5-2	22	14,6	16	25	19,6	12°-18°	black	500	-
065822180001/PT	22 x 1,5-2	22	17,0	16	25	19,6	18°-22°	black	500	2500
065825120001/PT	25 x 1,5-2	25	15,5	19	28	22,6	12°-18°	black	500	3000
065825180001/PT	25 x 1,5-2	25	18,0	19	28	22,6	18°-22°	black	500	5000

Please note that the product illustrations are exemplary images that could deviate from the ordered/delivered products.

All of the dimensions are in mm should nothing to the contrary be stated.

**PU = Packaging Unit, SW = Spanner opening, n.w. = not detachable, o. K. = excl. The head, o. B. = excl. The collar, m. R. = with the radius, MOQ = Minimum Order Quantity.

** MOQ: Parts with MOQ, set-up costs may apply.

GRS

Angled glides with stack protection

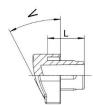
Application: for round tubes

Additional Info: with angled bottom. Attention! Please

consider that not all glides have the

same clamping ribs form

Material: polyethylene









Order No.	Tube outside Ø	Wall thickness	Shaft length	Overlap	Setup angle	Stack spacing	Colour	PU*	MOQ**
	D	E	S	U	AW	Α			
065620300001000	20	1,5	20,0	7,0	0-30°	2-3	black	2000	2000
065720300001000	20	2,0	20,0	7,0	0-30°	2-3	black	2000	-
065622300001000	22	1,5	20,0	7,0	0-30°	2-3	black	1750	-
065722300001000	22	2,0	20,0	7,0	0-30°	2-3	black	1750	-
065625300001000	25	1,5	20,0	7,0	0-30°	2-3	black	1250	-
065725300001000	25	2,0	20,0	7,0	0-30°	2-3	black	1250	-



Angled glides with stack protection

Application: for round tubes

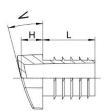
Additional Info: with angled bottom. Attention! Please

consider that not all glides have the

same clamping ribs form

Material: polyethylene











Order No.	Tube outside Ø	Height	Shaft Ø	Shaft lengt	Rib Ø	Angle	Stacking height protection	Colour	PU*	MOQ**
	D	Н	d	L	d1	W	A			
065818220001000	18 x 1,5-2	11,4	12	21	15,6	12°-18°	3	black	5000	5000
065818280001000	18 x 1,5-2	13,7	12	21	15,6	18°-22°	3	black	5000	5000
065820220001000	20 x 1,5-2	12,1	14	23	17,6	12°-18°	3	black	3000	6000
065820280001000	20 x 1,5-2	14,5	14	23	17,6	18°-22°	3	black	2500	5000
065822220001000	22 x 1,5-2	12,9	16	25	19,6	12°-18°	3	black	1000	4000
065822280001000	22 x 1,5-2	15,3	16	25	19,6	18°-22°	3	black	1000	3000
065825220001000	25 x 1,5-2	13,8	19	28	22,6	12°-18°	3	black	1000	4000
065825280001000	25 x 1,5-2	16,3	19	28	22,6	18°-22°	3	black	1000	4000

LGS



Low-noise glides

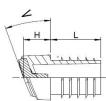
Application: for round tubes

Additional Info: with angled bottom. Attention! Please

consider that not all glides have the

same clamping ribs form

Material: LD-PE / EVA / POM / PTFE









Order No.	Tube outside Ø	Head Ø	Height	Shaft length	Angle	Colour	PU*	MOQ**
		D	Н	L	W			
065918120001/PT	18 x 1,5-2	18	13,1	21,0	12°-18°	black	1000	-
065918180001/PT	18 x 1,5-2	18	15,4	21,0	18°-22°	black	1000	-
065920120001/PT	20 x 1,5-2	20	13,8	23,0	12°-18°	black	500	4000
065920180001/PT	20 x 1,5-2	20	16,2	23,0	18°-22°	black	500	2500
065922120001/PT	22 x 1,5-2	22	14,6	25,0	12°-18°	black	500	2500
065922180001/PT	22 x 1,5-2	22	17,0	25,0	18°-22°	black	500	2500
065925120001/PT	25 x 1,5-2	25	15,5	28,0	12°-18°	black	500	2500
065925180001/PT	25 x 1,5-2	25	18,0	28,0	18°-22°	black	500	2500

GDF

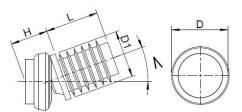
Tilt glides with felt slide base

Application: for round tubes

Additional Info: Attention! Please consider that not all

glides have the same clamping ribs form

Material: PE/ PVC / PA / steel/felt







Order No.	Base Ø	Tube outside Ø	Height	Shaft length	Colour	PU*	MOQ**
	D1	D	H	L			
D86-10L-230001/FI	23	10	13,0	17,0	black	100	100
D86-12L-230001/FI	23	12	13,0	24,0	black	100	-
D86-14L-230001/FI	23	14	13,0	24,0	black	100	-
D86-14L-270001/FI	27	14	13,0	24,0	black	100	100
D86-16L-230001/FI	23	16	13,0	24,0	black	100	100
D86-16L-270001/FI	27	16	13,0	24,0	black	100	100
D86-18L-230001/FI	23	18	13,0	24,0	black	100	100
D86-18L-270001/FI	27	18	13,0	24,0	black	100	100

GDK

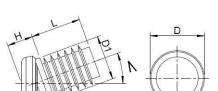
Tilt glides with plastic slide base

Application: for round tubes

Additional Info: Attention! Please consider that not all

glides have the same clamping ribs form

Material: PE / PVC / PA





Order No.	Base Ø	Tube outside Ø	Height	Shaft length	Colour	PU*	MOQ**
	D1	D	Н	L			
D86-10L-230001/KU	23	10	13,0	17,0	black	100	100
D86-12L-230001/KU	23	12	13,0	26,0	black	100	1000
D86-14L-230001/KU	23	14	13,0	24,0	black	100	100
D86-14L-270001/KU	27	14	13,0	24,0	black	100	-
D86-16L-230001/KU	23	16	13,0	24,0	black	100	100
D86-16L-270001/KU	27	16	13,0	24,0	black	100	100
D86-18L-230001/KU	23	18	13,0	24,0	black	100	-
D86-18L-270001/KU	27	18	13,0	24,0	black	100	100

GDM



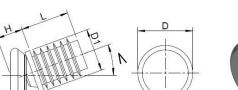
Tilt glides with metal slide base

Application: for round tubes

Additional Info: Attention! Please consider that not all

glides have the same clamping ribs form

Material: PE / PVC / PA / steel





Order No.	Base Ø	Tube outside Ø	Height	Shaft length	Colour	PU*	MOQ**
	D1	D	H	L			
D86-10L-230001/ME	23	10	12,5	17,0	black	100	100
D86-12L-230001/ME	23	12	13,0	26,0	black	100	100
D86-14L-230001/ME	23	14	13,0	24,0	black	100	100
D86-14L-270001/ME	27	14	13,0	24,0	black	100	100
D86-16L-230001/ME	23	16	13,0	24,0	black	100	100
D86-16L-270001/ME	27	16	13,0	24,0	black	100	100
D86-18L-230001/ME	23	18	12,5	24,0	black	100	100
D86-18L-270001/ME	27	18	12,5	24,0	black	100	100

GFN

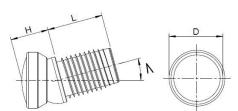
Tilt glides with felt slide base

Application: for round tubes

Additional Info: Attention! Please consider that not all

glides have the same clamping ribs form

Material: PA6 / felt Standard-Colour: black





Order No.	Base Ø	Tube outside Ø	Height	Shaft length	Angle	Colour	PU*	MOQ**
		D	H	L	W			
064250190001/FI	25	19 x 1,5-2	18,0	24,5	max. 19°	black	1250	1250
064250200001/FI	25	20x1,5-2	18,0	24,5	max. 19°	black	1250	1250
064250220001/FI	25	22 x 1,5-2	18,0	24,5	max. 19°	black	1000	1000
064250250001/FI	25	25 x 1,5-2	18,0	24,5	max. 19°	black	800	800
064250280001/FI	25	28 x 1,5-2	18,0	24,5	max. 19°	black	800	800
064300190001/FI	30	19 x 1,5-2	18,5	24,5	max. 19°	black	1000	1000
064300200001/FI	30	20 x 1,5-2	18,5	24,5	max. 19°	black	1000	1000
064300220001/FI	30	22 x 1,5-2	18,3	24,5	max. 19°	black	800	800
064300250001/FI	30	25 x 1,5-2	18,5	24,5	max. 19°	black	750	800
064300280001/FI	30	28 x 1,5-2	18,5	24,5	max. 19°	black	600	600



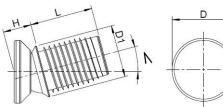
Tilt glides **GKN**

Application: for round tubes

Additional Info: Attention! Please consider that not all

glides have the same clamping ribs form

Material: PA 6 Standard-Colour: black





Order No.	Base Ø	Tube outside Ø	Height	Shaft length	Angle	Colour	PU*	MOQ**
		D	Н	L	W			
064250180001000	25	18 x 1,5-2	15,5	24,5	max. 19°	black	1250	1250
064250190001000	25	19 x 1,5-2	18,0	24,5	max. 19°	black	1250	1250
064250200001000	25	20 x 1,5-2	18,5	24,5	max. 19°	black	1250	1250
064250220001000	25	22 x 1,5-2	18,5	24,5	max. 19°	black	1000	1000
064250250001000	25	25 x 1,5-2	18,0	24,5	max. 19°	black	800	800
064250280001000	25	28 x 1,5-2	18,5	24,5	max. 19°	black	800	800
064300190001000	30	19 x 1,5-2	19,0	24,5	max. 19°	black	1000	1000
064300200001000	30	20 x 1,5-2	19,0	24,5	max. 19°	black	1000	1000
064300220001000	30	22 x 1,5-2	19,0	24,5	max. 19°	black	800	800
064300250001000	30	25 x 1,5-2	19,0	24,5	max. 19°	black	800	800
064300280001000	30	28 x 1,5-2	19,0	24,5	max. 19°	black	650	650

GMN

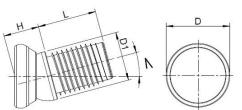
Tilt glides with metal slide base

Application: for round tubes

Additional Info: Attention! Please consider that not all

glides have the same clamping ribs form

Material: PA 6 / stainless steel





Order No.	Base Ø	Tube outside Ø	Height	Shaft length	Angle	Colour	PU*	MOQ**
		D	H	L	W			
064250190001/ES	25	19 x 1,5-2	18,0	24,5	max. 19°	black	1250	1250
064250200001/ES	25	20 x 1,5-2	18,0	24,5	max. 19°	black	1250	1250
064250220001/ES	25	22 x 1,5-2	18,0	24,5	max. 19°	black	1000	1000
064250250001/ES	25	25 x 1,5-2	18,0	24,5	max. 19°	black	1000	1000
064250280001/ES	25	28 x 1,5-2	18,0	24,5	max. 19°	black	800	800
064300190001/ES	30	19 x 1,5-2	17,0	24,5	max. 19°	black	1250	1250
064300200001/ES	30	20 x 1,5-2	17,0	24,5	max. 19°	black	1000	1000
064300220001/ES	30	22 x 1,5-2	17,0	24,5	max. 19°	black	800	800
064300250001/ES	30	25 x 1,5-2	17,0	24,5	max. 19°	black	800	800
064300280001/ES	30	28 x 1,5-2	17,0	24,5	max. 19°	black	750	750

GOF

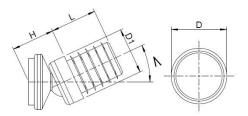
Tilt glides with felt slide base

Application: for round tubes

Additional Info: Attention! Please consider that not all

glides have the same clamping ribs form

Material: PA / PP / felt





Order No.	Base Ø	Tube outside Ø	Height	Shaft length	Angle	Colour	PU*	MOQ**
		D	Н	L	W			
064100160001/FI	22	16 x 1,5-2	23	25	max 25°	black	500	-
064100180001/FI	22	18 x 1,5-2	23	25	max 25°	black	500	1000
064100200001/FI	25	20 x 1,5-2	23	25	max 25°	black	500	-
064100220001/FI	25	22 x 1,5-2	23	25	max 25°	black	500	-
064100250001/FI	30	25 x 1,5-2	26	25	max 25°	black	500	1000



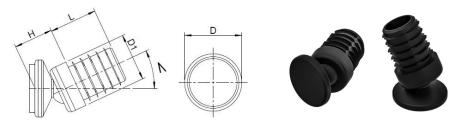
Tilt glides **GOL**

Application: for round tubes

Additional Info: Attention! Please consider that not all

glides have the same clamping ribs form

Material: PA / PP Standard-Colour: black



Order No.	Base Ø	Tube outside Ø	Height	Shaft length	Angle	Colour	PU*	MOQ**
		D	H	L	W			
064100160001000	22	16 x 1,5-2	20	25	max 25°	black	1000	-
064100180001000	22	18 x 1,5-2	20	25	max 25°	black	1000	-
064100200001000	25	20 x 1,5-2	20	25	max 25°	black	1000	-
064100220001000	25	22 x 1,5-2	20	25	max 25°	black	1000	1000
064100250001000	30	25 x 1,5-2	22	25	max 25°	black	1000	1000



Inserts for inch tubes with half-round head

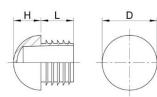
Application: for inch tubes

Additional Info: Attention! Please consider that not all

glides have the same clamping ribs form

Material: polyethylene









Order No.	Tube size in inch	Approx. tube outside Ø	Head Ø	Shaft Ø	Rib Ø	Head height	Shaft length	Colour	PU*	MOQ**
			D	d	d1	Н	L			
058401250003000								white	500	1500
058400500001000	R 1/2	21,3 x 2,65	21,3	12,8	16,6	10,65	20	black	2500	2500
058400500003000	R 1/2	21,3 x 2,65	21,3	12,8	16,6	10,65	20	white	2500	2500
058400750001000	R 3/4	26,9 x 2,65	26,9	18,4	22,2	13,45	20	black	1000	-
058400750001001	R 3/4	26,9 x 2,65	26,9	18,4	22,2	13,45	20	black	250	1000
058400750003000	R 3/4	26,9 x 2,65	26,9	18,4	22,2	13,45	20	white	1000	3000
058401000001000	R 1	33,7 x 3,25	33,7	23,6	27,8	16,85	20	black	1000	-
058401000003000	R 1	33,7 x 3,25	33,7	23,6	27,8	16,85	20	white	1000	3000
058401250001000	R 11/4	42,4 x 3,25	42,4	32,3	36,5	21,20	25	black	500	1500
058401500001000	R 11/2	48,3 x 3,25	48,3	38,2	42,4	24,15	25	black	500	-
058401500003000	R 11/2	48,3 x 3,25	48,3	38,2	42,4	24,15	25	white	500	1500
058402000001000	R 2	60,3 x 3,65	60,3	49,3	53,6	30,15	25	black	400	1200

Inserts for inch tubes

Application: for inch tubes

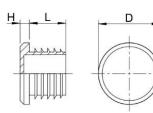
Additional Info: optionally available with welded felt.

Attention! Please consider that not all glides have the same clamping ribs form

Material: polyethylene

black Standard-Colour:







Order No.	Tube size	Approx. tube outside Ø	Head Ø	Shaft Ø	Rib Ø	Head height	Shaft length	Colour	PU*	MOQ**
	in inch		D	d	d1	Н	L			
058300500001000	R 1/2	21,3 x 2,65	21,3	12,8	16,6	5	20	black	5000	5000
058300500001001	R 1/2	21,3 x 2,65	21,3	12,8	16,6	5	20	black	1000	-
058300500003000	R 1/2	21,3 x 2,65	21,3	12,8	16,6	5	20	white	5000	5000
058300500003001	R 1/2	21,3 x 2,65	21,3	12,8	16,6	5	20	white	1000	5000
058300750001000	R 3/4	26,9 x 2,65	26,9	18,4	22,2	5	20	black	1000	-
058300750003000	R 3/4	26,9 x 2,65	26,9	18,4	22,2	5	20	white	1000	3000
058301000001000	R 1	33,7 x 3,25	33,7	23,6	27,8	5	20	black	1000	-
058301000003000	R 1	33,7 x 3,25	33,7	23,6	27,8	5	20	white	1000	3000
058301250001000	R 1 1/4	42,4 x 3,25	42,4	32,3	36,5	6	25	black	500	-
058301250003000	R 1 1/4	42,4 x 3,25	42,4	32,3	36,5	6	25	white	500	1500
058301500001000	R 1 1/2	48,3 x 3,25	48,3	38,2	42,4	6	25	black	500	1500
058301500003000	R 1 1/2	48,3 x 3,25	48,3	38,2	42,4	6	25	white	500	1500
058302000001000	R 2	60,3 x 3,65	60,3	49,3	53,6	6	25	black	500	-

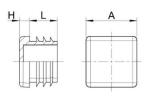


Inserts for square tubes

Application: for square tubes

Additional Info: optionally available with welded felt

Material: polyethylene Standard-Colour: black







Order No.	Tube outside Ø	For other tube wall thickness	Head Ø	Height	Shaft length	Colour	PU*	MOQ**
			Α	Н	L			
061015150001000	15 x 15		15,3	5,0	11,5	black	5000	-
061015150001001	15 x 15		15,3	5,0	11,5	black	1000	5000
061015150002000	15 x 15		15,3	5,0	11,5	grey	5000	5000
061015150003000	15 x 15		15,3	5,0	11,5	white	5000	5000
061015150003001	15 x 15		15,3	5,0	11,5	white	1000	5000
061016160001000	16 x 16		16,2	5,0	12,0	black	5000	5000
061016160001001	16 x 16		16,2	5,0	12,0	black	1000	5000
061016160002000	16 x 16		16,2	5,0	12,0	grey	5000	5000
061016160003000	16 x 16		16,2	5,0	12,0	white	5000	5000
061016160003001	16 x 16		16,2	5,0	12,0	white	1000	5000
061018180001000	18 x 18		18,0	5,0	11,0	black	5000	5000
061018180001001	18 x 18		18,0	5,0	11,0	black	1000	5000
061018180002000	18 x 18		18,0	5,0	11,0	grey	5000	5000
061018180003000	18 x 18		18,0	5,0	11,0	white	5000	5000
061020200001000	20 x 20		20,0	5,0	12,0	black	2500	-
061020200002000	20 x 20		20,0	5,0	12,0	grey	2500	-
061020200003000	20 x 20		20,0	5,0	12,0	white	2500	-
061022220001000	22 x 22		22,2	5,0	14,0	black	5000	5000
061022220001001	22 x 22		22,2	5,0	14,0	black	500	5000
061022220003000	22 x 22		22,2	5,0	14,0	white	5000	5000
061025250001000	25 x 25		25,0	5,0	13,5	black	2500	-
061025250001001	25 x 25		25,0	5,0	13,5	black	500	-
061025250002000	25 x 25		25,0	5,0	13,5	grey	2500	-
061025250003000	25 x 25		25,0	5,0	13,5	white	2500	-
061027270001000	27 x 27		27,1	5,0	15,0	black	2000	4000
061027270001001	27 x 27		27,1	5,0	15,0	black	500	4000
061027270002000	27 x 27		27,1	5,0	15,0	grey	2000	4000
061027270003000	27 x 27		27,1	5,0	15,0	white	2000	4000
061030300001000	30 x 30		30,0	5,0	13,5	black	2500	-
061030300001001	30 x 30		30,0	5,0	13,5	black	500	-
061030300002000	30 x 30		30,0	5,0	13,5	grey	2500	-

Please note that the product illustrations are exemplary images that could deviate from the ordered/delivered products.

All of the dimensions are in mm should nothing to the contrary be stated.

**PU = Packaging Unit, SW = Spanner opening, n.w. = not detachable, o. K. = excl. The head, o. B. = excl. The collar, m. R. = with the radius, MOQ = Minimum Order Quantity.

** MOQ: Parts with MOQ, set-up costs may apply.

Inserts for square tubes

Application: for square tubes Material: polyethylene Standard-Colour: black



Order No.	Tube outside Ø	For other tube wall thickness	Head Ø	Height	Shaft length	Colour	PU*	MOQ**
			Α	H	L			
061030300003000	30 x 30		30,0	5,0	13,5	white	2500	-
061030300003001	30 x 30		30,0	5,0	13,5	white	500	2500
061032320001000	32 x 32	x 1-3,5	32,0	5,0	11,9	black	1500	1500
061032320002000	32 x 32	x 1-3,5	32,0	5,0	11,9	grey	1500	1500
061032320003000	32 x 32	x 1-3,5	32,0	5,0	11,9	white	1500	1500
061035350001000	35 x 35	x 1,5-2	35,0	5,0	14,5	black	1000	-
061035350002000	35 x 35	x 3-5	35,0	5,0	14,5	grey	1000	4000
061035350003000	35 x 35	x 3-5	35,0	5,0	14,5	white	1000	4000
061038380001000	38 x 38	x 1-3,5	37,7	5,0	14,5	black	850	-
061038380002000	38 x 38	x 1-3,5	37,7	5,0	14,5	grey	850	850
061038380003000	38 x 38	x 1-3,5	37,7	5,0	14,5	white	850	850
061040400001000	40 x 40		40,0	5,0	14,0	black	1000	-
061040400002000	40 x 40		40,0	5,0	14,0	grey	1000	-
061040400003000	40 x 40		40,0	5,0	14,0	white	1000	4000
061045450001000	45 x 45		45,2	5,0	18,0	black	750	-
061045450002000	45 x 45		45,2	5,0	18,0	grey	750	1500
061045450003000	45 x 45		45,2	5,0	18,0	white	750	1500
061050500001000	50 x 50		50,0	5,0	19,0	black	500	-
061050500002000	50 x 50		50,0	5,0	19,0	grey	500	-
061050500003000	50 x 50		50,0	5,0	19,0	white	500	1000
061060600001000	60 x 60		60,1	4,0	19,0	black	500	-
061060600002000	60 x 60		60,1	4,0	19,0	grey	500	1500
061060600003000	60 x 60		60,1	4,0	19,0	white	500	1500
061080800001000	80 x 80	x 1,5-2,5	79,5	6,0	17,0	black	250	-
061080800002000	80 x 80	x 1,5-2,5	79,5	6,0	17,0	grey	250	750
061080800003000	80 x 80	x 1,5-2,5	79,5	6,0	17,0	white	250	750
061248480001000	48 x 48	x 2,5-4,5	47,8	5,0	14,8	black	500	-
061270700001000	70 x 70	x 2-4	70,0	5,0	19,0	black	500	-
061270700001001	70 x 70	x 2-4	70,0	5,0	19,0	black	100	500
061270700002000	70 x 70	x 2-4	70,0	5,0	19,0	grey	500	1500
061270700003000	70 x 70	x 2-4	70,0	5,0	19,0	white	500	1500

Please note that the product illustrations are exemplary images that could deviate from the ordered/delivered products.

All of the dimensions are in mm should nothing to the contrary be stated.

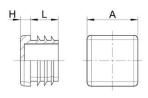
**PU = Packaging Unit, SW = Spanner opening, n.w. = not detachable, o. K. = excl. The head, o. B. = excl. The collar, m. R. = with the radius, MOQ = Minimum Order Quantity.

** MOQ: Parts with MOQ, set-up costs may apply.

Inserts for square tubes

Application: for square tubes Material: polyethylene Standard-Colour: black







Order No.	Tube outside Ø	For other tube wall thickness	Head Ø	Height	Shaft length	Colour	PU*	MOQ**
			Α	Н	L			
061275750001000	75 x 75	x 2-4,5	74,8	6,0	21,2	black	150	-
061275750002000	75 x 75	x 2-4,5	74,8	6,0	21,2	grey	150	150
061275750003000	75 x 75	x 2-4,5	74,8	6,0	21,2	white	150	150
061290900001000	90 x 90	x 2-5	90,3	5,0	25,0	black	250	-
061290900002000	90 x 90	x 2-5	90,3	5,0	25,0	grey	250	500
061290900003000	90 x 90	x 2,5	90,3	5,0	25,0	white	250	500
061310010001000	100 x 100	x 3-6	101,1	5,0	23,0	black	100	-
061310010002000	100 x 100	x 3-6	101,1	5,0	23,0	grey	100	-
061310010003000	100 x 100	x 3-6	101,1	5,0	23,0	white	100	-
061311110001000	110 x 110	x,4 3-5	110,4	6,1	24,5	black	60	-
061311110002000	110 x 110	x,4 3-5	110,4	6,1	24,5	grey	60	-
061311110003000	110 x 110	x,4 3-5	110,4	6,1	24,5	white	60	-
061312120001000	120 x 120	x 2,5-5	120,0	5,0	25,0	black	100	-
061312120002000	120 x 120	x 2,5-5	120,0	5,0	25,0	grey	100	-
061312120003000	120 x 120	x 2,5-5	120,0	5,0	25,0	white	100	200
061313130001000	125 x 125	x 3-6	125,2	6,0	24,5	black	60	-
061313130002000	125 x 125	x 3-6	125,2	6,0	24,5	grey	60	-
061315150001000	150 x 150	x 10-12,5	149,3	7,0	27,0	black	90	-
061325250001000	25 x 25	x 3	25,0	5,0	14,0	black	2500	-
061325250001001	25 x 25	x 3	25,0	5,0	14,0	black	500	5000
061325250002000	25 x 25	x 3	25,0	5,0	14,0	grey	2500	5000
061325250003000	25 x 25	x 3	25,0	5,0	14,0	white	2500	5000
061330300001000	30 x 30	x 3	30,0	5,0	14,5	black	2500	-
061330300001001	30 x 30	x 3	30,0	5,0	14,5	black	500	-
061330300002000	30 x 30	m 1 Kante r6	30,5	5,0	13,5	grey	2500	2500
061330300003000	30 x 30	m 1 Kante r6	30,5	5,0	13,5	white	2500	2500
061335350001000	35 x 35	x 3-5	35,0	5,0	14,5	black	1250	-
061335350002000	35 x 35	x 3-5	35,0	5,0	14,5	grey	1250	-
061335350003000	35 x 35	x 3-5	35,0	5,0	14,5	white	1250	-
061340400001000	40 x 40	x 3	40,3	5,0	14,5	black	1000	-
061340400002000	40 x 40	x 3	40,3	5,0	14,5	grey	1000	4000

Please note that the product illustrations are exemplary images that could deviate from the ordered/delivered products.

All of the dimensions are in mm should nothing to the contrary be stated.

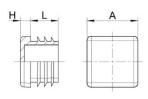
**PU = Packaging Unit, SW = Spanner opening, n.w. = not detachable, o. K. = excl. The head, o. B. = excl. The collar, m. R. = with the radius, MOQ = Minimum Order Quantity.

** MOQ: Parts with MOQ, set-up costs may apply.

Inserts for square tubes

Application: for square tubes Material: polyethylene Standard-Colour: black







Order No.	Tube outside Ø	For other tube wall thickness	Head Ø	Height	Shaft length	Colour	PU*	MOQ**
			Α	Н	L			
061340400003000	40 x 40	x 3	40,3	5,0	14,5	white	1000	4000
061345450001000	45 x 45	x 3-5	45,1	5,0	14,8	black	600	-
061350500001000	50 x 50	x 2,6-5	50,0	5,0	19,0	black	500	-
061350500002000						grey	500	-
061350500003000	50x50	x 2,6-5	50,0	5,0	19,0	white	500	1500
061360600001000	60x60	x 3	60,5	5,0	14,4	black	500	-
061360600002000	60x60	x 3	60,5	5,0	14,4	grey	500	1000
061360600003000	60x60	x 3	60,5	5,0	14,4	white	500	1000
061370700001000	70x70	x 3	70,0	5,0	17,0	black	50	=
061370700002000	70x70	x 3	70,0	5,0	17,0	grey	50	-
061370700003000	70x70	x 3	70,0	5,0	17,0	white	50	-
061380800001000	80x80	x 3-4	80,0	5,0	17,0	black	250	-
061380800002000	80x80	x 3-4	80,0	5,0	17,0	grey	250	750
061380800003000	80x80	x 3-4	80,0	5,0	17,0	white	250	750
061410010001000	100x100	x 1,5-3,5	101,1	5,0	18,0	black	100	-
061510010001000	100x100	x 5	101,1	5,0	18,0	black	25	-
061540400001000	40x40	x 5	40,0	5,0	14,5	black	1000	=
061540400001001	40x40	x 5	40,0	5,0	14,5	black	100	1000
061540400002000	40x40	x 5	40,0	5,0	14,5	grey	1000	1000
061540400003000	40x40	x 5	40,0	5,0	14,5	white	1000	1000
061550500001000	50x50	x 5	50,2	5,0	15,0	black	500	-
061550500002000	50x50	x 5	50,2	5,0	15,0	grey	500	1500
061550500003000	50x50	x 5	50,2	5,0	15,0	white	500	500
061560600001000	60x60	x 5	60,0	4,0	15,0	black	500	-
061560600002000	60x60	x 5	60,0	4,0	15,0	grey	500	500
061560600003000	60x60	x 5	60,0	4,0	15,0	white	500	500
061590900001000	90x90	x 5	90,2	5,0	18,0	black	25	-
061680800001000	80x80	x 4-6	80,4	6,0	21,4	black	125	-
061680800002000	80x80	x 4-6	80,4	6,0	21,4	grey	125	125

Please note that the product illustrations are exemplary images that could deviate from the ordered/delivered products.

All of the dimensions are in mm should nothing to the contrary be stated.

**PU = Packaging Unit, SW = Spanner opening, n.w. = not detachable, o. K. = excl. The head, o. B. = excl. The collar, m. R. = with the radius, MOQ = Minimum Order Quantity.

** MOQ: Parts with MOQ, set-up costs may apply.

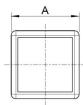
EF

Glides with felt slide base

Application: for square tubes

Material: PE Standard-Colour: black







Order No.	Tube outside Ø	For other tube wall thickness	Head Ø	Height	Shaft length	Colour	PU*	MOQ**
			Α	Н				
061015150001/FI	15 x 15		15,3	5,0	11,5	black	1000	4000
061016160001/FI	16 x 16		16,2	5,0	12,0	black	1000	5000
061018180001/FI	18 x 18		18,0	5,0	11,0	black	1000	4000
061020200001/FI	20 x 20		20,0	5,0	12,0	black	2500	-
061022220001/FI	22 x 22		22,2	5,0	14,0	black	500	2500
061025250001/FI	25 x 25		25,0	5,0	13,5	black	500	-
061030300001/FI	30 x 30		30,0	5,0	13,5	black	100	-
061035350001/FI	35 x 35	x 1,5-2	35,0	5,0	14,5	black	1000	2000
061040400001/FI	40 x 40		40,0	5,0	14,0	black	1000	2000
061045450001/FI	45 x 45		45,2	5,0	18,0	black	750	1500
061330300001/FI	30 x 30	x 3	30,0	5,0	14,5	black	500	2500



Decorative inserts

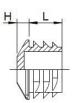
Application: for square tubes

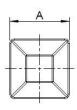
Additional Info: Attention! Please consider that not all

glides have the same clamping ribs form

Material: polyethylene









Order No.	Tube size	Head Ø	Height	Shaft Ø	Shaft length	Dimension of ribs	Colour	PU*	MOQ**
		Α	н	d	L	d1			
061420200001000	20x20	20,0	5,0	15,0	12,0	19,0	black	5000	5000
061422220001000	22 x 22	22,0	5,0	17,5	14,0	21,0	black	4000	4000
061425250001000	25 x 25	25,0	5,0	20,0	13,5	24,5	black	5000	-
061430300001000	30 x 30	30,0	5,0	24,0	13,5	29,0	black	1000	-
061435350001000	35 x 35	35,0	5,0	27,8	14,5	34,0	black	1000	2000
061440400001000	40 x 40	40,0	5,0	33,5	14,0	38,5	black	1000	2000
061450500001000	50 x 50 x 1-2	50,5	5,0	45,0	19,5	49,5	black	500	1500
061480800001000	80 x 80	80,0	6,0	71,0	17,0	79,0	black	200	600



Glides with enlarged slide base

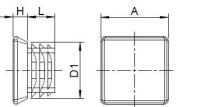
Application: for square tubes

Additional Info: optionally available with welded felt.

Attention! Please consider that not all glides have the same clamping ribs form

Material: polyethylene







Order No.	Tube size	Head	Head	Height	Shaft	Ribs	Shaft length	Colour	PU*	MOQ**
		AxA	d2 x d2	Н	d x d	d1	L			
066025250001000	25 x 25	29,0 x 29,0	24,0 x 24,0	6,2	19,0 x 19,0	23,0 x 23,0	11,7	black	2500	2500

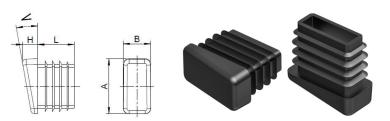
Inclined glides, base angled at 10°

Application: for rectangular and square tubes Additional Info: Attention! Please consider that not all

glides have the same clamping ribs form

Material: polyethylene





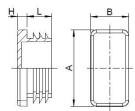
Order No.	Tube size	Head	Height	Angle	Shaft	Ribs	Shaft length	Colour	PU*	MOQ**
		AxB	н	W	d x b	d1 x b1	L			
065018180001000	18 x 18	18,0 x 18,0	7,8	10°	12,0 x 12,0	15,6 x 15,6	20,0	black	1000	5000
065020150001000	20 x 15	20,0 x 15,0	9,3	10°	15,5 x 10,5	18,5 x 13,5	12,0	black	1000	-
065020200001000	20 x 20	20,2 x 20,2	8,0	10°	14,8 x 14,8	18,0 x 18,0	12,0	black	5000	-
065025150001000	25 x 15	24,5 x 15,5	7,0	10°	19,5 x 10,5	22,7 x 13,7	12,0	black	2500	2500
065025250001000	25x25	25,0x25,0	8,5	10°	20,0x20,0	24,0x24,0	14,0	black	2000	-
065030150001000	30 x 15	15,4 x 30,1	8,3	10°	25,8 x 10,8	28,0 x 13,0	20,0	black	1000	-
065030200001000	30 x 20	30,0 x 20,5	8,5	10°	25,5 x 15,0		14,5	black	1000	-


Application: for rectangular tubes

Additional Info: optionally available with welded felt.

Attention! Please consider that not all glides have the same clamping ribs form

Material: polyethylene Standard-Colour: black





Order No.	Tube size	Head plate	Height	Shaft size	Dimension of ribs	Shaft length	Colour	PU*	MOQ**
		AxB	Н	d x b	d1 x b1	L			
062010030001000	100x30x1,5-3, 5	100,0x30,0	5,0	91,5x20,5	98,0x27,5	14,8	black	350	-
062010030002000	100x30x1,5-3, 5	100,0x30,0	5,0	91,5x20,5	98,0x27,5	14,8	grey	350	350
062010030003000	100x30x1,5-3, 5	100,0x30,0	5,0	91,5x20,5	98,0x27,5	14,8	white	350	350
062020100001000	20x10	20,0x10,0	4,9	16,5x6,5	18,4x8,8	11,7	black	5000	-
062020100001001	20x10	20,0x10,0	4,9	16,5x6,5	18,4x8,8	11,7	black	1000	5000
062020100002000	20x10	20,0x10,0	4,9	16,5x6,5	18,4x8,8	11,7	grey	5000	5000
062020100003000	20x10	20,0x10,0	4,9	16,5x6,5	18,4x8,8	11,7	white	5000	5000
062020150001000	20x15	20,1x15,0	5,0	15,5x10,7	18,9x13,9	11,3	black	4000	-
062020150001001	20x15	20,1x15,0	5,0	15,5x10,7	18,9x13,9	11,3	black	1000	4000
062020150002000	20x15	20,1x15,0	5,0	15,5x10,7	18,9x13,9	11,3	grey	4000	4000
062020150002001	20x15	10,1x15,0	5,0	15,5x10,7	18,9x13,9	11,3	grey	1000	4000
062020150003000	20x15	10,1x15,0	5,0	15,5x10,7	18,9x13,9	11,3	white	4000	4000
062025100001000	25x10	25,0x10,0	5,0	21,5x6,4	23,5x8,7	11,7	black	5000	-
062025100001001	25x10	25,0x10,0	5,0	21,5x6,4	23,5x8,7	11,7	black	1000	5000
062025100002000	25x10	25,0x10,0	5,0	21,5x6,4	23,5x8,7	11,7	grey	5000	5000
062025100003000	25x10	25,0x10,0	5,0	21,5x6,4	23,5x8,7	11,7	white	5000	5000
062025120001000	25x12	25,0x12,0	5,0	19,0x6,0	23,5x 10,5	10,5	black	3000	3000
062025150001000	25x15	25,1x15,0	4,9	19,6x10,4	23,9x14,3	11,8	black	5000	-
062025150001001	25x15	25,1x15,0	4,9	19,6x10,4	23,9x14,3	11,8	black	1000	5000
062025150002000	25x15	25,1x15,0	4,9	19,6x10,6	23,9x14,3	11,8	grey	5000	5000
062025150003000	25x15	25,1x15,0	4,9	19,6x10,6	23,9x14,3	11,8	white	5000	5000
062025200001000	25x20	25,2x20,3	4,7	20,5x15,6	24,0x19,1	14,4	black	5000	-
062025200001001	25x20	25,2x20,3	4,7	20,5x15,6	24,0x19,1	14,4	black	1000	5000
062025200002000	25x20	25,2x20,3	4,7	20,5x15,6	24,0x19,1	14,4	grey	5000	5000
062025200002001	25x20	25,2x20,3	4,7	20,5x15,6	24,0x19,1	14,4	grey	1000	5000
062025200003000	25x20	25,2x20,3	4,7	20,5x15,6	24,0x19,1	14,4	white	5000	5000
062030100001000	30x10	30,1x10,3	5,0	25,6x6,2	28,1x8,8	12,7	black	5000	-
062030100001001	30x10	30,1x10,3	5,0	25,6x6,2	28,1x8,8	12,7	black	1000	5000
062030100002000	30x10	30,1x10,3	5,0	25,6x6,2	28,1x8,8	12,7	grey	5000	5000
062030100003000	30x10	30,1x10,3	5,0	25,6x6,2	28,1x8,8	12,7	white	5000	5000
062030100003001	30x10	10,1x10,3	5,0	25,6x6,2	28,1x8,8	12,7	white	1000	5000

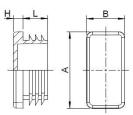
Please note that the product illustrations are exemplary images that could deviate from the ordered/delivered products.

All of the dimensions are in mm should nothing to the contrary be stated.

**PU = Packaging Unit, SW = Spanner opening, n.w. = not detachable, o. K. = excl. The head, o. B. = excl. The collar, m. R. = with the radius, MOQ = Minimum Order Quantity.

** MOQ: Parts with MOQ, set-up costs may apply.

Application: for rectangular tubes Material: polyethylene





Order No.	Tube size	Head plate	Height	Shaft size	Dimension of ribs	Shaft length	Colour	PU*	MOQ**
		AxB	Н	d x b	d1 x b1	L			
062030150001000	30x15	30,0x15,0	5,0	25,5x10,5	28,0x13,0	12,0	black	5000	-
062030150001001	30x15	30,0x15,0	5,0	25,5x10,5	28,0x13,0	12,0	black	500	-
062030150002000	30x15	30,0x15,0	5,0	25,5x10,5	28,0x13,0	12,0	grey	5000	5000
062030150002001	30x15	30,0x15,0	5,0	25,5x10,5	28,0x13,0	12,0	grey	500	5000
062030150003000	30x15	30,0x15,0	5,0	25,5x10,5	28,0x13,0	12,0	white	5000	5000
062030150003001	30x15	30,0x15,0	5,0	25,5x10,5	28,0x13,0	12,0	white	500	5000
062030200001000	30x20	30,0x20,0	5,0	25,0x14,9	28,5x18,5	14,0	black	2500	-
062030200001001	30x20	30,0x20,0	5,0	25,0x14,9	28,5x18,5	14,0	black	500	-
062030200002000	30x20	30,0x20,0	5,0	25,0x49,9	28,5x18,5	14,0	grey	2500	-
062030200002001	30x20	30,0x20,0	5,0	25,0x49,9	28,5x18,5	14,0	grey	500	2500
062030200003000	30x20	30,0x20,0	5,0	25,0x49,9	28,5x18,5	14,0	white	2500	-
062030200003001	30x20	30,0x20,0	5,0	25,0x49,9	28,5x18,5	14,0	white	500	2500
062030250001000	30x25	30,0x24,9	5,1	24,5x19,6	28,5x23,1	13,6	black	2000	-
062030250001001	30x25	30,0x24,9	5,1	24,5x19,6	28,5x23,1	13,6	black	500	2000
062030250002000	30x25	30,0x24,9	5,1	24,5x19,6	28,5x23,1	13,6	grey	2000	2000
062030250003000	30x25	30,0x24,9	5,1	24,5x19,6	28,5x23,1	13,6	white	2000	2000
062035100001000	35x10	34,9x10,0	5,1	29,5x5,0	32,0x7,4	10,1	black	5000	5000
062035100002000	35x10	34,9x10,0	5,1	29,5x5,0	32,0x7,4	10,1	grey	5000	5000
062035100003000	35x10	34,9x10,0	5,1	29,5x5,0	32,0x7,4	10,1	white	5000	5000
062035150001000	35x15	35,1x15,2	4,9	30,3x9,7	33,1x13,1	12,3	black	4000	4000
062035150001001	35x15	35,1x15,2	4,9	30,3x9,7	33,1x13,1	12,3	black	500	4000
062035150002000	35x15	35,1x15,2	4,9	30,3x9,7	33,1x13,1	12,3	grey	4000	4000
062035150003000	35x15	35,1x15,2	4,9	30,3x9,7	33,1x13,1	12,3	white	4000	4000
062035200001000	35x20	35,0x20,0	5,0	28,5x13,5	33,5x18,5	13,0	black	2500	-
062035200001001	35x20	35,0x20,0	5,0	28,5x13,5	33,5x18,5	13,0	black	500	2500
062035200002000	35x20	35,0x20,0	5,0	28,5x13,5	28,5x13,5	13,0	grey	2500	2500
062035200003000	35x20	35,0x20,0	5,0	28,5x13,5	28,5x13,5	13,0	white	2500	2500
062035250001000	35x25	35,0x25,0	4,6	29,5x20,0	33,7x24,3	13,5	black	1000	-
062035250002000	35x25	35,0x25,0	4,6	29,5x20,0	33,7x24,3	13,5	grey	1000	2000
062035250003000	35x25	35,0x25,0	4,6	29,5x20,0	33,7x24,3	13,5	white	1000	1000
062035300001000	35x30	35,7x30,5	5,0	30,1x24,9	35,2x29,5	14,5	black	1000	-

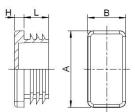
Please note that the product illustrations are exemplary images that could deviate from the ordered/delivered products.


All of the dimensions are in mm should nothing to the contrary be stated.

**PU = Packaging Unit, SW = Spanner opening, n.w. = not detachable, o. K. = excl. The head, o. B. = excl. The collar, m. R. = with the radius, MOQ = Minimum Order Quantity.

** MOQ: Parts with MOQ, set-up costs may apply.

Application: for rectangular tubes Material: polyethylene





Order No.	Tube size	Head plate	Height	Shaft size	Dimension of ribs	Shaft length	Colour	PU*	MOQ**
		AxB	Н	d x b	d1 x b1	L			
062035300002000	35x30	35,7x30,5	5,0	30,1x24,9	35,2x29,5	14,5	grey	1000	2000
062040100001000	40x10	40,0x10,0	5,0	34,0x5,0	37,5x7,5	11,0	black	5000	-
062040100001001	40x10	40,0x10,0	5,0	34,0x5,0	37,5x7,5	11,0	black	1000	-
062040100002000	40x10	40,0x10,0	5,0	34,0x5,0	37,5x7,5	11,0	grey	5000	5000
062040100002001	40x10	40,0x10,0	5,0	34,5x5,0	37,5x7,5	11,0	grey	1000	5000
062040100003000	40x10	40,0x10,0	5,0	34,5x5,0	37,5x7,5	11,0	white	5000	5000
062040150001000	40x15	39,9x15,1	5,0	35,4x10,3	38,7x13,4	11,7	black	5000	-
062040150001001	40x15	39,9x15,1	5,0	35,4x10,3	38,7x13,4	11,7	black	500	-
062040150002000	40x15	39,9x15,1	5,0	35,4x10,3	38,7x13,4	11,7	grey	5000	5000
062040150002001	40x15	39,9x15,1	5,0	35,4x10,3	38,7x13,4	11,7	grey	500	5000
062040150003000	40x15	39,9x15,1	5,0	35,4x10,3	38,7x13,4	11,7	white	5000	5000
062040200001000	40x20	40,0x20,0	4,6	35,1x14,8	38,2x17,9	13,9	black	2500	-
062040200001001	40x20	40,0x20,0	4,6	35,1x14,8	38,2x17,9	13,9	black	250	-
062040200002000	40x20	40,0x20,0	4,6	35,1x14,8	38,2x17,9	13,9	grey	2500	-
062040200002001	40x20	40,0x20,0	4,6	35,1x14,8	38,2x17,9	13,9	grey	250	2500
062040200003000	40x20	40,0x20,0	4,6	35,1x14,8	38,2x17,9	13,9	white	2500	7500
062040250001000	40x25	39,8x24,8	4,8	35,3x19,3	39,1x23,1	11,7	black	2500	-
062040250001001	40x25	39,8x24,8	4,8	35,3x19,3	39,1x23,1	11,7	black	500	-
062040250002000	40x25	39,8x24,8	4,8	35,3x19,3	39,1x23,1	11,7	grey	2500	2500
062040250003000	40x25	39,8x24,8	4,8	35,3x19,3	39,1x23,1	11,7	white	2500	2500
062040300001000	40x30	40,7x30,3	4,8	35,8x25,0	40,2x29,0	14,4	black	1000	-
062040300002000	40x30	40,7x30,3	4,8	35,8x25,0	40,2x29,0	14,4	grey	1000	2000
062040300003000	40x30	40,7x30,3	4,8	35,8x25,0	40,2x29,0	14,4	white	1000	-
062040350001000	40x35x1-3	39,9x34,8	5,0	27,2x32,3	38,8x33,8	11,5	black	1000	-
062040350002000	40x35x1,3	39,9x34,8	5,0	27,2x32,3	38,8x33,8	11,5	grey	1000	1000
062040350003000	40x35x1,3	39,9x34,8	5,0	27,2x32,3	38x8x33,8	11,5	white	1000	1000
062045150001000	45x15	44,4x15,1	4,8	40,2x10,4	43,4x14,0	11,1	black	4000	4000
062045150001001	45x15	44,4x15,1	4,8	40,2x10,4	43,4x14,0	11,1	black	500	4000
062045150002000	45x15	44,4x15,1	4,8	40,2x10,4	43,4x14,0	11,1	grey	4000	4000
062045150003000	45x15	44,4x15,1	4,8	40,2x10,4	43,4x14,0	11,1	white	4000	4000
062045200001000	45x20	45,0x20,0	5,0	38,0x17,8	43,7x22,5	12,7	black	1750	-

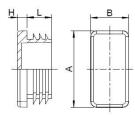
Please note that the product illustrations are exemplary images that could deviate from the ordered/delivered products.

All of the dimensions are in mm should nothing to the contrary be stated.

**PU = Packaging Unit, SW = Spanner opening, n.w. = not detachable, o. K. = excl. The head, o. B. = excl. The collar, m. R. = with the radius, MOQ = Minimum Order Quantity.

** MOQ: Parts with MOQ, set-up costs may apply.

Application: for rectangular tubes Material: polyethylene Standard-Colour: black





Order No.	Tube size	Head plate	Height	Shaft size	Dimension of ribs	Shaft length	Colour	PU*	MOQ**
		ΑxΒ	Н	d x b	d1 x b1	L			
062045200002000	45x20	45,0x20,0	5,0	38,0x17,8	43,7x22,5	12,7	grey	1750	1750
062045200003000	45x20	45,0x20,0	5,0	38,0x17,8	43,7x22,5	12,7	white	1750	1750
062045250001000	45x25	45,2x25,6	5,0	38,3x18,0	43,3x22,6	12,5	black	1000	-
062045250002000	45x25	45,2x25,6	5,0	38,3x18,0	43,3x22,6	12,5	grey	1000	1000
062045250003000							white	1000	1000
062045350001000							black	1000	-
062045350002000	45x35	44,9x43,7	4,9	37,0x27,0	43,5x33,6	11,5	grey	1000	1000
062045400001000	45x40x2-3	45,5x40,5	5,2	38,1x33,1	41,7x36,6	12,5	black	1000	-
062048380001000	48x38	46,7x37,6	4,9	41,3x32,8	44,9x37,1	14,3	black	1000	1000
062048380003000	48x38	46,7x37,6	4,9	41,3x32,8	44,9x37,1	14,3	white	1000	1000
062050150001000	50x15	50,1x15,1	4,7	45,0x10,3	49,6x13,4	13,6	black	1000	-
062050150002000	50x15	50,1x15,1	4,7	45,0x10,3	49,6x13,4	13,6	grey	1000	2000
062050150003000	50x15	50,1x15,1	4,7	45,0x10,3	49,6x13,4	13,6	white	1000	2000
062050200001000	50x20	50,2x20,3	4,8	45,0x14,8	49,5x19,0	13,6	black	1000	-
062050200002000	50x20	50,2x20,3	4,8	45,0x14,8	49,5x19,0	13,6	grey	1000	-
062050200003000	50x20	50,2x20,3	4,8	45,0x14,8	49,5x19,0	13,6	white	1000	2000
062050250001000	50x25	50,3x25,4	5,3	44,9x18,9	49,3x23,4	12,2	black	1000	-
062050250002000	50x25	50,3x25,4	5,3	44,9x18,9	49,3x23,4	12,2	grey	1000	-
062050250003000	50x25	50,3x25,4	5,3	44,9x18,9	49,3x23,4	12,2	white	1000	-
062050300001000	50x30	50,1x30,1	4,6	44,8x24,6	49,0x29,1	13,6	black	1000	-
062050300002000	50x30	50,1x30,1	4,6	44,8x24,6	49,0x29,1	13,6	grey	1000	-
062050300003000	50x30	50,1x30,1	4,6	44,8x26,6	49,0x29,1	13,6	white	1000	4000
062050340001000	50x34x1-3,5	49,8x33,8	5,0	41,2x24,3	48,8x32,2	14,5	black	750	-
062050340003000	50x34x1-3,5	49,8x33,8	5,0	41,2x24,3	48,8x32,2	14,5	white	750	750
062050350001000	50x35x1-3,5	49,8x34,8	5,0	41,0x26,0	48,5x33,6	14,5	black	750	-
062050350002000	50x35x1-3,5	49,8x34,8	5,0	41,0x26,0	48,5x33,6	14,5	grey	750	750
062050350003000	50x35x1-3,5	49,8x34,8	5,0	41,0x26,0	48,5x33,6	14,5	white	750	750
062050400001000	50x40	50,0x40,1	5,3	42,8x32,8	47,5x38,0	12,0	black	1000	-
062050400002000	50x40	50,0x40,0	5,3	42,8x32,8	47,5x38,0	12,0	grey	1000	2000
062050400003000	50x40	50,0x40,0	5,3	42,8x32,8	47,5x38,0	12,0	white	1000	2000
062055350001000	55x35	54,6x35,3	4,5	47,6x29,2	51,3x32,1	13,2	black	1000	1000

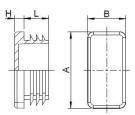
Please note that the product illustrations are exemplary images that could deviate from the ordered/delivered products.

All of the dimensions are in mm should nothing to the contrary be stated.

**PU = Packaging Unit, SW = Spanner opening, n.w. = not detachable, o. K. = excl. The head, o. B. = excl. The collar, m. R. = with the radius, MOQ = Minimum Order Quantity.

** MOQ: Parts with MOQ, set-up costs may apply.

Application: for rectangular tubes Material: polyethylene





Order No.	Tube size	Head plate	Height	Shaft size	Dimension of ribs	Shaft length	Colour	PU*	MOQ**
		ΑxΒ	Н	d x b	d1 x b1	L			
062055350002000	55x35	54,6x35,3	4,5	47,6x29,2	51,3x32,1	13,2	grey	1000	1000
062055350003000	55x35	54,6x35,3	4,5	47,6x29,2	51,3x32,1	13,2	white	1000	1000
062055400001000	55x40x1,5-4	54,8x39,7	5,0	45,4x29,4	53,0x37,6	14,5	black	600	-
062055400003000	55x40x1,5-4	54,8x39,7	5,0	45,4x29,4	53,0x37,6	14,5	white	600	600
062060200001000	60x20	59,7x20,0	4,9	53,5x14,2	57,6x18,0	14,2	black	1000	-
062060200002000	60x20	59,7x20,0	4,9	53,3x14,2	57,6x18,0	14,2	grey	1000	2000
062060200003000	60x20	59,7x20,0	4,9	53,3x14,2	57,6x18,0	14,2	white	1000	2000
062060250001000	60x25x1-2,5	59,8x24,6	4,9	51,3x16,2	58,1x23,7	14,1	black	750	-
062060250002000	60x25	50,3x25,4	5,3	44,9x18,9	49,3x23,4	12,2	grey	750	750
062060250003000	60x25	50,3x25,4	5,3	44,9x18,9	49,3x23,4	12,2	white	750	750
062060300001000	60x30	60,3x30,4	5,0	53,5x24,3	57,6x27,7	13,7	black	500	-
062060300002000	60x30	60,3x30,4	5,0	35,5x24,3	57,6x27,7	13,7	grey	500	-
062060300003000	60x30	60,3x30,4	5,0	35,5x24,3	57,6x27,7	13,7	white	500	-
062060330001000	60x33x1,5-3,5	59,6x32,8	5,0	50,6x23,4	58,0x31,2	14,5	black	650	-
062060350001000	60x35x1,5-3,5	59,9x34,6	5,0	51,4x25,0	58,2x32,0	14,5	black	500	-
062060400001000	60x40	60,0x40,0	5,0	52,8x32,3	58,7x38,4	14,0	black	1000	-
062060400001001	60x40	60,0x40,0	5,0	52,8x32,3	58,7x38,4	14,0	black	100	-
062060400002000	60x40	60,0x40,0	5,0	52,8x32,3	58,7x38,4	14,0	grey	1000	-
062060400003000	60x40	60,0x40,0	5,0	52,8x32,3	58,7x38,4	14,0	white	1000	2000
062060450001000	60x45x1,5-4	60,1x45,0	5,0	50,8x34,5	58,3x42,3	14,9	black	450	-
062060450002000	60x45x1,5-4	60,1x45,0	5,0	50,8x34,5	58,3x42,3	14,9	grey	450	450
062060450003000	60x45x1,5-4	60,1x45,0	5,0	50,8x34,5	58,3x42,3	14,9	white	450	450
062065350001000	65x35x1,5-3,5	65,0x35,0	5,0	56,5x26,4	63,9x33,2	15,0	black	500	-
062065350003000	60x35x1,5-3,5	65,0x35,0	5,0	56,5x26,4	63,9x33,2	15,0	white	500	500
062070200001000	70x20	70,3x19,9	5,1	61,8x12,9	67,9x18,5	19,5	black	500	-
062070200002000	70x20	70,3x19,9	5,1	61,8x12,9	67,9x18,5	19,5	grey	500	1500
062070200003000	70x20	70,3x19,9	5,1	61,8x12,9	67,9x18,5	19,5	white	500	1500
062070250001000	70x25	70,2x25,4	5,1	62,2x17,2	67,9x23,1	17,0	black	500	-
062070250002000	70x25x1-3	75,0x25,0	5,0	67,5x16,5	74,4x23,5	14,5	grey	1000	-
062070250003000	70x25x1-3	75,0x25,0	5,0	67,5x16,5	74,4x23,5	14,5	white	1000	1000
062070300001000	70x30	70,3x30,2	5,9	61,7x22,5	68,0x28,2	18,0	black	500	-

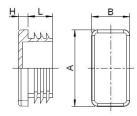
Please note that the product illustrations are exemplary images that could deviate from the ordered/delivered products.


All of the dimensions are in mm should nothing to the contrary be stated.

**PU = Packaging Unit, SW = Spanner opening, n.w. = not detachable, o. K. = excl. The head, o. B. = excl. The collar, m. R. = with the radius, MOQ = Minimum Order Quantity.

** MOQ: Parts with MOQ, set-up costs may apply.

Application: for rectangular tubes Material: polyethylene Standard-Colour: black





Order No.	Tube size	Head plate	Height	Shaft size	Dimension of ribs	Shaft length	Colour	PU*	MOQ**
		AxB	Н	d x b	d1 x b1	L			
062070300002000	70x30	70,3x30,2	5,9	61,7x22,5	68,0x28,2	18,0	grey	1000	-
062070300003000	70x30	70,3x30,2	5,9	61,7x22,5	68,0x28,2	18,0	white	1000	1000
062070350001000	70x35x1,5-3,5	69,7x34,7	5,0	60,5x25	67,3x32,1	14,2	black	500	-
062070350002000	70x35x1,5-3,5	69,7x34,7	5,0	60,5x25	67,3x32,1	14,2	grey	500	500
062070400001000	70x40	70,9x39,8	5,7	61,4x32,3	67,6x37,5	17,7	black	500	-
062070400002000	70x40	70,9x39,8	5,7	61,4x32,3	67,6x37,5	17,7	grey	500	500
062070400003000	70x40	70,9x39,8	5,7	61,4x23,3	67,6x37,5	17,7	white	500	500
062075250001000	75x25x1-3	75,0x25,0	5,0	67,5x16,5	74,4x23,5	14,5	black	600	-
062075500001000	75x50x0,8-2,5	74,5x49,5	5,0	65,5x40,0	72,2x47,5	15,0	black	300	-
062080200001000	80x20x1-2	80,5x20,3	5,0	74,0x13,0	78,1x18,2	18,2	black	500	-
062080200002000	80x20x1-2	80,5x20,3	5,0	74,0x13,0	78,1x18,2	18,2	grey	500	-
062080200003000	80x20x1-2	80,5x20,3	5,0	74,0x13,0	78,1x18,2	18,2	white	500	1000
062080250001000	80x25x1,5-3	80,4x25,3	5,0	74,0x18,7	79,0x23,0	18,0	black	500	500
062080250002000	80x25x1,5-3	80,4x25,3	5,0	74,0x18,7	79,0x23,0	18,0	grey	1000	1000
062080300001000	80x30x1-2	80,8x30,2	5,6	71,8x22,4	78,1x28,2	17,8	black	500	
062080300002000	80x30x1-2	80,8x30,2	5,6	71,8x22,4	78,1x28,2	17,8	grey	1000	-
062080300003000	80x30x1-2	80,8x30,2	5,6	71,8x22,4	78,1x28,2	17,8	white	1000	1000
062080400001000	80x40x1,5-2,5	80,0x40,2	5,0	70,1x33,0	77,3x37,8	18,4	black	500	-
062080400002000	80x40x1,5-2,5	80,0x40,2	5,0	70,1x33,0	77,3x37,8	18,4	grey	500	1000
062080400003000	80x40x1,5-2,5	80,0x40,2	5,0	70,1x33,0	77,3x37,8	18,4	white	500	1000
062120250001000	100x25x1,5-3	99,6x24,7	4,7	90,8x14,6	98,1x22,7	14,4	black	450	-
062120250002000	100x25x1,5-3	99,6x24,7	4,7	90,8x14,6	98,1x22,7	14,4	grey	450	450
062120250003000	100x25x1,5-3	99,6x24,7	4,7	90,8x14,6	98,1x22,7	14,4	white	450	450
062120300001000	120x30x1-2	122,7x30,6	4,7	114,9x22,2	119,8x26,5	20,1	black	250	-
062120300002000	120x30x1-2	122,7x30,6	4,7	114,9x22,2	119,8x26,5	20,1	grey	250	250
062160300001000	60x30x1-3	60,0x30,0	5,0	52,0x21,0	59,0x28,0	14,5	black	700	
062160300002000	60x30x1-3	60,0x30,0	5,0	52,0x21,0	59,2x28,0	14,5	trafficgrey	700	-
062160300003000	60x30x1-3	60,0x30,0	5,0	52,0x21,1	59,2x28,0	14,5	white	700	700
062210040001000	100x40x1,5-2	100,4x40,4	5,0	93,7x32,7	98,7x38,5	18,6	black	150	-
062210040002000	100x40x1,5-2	100,4x40,4	5,0	93,7x32,7	98,7x38,5	18,6	grey	300	600
062210040003000	100x40x1,5-2	100,4x40,4	5,0	93,7x32,7	98,7x38,5	18,6	white	300	600

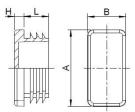
Please note that the product illustrations are exemplary images that could deviate from the ordered/delivered products.

All of the dimensions are in mm should nothing to the contrary be stated.

**PU = Packaging Unit, SW = Spanner opening, n.w. = not detachable, o. K. = excl. The head, o. B. = excl. The collar, m. R. = with the radius, MOQ = Minimum Order Quantity.

** MOQ: Parts with MOQ, set-up costs may apply.

Application: for rectangular tubes Material: polyethylene





Order No.	Tube size	Head plate	Height	Shaft size	Dimension of ribs	Shaft length	Colour	PU*	MOQ**
		AxB	Н	d x b	d1 x b1	L			
062210050001000	100x50x2-3	100,2x50,2	5,0	92,0x42,2	96,7x46,7	24,2	black	250	-
062210050002000	100x50x2-3	100,2x50,2	5,0	92,0x42,2	96,7x46,7	24,2	grey	250	500
062210050003000	100x50x2-3	100,2x50,2	5,0	92,0x42,2	96,7x46,7	42,2	white	250	500
062211030001000	110x30x2-4	109,7x29,9	5,0	99,7x19,0	107,0x27,3	14,5	black	325	-
062211030002000	110x30x2-4	109,7x29,9	5,0	99,7x19,0	107,0x27,3	14,5	grey	325	325
062212060001000	120x60x2-3	120,5x60,1	5,0	111,2x52,2	117,2x57,0	24,2	black	250	-
062212060002000	120x60x2-3	120,5x60,1	5,0	111,2x52,2	117,2x57,0	24,2	grey	250	500
062212060003000	120x60x2-3	120,5x60,1	5,0	111,2x52,2	117,2x57,0	24,0	white	250	500
062212080001000	120x80x2-3	120,4x80,2	5,0	111,8x71,6	116,7x 76,2	24,5	black	100	-
062212080002000	120x80x2-3	120,4x80,2	5,0	111,8x71,6	116,7x76,2	24,5	grey	100	300
062212080003000	120x80x2-3	120,4x80,2	5,0	111,8x71,6	116,7x76,2	24,5	white	100	300
062215030001000	150x30x1,5-3	150,0x30,0	6,0	138,7x15,5	150,5x26,5	21,5	black	175	-
062215030003000	150x30x1,5-3	150,0x30,0	6,0	138,7x15,5	150,5x26,5	21,5	white	175	175
062215050001000	150x50x2-4	149,8x49,8	6,0	132,7x31,3	148,2x47,0	27,4	black	200	-
062215050002000	150x50x2-4	149,8x49,8	6,0	132,7x31,3	148,2x47,0	27,4	grey	200	200
062215050003000	150x50x2-4	149,8x49,8	6,0	132,7x31,3	148,2x47,0	27,4	white	200	200
062260300001000	60x30x3-5	60,0x30,0	5,0	48,0x17,0	54,8x24,8	14,5	black	750	-
062260300002000	60x30x3,5	60,0x30,0	5,0	48,0x17,0	54,8x24,8	14,5	grey	750	750
062260300003000	60x30x3,5	60,0x30,0	5,0	48,0x17,0	54,8x24,8	14,5	white	750	750
062270500001000	70x50x2-4	70,0x50,0	5,0	60,4x39,4	67,1x47,3	14,5	black	350	-
062270500002000	70x50x2-4	70,0x50,0	5,0	60,0x39,4	67,1x47,3	14,5	grey	350	350
062270500003000	70x50x2-4	70,0x50,0	5,0	60,0x39,4	67,1x47,3	14,5	white	350	350
062280500001000	80x50x2-4	79,8x49,7	4,9	67,6x38,9	76,5x46,4	18,2-18,4	black	500	-
062280500002000	80x50x2-4	79,8x49,7	4,9	67,6x38,9	76,5x46,4	18,2-18,4	grey	500	1000
062280500003000	80x50x2-4	79,8x49,7	4,9	67,6x38,9	76,5x46,4	18,2-18,4	white	500	1000
062290500001000	90x50x2-4,5	89,9x49,9	6,0	76,0x36,0	86,7x46,8	21,5	black	200	-
062290500002000	90x50x2-4,5	89,9x49,9	6,0	76,0x36,0	86,7x46,8	21,5	grey	200	200
062310040001000	100x40x3-4	100,0x40,2	5,0	89,0x29,9	93,5x35,5	18,0	black	500	-
062310040001001	100x40x3-4	100,0x40,2	5,0	89,0x29,9	93,5x35,5	18,0	black	50	500
062310040002000	100x40x3-4	100,0x40,2	5,0	89,0x29,9	93,5x35,5	18,0	grey	500	500
062310040002001	100x40x3-4	100,0x4,2	5,0	89,0x29,9	93,5x35,5	18,0	grey	50	500


Please note that the product illustrations are exemplary images that could deviate from the ordered/delivered products.

All of the dimensions are in mm should nothing to the contrary be stated.

**PU = Packaging Unit, SW = Spanner opening, n.w. = not detachable, o. K. = excl. The head, o. B. = excl. The collar, m. R. = with the radius, MOQ = Minimum Order Quantity.

** MOQ: Parts with MOQ, set-up costs may apply.

Application: for rectangular tubes Material: polyethylene Standard-Colour: black





Order No.	Tube size	Head plate	Height	Shaft size	Dimension of ribs	Shaft length	Colour	PU*	MOQ**
		ΑxΒ	Н	d x b	d1 x b1	L			
062310040003000	100x40x3-4	100,0x4,2	5,0	89,0x29,9	93,5x35,5	18,0	white	500	500
062310060001000	100x60x2,5-4, 5	99,7x59,9	6,2	88,7x48,9	97,8x57,4	24,9	black	125	-
062310060002000	100x60x2,5-4, 5	99,7x59,9	6,2	88,7x48,9	97,2x57,4	24,9	grey	125	125
062310060003000	100x60x2,5-4, 5	99,7x59,9	6,2	88,7x48,9	97,2x57,4	24,9	white	125	125
062310080001000	100x80x3-5,5	100,6x80,4	6,0	85,5x65,5	96,0x75,9	24,5	black	100	-
062310080002000	100x80x3-5,5	100,6x80,4	6,0	85,5x65,5	96,0x75,9	24,5	grey	100	100
062310080003000	100x80x3-505	100,6x80,4	6,0	85,5x65,5	96,0x75,9	24,5	white	100	100
062311070001000	110x70x3-5	110,0x69,8	6,0	94,0x53,2	105,0x94,0	24,5	black	100	-
062312040001000	120x40x3	120,5x40,3	5,2	112,5x30,7	115,0x35,8	17,0	black	250	-
062312040002000	120x40x3	120,5x40,3	5,2	112,5x30,7	115,0x35,8	17,0	grey	250	500
062312040003000	120x40x3	120,5x40,3	5,2	112,5x30,7	115,0x35,8	17,0	white	250	500
062312050001000	120x50x3-5,5	119,4x49,8	6,0	104,0x34,0	114,5x44,5	21,7	black	150	-
062312050002000	120x50x3-5,5	119,4x49,8	6,0	104,0x34,0	114,5x44,5	21,7	grey	150	150
062312050003000	120x50x3-5,5	119,4x49,8	6,0	104,0x34,0	114,5x44,5	21,7	white	150	150
062312060001000	120x60x3	121,3x61,0	5,1	110,4x49,3	112,1x52,1	18,7	black	25	-
062312060003000	120x60x3	121,3x61,0	5,1	110,4x49,3	112,1x52,1	18,7	white	25	50
062312070001000	125x75x2-5	125,5x75,2	6,0	111,4x60,6	123,3x72,0	24,5	black	75	-
062312080001000	120x80x2-5,5	119,6x79,7	6,0	106,6x65,6	117,4x77,0	24,5	black	75	-
062312080002000	120x80x2-5,5	119,6x79,7	6,0	106,6x65,6	117,4x77,0	24,5	grey	75	-
062312100001000	120x100x3,5-6	120,5x100,3	6,0	103,8x84,2	114,3x 94,1	24,0	black	60	-
062312100002000	120x100x3,5-6	120,5x100,3	6,0	103,8x84,2	114,3x94,1	24,0	grey	60	60
062330200001000	30x20x3	30,0x20,1	4,8	23,4x13,6	27,7x17,9	13,5	black	1000	1000
062330200002000	30x20x3	30,0x20,1	4,8	23,4x13,6	27,7x17,9	13,5	grey	1000	1000
062330200003000	30x20x3	30,0x20,1	4,8	23,4x13,6	27,7x17,9	13,5	white	1000	1000
062330250001000	30x25x0,8-3	29,9 x 24,8	5,0	22,0 x 17,1	29,0 x 24,0	11,5	black	2000	-
062340200001000	40x20x3	40,0x20,0	5,0	31,0x11,0	37,0x17,0	13,0	black	1000	-
062340200002000	40x20x3	40,0x20,0	5,0	31,0x11,0	37,0x17,0	13,0	grey	1000	-
062340200003000	40x20x3	40,0x20,0	5,0	31,0x11,0	37,0x17,0	13,0	white	1000	2000
062340300001000	40x30x3	40,0x30,0	5,0	31,5x21,5	37,0x27,0	13,0	black	2000	-
062340300001001	40x30x3	40,0x30,0	5,0	31,5x21,5	37,0x27,0	13,0	black	250	-
062340300002000	40x30x3	40,0x30,0	5,0	31,5x21,5	37,5x27,0	13,0	grey	2000	-

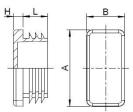
Please note that the product illustrations are exemplary images that could deviate from the ordered/delivered products.


All of the dimensions are in mm should nothing to the contrary be stated.

**PU = Packaging Unit, SW = Spanner opening, n.w. = not detachable, o. K. = excl. The head, o. B. = excl. The collar, m. R. = with the radius, MOQ = Minimum Order Quantity.

** MOQ: Parts with MOQ, set-up costs may apply.

Application: for rectangular tubes Material: polyethylene





Order No.	Tube size	Head plate	Height	Shaft size	Dimension of ribs	Shaft length	Colour	PU*	MOQ**
		AxB	Н	d x b	d1 x b1	L			
062340300003000	40x30x3	40,0x30,0	5,0	31,5x21,5	37,5x27,0	13,0	white	2000	2000
062350200001000	50x20x3	50,2x20,3	4,8	42,0x12,0	45,0x15,0	13,6	black	500	1500
062350200002000	50x20x3	50,2x20,3	4,8	42,0x12,0	45,0x15,0	13,6	grey	500	1500
062350300001000	50x30x3	50,7x30,4	4,9	42,5x22,2	47,2x26,9	13,9	black	1000	-
062350300002000	50x30x3	50,7x30,4	4,9	42,5x22,2	47,2x26,9	13,9	grey	1000	-
062350300003000	50x30x3	50,7x30,4	4,9	42,5x22,2	47,2x26,9	13,9	white	1000	1000
062350400001000	50x40x3-4	50,0x40,8	5,0	40,3x30,3	43,7x34,1	14,7	black	1000	-
062350400002000	50x40x3	50,0x40,8	5,0	43,3x30,3	43,7x34,1	14,7	grey	1000	2000
062360300001000	60x30x3	60,3x30,1	5,4	52,1x22,0	55,8x25,9	14,5	black	100	-
062360300002000	60x30x3	60,3x30,1	5,4	52,1x22,0	55,8x25,9	14,9	grey	100	-
062360300003000	60x30x3	60,3x30,1	5,4	52,1x22,0	55,8x25,9	14,9	white	100	-
062360400001000	60x40x1-3	60,0x40,0	4,8	53,5x32,5	58,9x37,7	14,0	black	500	-
062360400002000	60x40x1-3	60,0x40,0	4,8	53,5x32,5	58,9x37,7	14,0	trafficgrey	500	500
062360400003000	60x40x1-3	60,0x40,0	4,8	53,5x32,5	58,9x37,7	14,0	white	500	500
062360500001000	60x50x1,5-3,5	60,1x50,0	5,0	51,2x41,0	58,2x47,9	14,5	black	400	-
062360500002000	60x50x1,5-3,5	60,1x50,0	5,0	51,2x41,0	58,2x47,9	14,5	grey	400	400
062380300001000	80x30x2,5	80,8x30,2	5,6	69,0x29,0	77,0x27,0	17,8	black	500	-
062380300002000	80x30x2,5	80,8x30,2	5,6	69,0x29,0	77,0x27,0	17,8	grey	500	500
062380300003000	80x30x2,5	80,8x30,2	5,6	69,0x29,0	77,0x27,0	17,8	white	500	500
062380400001000	80x40x1-3	80,7x40,4	4,8	72,5x32,0	79,3x38,6	14,5	black	350	-
062380400002000	80x40x1-3	80,7x40,4	4,8	72,5x32,0	79,3x38,6	14,5	grey	350	350
062380400003000	80x40x1-3	80,7x40,4	4,8	72,5x32,0	79,3x38,6	14,5	white	350	350
062380600001000	80x60x1,5-3,5	79,6x59,7	4,9	69,1x49,0	78,0x57,2	24,2	black	150	-
062380600002000	80x60x1,5-3,5	79,6x59,7	4,9	69,1x49,0	78,0x57,2	24,2	grey	150	150
062380600003000	80x60x1,5-3,5	79,6x59,7	4,9	69,1x49,0	78,0x57,2	24,2	white	150	150
062390700001000	90x70x3-5,5	90,3x69,7	6,0	74,0x53,0	84,9x63,9	21,5	black	125	-
062410050001000	100x50x3,2-5	99,3x49,5	6,3	82,6x33,1	94,1x44,5	23,6	black	400	-
062410050002000	100x50x3,2-5	99,3x49,5	6,3	82,6x33,1	94,1x44,5	23,6	grey	400	-
062410050003000	100x50x3,2-5	99,3x49,5	6,3	82,6x33,1	94,1x44,5	23,6	white	400	400
062411060001000	110x60x3,5-5, 5	110,0x60,0	6,0	94,0x41,8	104,1x52,6	24,5	black	125	-
062411060002000	110x60x3,5-5, 5	110,0x60,0	6,0	94,0x41,8	104,1x52,6	24,5	grey	125	125


Please note that the product illustrations are exemplary images that could deviate from the ordered/delivered products.


All of the dimensions are in mm should nothing to the contrary be stated.

**PU = Packaging Unit, SW = Spanner opening, n.w. = not detachable, o. K. = excl. The head, o. B. = excl. The collar, m. R. = with the radius, MOQ = Minimum Order Quantity.

** MOQ: Parts with MOQ, set-up costs may apply.

Application: for rectangular tubes Material: polyethylene





Order No.	Tube size	Head plate	Height	Shaft size	Dimension of ribs	Shaft length	Colour	PU*	MOQ**
		AxB	Н	d x b	d1 x b1	L			
062411060003000	110x60x3,5-5, 5	110,0x60,0	6,0	94,0x41,8	104,1x52,6	24,5	white	125	125
062412060001000	120x60x4	120,5x60,4	5,2	110,0x50,4	115,0x55,2	18,0	black	25	-
062412060002000	120x60x4	120,5x60,4	5,2	110,0x50,4	115,0x55,2	18,0	grey	25	-
062412060003000	120x60x4	120,5x60,4	5,2	110,0x50,4	115,0x55,2	18,0	white	25	300
062414080001000	140x80x4	140,2x80,3	5,6	129,5x69,6	134,2x 74,3	19,2	black	25	-
062414080002000	140x80x4	140,2x80,3	5,6	129,5x69,6	134,2x74,3	19,2	grey	25	25
062414080003000	140x80x4	140,2x80,3	5,6	129,5x69,6	134,2x74,3	19,2	white	25	25
062415050001000	150x50x4-7	150,0x50,0	6,0	133,3x30,3	145,5x41,3	21,5	black	100	-
062415050002000	150x50x4-7	150,0x50,0	6,0	133,3x30,3	145,5x41,3	21,5	grey	100	-
062415060001000	150x60x2,5-5	150,0x60,0	6,0	135,8x44,7	146,4x54,5	21,5	black	90	-
062415060002000	150x60x2,5-5	150,0x60,0	6,0	135,8x44,7	146,4x54,5	21,5	grey	90	-
062415060003000	150x60x2,5-5	150,0x60,0	6,0	135,8x44,7	146,4x54,5	21,5	white	90	90
062415070001000	150x75x2,5-5, 5	150,0x75,0	6,0	135,5x59,5	146,1x70,1	21,5	black	75	-
062416050001000	160x50x2,5-5, 5	160,0x50,0	6,0	145,3x33,1	156,2x44,0	21,5	black	100	-
062416060001000	160x60x2,5-5	160,0x60,0	6,0	145,4x43,4	156,5x54,1	21,5	black	80	-
062416060003000	160x60x2,5-5	160,0x60,0	6,0	145,4x43,4	156,5x54,1	21,5	white	80	80
062416080001000	160x80x3-5,5	160,0x80,0	6,0	146,1x63,8	156,8x75,0	24,5	black	50	-
062416080002000	160x80x3-5,5	160,0x80,0	6,0	146,1x63,8	156,8x75,0	24,5	grey	50	-
062416080003000	160x80x3-5,5	160,0x80,0	6,0	146,1x63,8	156,8x75,0	24,5	white	50	50
062450300001000	50x30x3-5	49,8 x 29,9	5,0	37,9 x 17,9	44,7 x 25,0	14,5	black	800	-
062450300002000	50x30x3-5	49,8x29,9	5,0	37,9x17,9	44,7x25,0	14,5	grey	800	-
062470400001000	70x40x4	70,8x40,1	5,7	60,9x31,3	65,9x35,9	17,9	black	500	-
062470400002000	70x40x4	70,8x40,1	5,7	60,9x31,3	65,9x35,9	17,9	grey	500	500
062480400001000	80x40x4	79,2x39,9	5,0	69,3x29,3	73,8x33,6	18,1	black	500	-
062480400002000	80x40x4	79,2x39,9	5,0	69,3x29,3	73,8x33,6	18,1	grey	500	500
062480400003000	80x40x4	79,2x39,9	5,0	5,0	73,8x33,6	18,1	white	500	1000
062480500001000	80x50x4	80,4x50,3	5,0	68,4x39,4	76,9x46,7	24,3	black	50	-
062480500002000	80x50x4	80,4x50,3	5,0	68,4x39,4	76,9x46,7	24,3	grey	50	-
062480600001000	80x60x4-6	80,0x60,0	5,0	62,8x42,2	73,6x53,1	24,0	black	175	-
062480600002000	80x60x4-6	80,0x60,0	5,0	62,8x42,2	73,6x53,1	24,0	grey	175	-
062480600003000	80x60x4-6	80,0x60,0	5,0	62,8x42,2	73,6x53,1	24,0	white	175	175

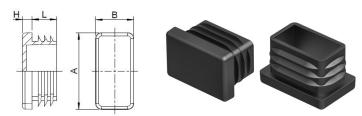
Please note that the product illustrations are exemplary images that could deviate from the ordered/delivered products.

All of the dimensions are in mm should nothing to the contrary be stated.

**PU = Packaging Unit, SW = Spanner opening, n.w. = not detachable, o. K. = excl. The head, o. B. = excl. The collar, m. R. = with the radius, MOQ = Minimum Order Quantity.

** MOQ: Parts with MOQ, set-up costs may apply.

Application: for rectangular tubes Material: polyethylene



Order No.	Tube size	Head plate	Height	Shaft size	Dimension of ribs	Shaft length	Colour	PU*	MOQ**
		AxB	н	d x b	d1 x b1	L			
062510050001000	100x50x5	99,4x49,6	6,0	82,6x32,8	94,6x44,4	24,5	black	25	-
062512060001000	120x60x5	119,7x60,3	5,0	110,2x49,9	113,5x 53,7	17,5	black	25	-
062580400001000	80x40x3-5	80,0x40,0	5,0	67,5x27,0	74,8x35,0	14,5	black	350	-
062580600001000	80x60x5	80,0x59,9	5,2	66,9x48,1	70,3x51,7	18,2	black	50	-
062580600002000	80x60x5	80,0x59,9	5,2	66,9x48,1	70,3x51,7	18,2	grey	50	-

FF

Glides with felt slide base

Application: for rectangular tubes

Material: PE Standard-Colour: black





Order No.	Tube size	Head plate	Height	Shaft size	Dimension of ribs	Shaft length	Colour	PU*	MOQ**
		ΑxΒ	Н	d x b	d1 x b1	L			
062020150001/FI	20x15	20,1x15,0	5,0	15,5x10,7	18,9x13,9	11,3	black	1000	-
062025150001/FI	25x15	25,1x15,0	4,9	19,6x10,4	23,9x14,3	11,8	black	1000	-
062025200001/FI	25x20	25,2x20,3	4,7	20,5x15,6	24,0x19,1	14,4	black	1000	2000
062030100001/FI	30x10	30,1x10,3	5,0	25,6x6,2	28,1x8,8	12,7	black	1000	4000
062030150001/FI	30x15	30,0x15,0	5,0	25,5x10,5	28,0x13,0	12,0	black	500	-
062030200001/FI	30x20	30,0x20,0	5,0	25,0x14,9	28,5x18,5	14,0	black	1000	7000
062035150001/FI	35x15	35,1x15,2	4,9	30,3x9,7	33,1x13,1	12,3	black	1000	2000
062035200001/FI	35x20	35,0x20,0	5,0	28,5x13,5	33,5x18,5	13,0	black	500	1000
062040100001/FI	40x10	40,0x10,0	5,0	34,0x5,0	37,5x7,5	11,0	black	1000	1000
062040150001/FI	40x15	39,9x15,1	5,0	35,4x10,3	38,7x13,4	11,7	black	500	2000
062040200001/FI	40x20	40,0x20,0	4,6	35,1x14,8	38,2x17,9	13,9	black	500	5500

Decorative inserts

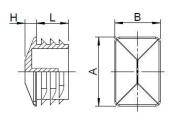
Application: for rectangular tubes

Additional Info: Attention! Please consider that not all

glides have the same clamping ribs form

Material: polyethylene Standard-Colour: black, grey









Order No.	Tube size	For tube wall thickness	Head plate	Height	Shaft	Dimension of ribs	Shaft length	Colour	PU*	MOQ**
			AxB	Н	d x b	d1 x b1	L			
062525150001000	25x15	1-2	25,0x15,0	5,0	19,5x10,5	23,5x13,5	12,0	black	1000	4000
062525150002000	25x15	1-2	25,0x15,0	5,0	19,5x10,5	23,5x13,5	12,0	grey	1000	4000
062530100001000	30x10	1-2	30,0x10,0	5,0	25,9x6,0	29,0x9,0	12,0	black	5000	5000
062530100002000	30x10	1-2	30,0x10,0	5,0	25,9x6,0	29,0x9,0	12,0	grey	5000	5000
062530150001000	30x15	1,5-2	30,0x15,0	5,0	25,5x10,5	28,0x13,0	12,0	black	5000	5000
062530150002000	30x15	1,5-2	30,0x15,0	5,0	25,5x10,5	28,0x13,0	12,0	grey	5000	5000
062530150002001	30x15	1,5-2	30,0x15,0	5,0	25,5x10,5	28,0x13,0	12,0	grey	1000	5000
062530200001000	30x20	1,5-2	30,0x20,0	5,0	25,0x15,0	28,2x18,1	14,0	black	2500	2500
062530200001001	30x20	1,5-2	30,0x20,0	5,0	25,0x15,0	28,2x18,1	14,0	black	500	2500
062530200002000	30x20	1,5-2	30,0x20,0	5,0	25,0x15,0	28,2x18,1	14,0	grey	2500	2500
062540150001000	40x15	1-2	40,0x15,0	5,0	35,7x10,5	38,9x13,4	12,0	black	1000	4000
062540200001000	40x20	1-2	40,0x20,0	5,0	35,5x15,0	38,5x18,5	14,0	black	3000	-
062540200001001	40x20	1-2	40,0x20,0	5,0	35,5x15,0	38,5x18,5	14,0	black	250	3000
062540200002000	40x20	1-2	40,0x20,0	5,0	35,5x15,0	38,5x18,5	14,0	grey	3000	3000
062540200002001	40x20	1-2	40,0x20,0	5,0	35,5x15,0	38,5x18,5	14,0	grey	250	3000
062540300001000	40x30	1,5-2	40,0x30,0	5,0	35,5x25,3	38,0x28,0	13,0	black	1000	2000
062540300002000	40x30	1,5-2	40,0x30,0	5,0	35,5x25,3	38,0x28,0	13,0	grey	1000	2000
062550200001000	50x20	1,5-2	50,0x20,0	5,0	45,5x15,0	48,0x18,0	13,0	black	2000	2000
062550200001001	50x20	1,5-2	50,0x20,0	5,0	45,5x15,0	48,0x18,0	13,0	black	500	2000
062550200002000	50x20	1,5-2	50,0x20,0	5,0	45,5x15,0	48,0x18,0	13,0	grey	2000	2000
062550300001000	50x30	1,5-2	50,0x30,0	5,0	45,0x25,0	48,0x28,0	13,0	black	1000	-
062550300002000	50x30	1,5-2	50,0x30,0	5,0	45,0x25,0	48,0x28,0	13,0	grey	1000	1000
062550400001000	50x40	1-2	50,0x40,0	5,0	43,0x33,0	48,5x38,5	12,0	black	1000	1000
062550400002000	50x40	1-2	50,0x40,0	5,0	43,0x33,0	48,5x38,5	12,0	grey	1000	1000
062560200001000	60x20	1,5-2	60,0x20,0	5,0	54,0x14,0	58,0x18,0	14,0	black	1000	-
062560200002000	60x20	1,5-2	60,0x20,0	5,0	54,0x14,0	58,0x18,0	14,0	grey	1000	2000
062560300001000	60x30	1,5-2	60,0x30,0	5,0	54,0x24,0	57,5x27,5	14,0	black	1000	-
062560300002000	60x30	1,5-2	60,0x30,0	5,0	54,0x24,0	57,5x27,5	14,0	grey	1000	-
062560400001000	60x40	1,5-2,5	60,0x40,0	5,0	52,0x32,0	58,0x38,0	14,0	black	500	-
062560400002000	60x40	1,5-2,5	60,0x40,0	5,0	52,0x32,0	58,0x38,0	14,0	grey	500	1500

Please note that the product illustrations are exemplary images that could deviate from the ordered/delivered products.

All of the dimensions are in mm should nothing to the contrary be stated.

**PU = Packaging Unit, SW = Spanner opening, n.w. = not detachable, o. K. = excl. The head, o. B. = excl. The collar, m. R. = with the radius, MOQ = Minimum Order Quantity.

** MOQ: Parts with MOQ, set-up costs may apply.



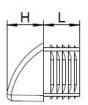
Application: for rectangular tubes

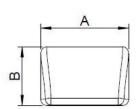
Additional Info: Attention! Please consider that not all

glides have the same clamping ribs form

Material: polyethylene









Order No.	Tube size	Height	Shaft size	Shaft length	Dimension of ribs	Colour	PU*	MOQ**
	AxB	H	d x b	L	d1 x b1			
062830200001000	30x20x1,5-2	25,0	23,0x13,0	25,0	27,6x17,6	black	500	1000
062840250001000	40x25x1,5-2	25,0	33,0x18,0	25,0	38,4x22,9	black	1000	1000
062850250001000	50x25x1,5-2	25,0	43,0 x 18,0	25,0	47,0 x 22,0	black	500	1000
062850300001000	50x30x1,5-2	25,0	43,0x23,0	25,0	48,3x28,1	black	500	-
062860200001000	60x20x1,5-2	25,0	53,0 x 13,0	25,0	57,0 x 17,0	black	500	1000
062860300001000	60x30x1,5-2	25,0	53,0 x 23,0	25,0	57,0 x 27,0	black	500	-
062860400001000	60x40x1,5-2	25,0	53,0 x 33,0	25,0	57,0 x 37,0	black	250	750

FO



Inserts for oval tubes

Application: for oval tubes

Additional Info: optionally available with welded felt.

Attention! Please consider that not all glides have the same clamping ribs form

Material: polyethylene black Standard-Colour:



Order No.	For flat oval tube	Head plate	Height	Shaft dimension	Shaft length	Dimension of ribs	Colour	PU*	MOQ**
		AxB	Н	d x b	L	d1 x b1			
063020100001000	20x10	20,5x10,0	3,0	13,2x3,2	10,5	18,0x8,1	black	10000	10000
063020100001001	20x10	20,5x10,0	3,0	13,2x3,2	10,5	18,0x8,1	black	1000	10000
063020100002000	20x10	20,5x10,0	3,0	13,2x3,2	10,5	18,0x8,1	grey	10000	10000
063020100003000	20x10	20,5x10,0	3,0	13,2x3,2	10,5	18,0x8,1	white	10000	10000
063030150001000	30x15	30,0x15,0	2,9	24,08x8,9	16,0	27,4x12,5	black	5000	-
063030150001001	30x15	30,0x15,0	2,9	24,0x8,9	16,0	27,4x12,5	black	500	5000
063030150002000	30x15	30,0x15,0	2,9	24,08x8,9	16,0	27,4x12,5	grey	5000	5000
063030150003000	30x15	30,0x15,0	2,9	24,08x8,9	16,0	27,4x12,5	white	5000	-
063030150003001	30x15	30,0x15,0	2,9	24,08x8,9	16,0	27,4x12,5	white	500	5000
063030200001000	30x20x1-2	30,0x20,0	3,9	25,0x15,0	11,9	28,6x18,6	black	1000	3000
063030200002000	30x20x1-2	30,0x20,0	3,9	25,0x15,0	11,9	28,6x18,6	grey	1000	4000
063030200003000	30x20x1-2	30,0x20,0	3,9	25,0x15,0	11,9	28,6x18,6	white	1000	4000
063035150001000	35x15x1,2-2 ,5	35,0x14,9	4,9	27,3x7,8	11,7	33,9x14,1	black	1000	3000
063035150002000	35x15x1,2-2 ,5	35,0x14,9	4,9	27,3x7,8	11,7	33,9x14,1	grey	5000	5000
063035150003000	35x15x1,2-2 ,5	35,0x14,9	4,9	27,3x7,8	11,7	33,9x14,1	white	5000	5000
063035200001000	35x20	35,1x19,9	5,3	29,5x14,2	11,9	33,1x17,9	black	5000	-
063035200001001	35x20	35,1x19,9	5,3	29,5x14,2	11,9	33,1x17,9	black	500	5000
063035200002000	35x20	35,1x19,9	5,3	29,5x14,2	11,9	33,1x17,9	grey	5000	5000
063035200003000	35x20	35,1x19,9	5,3	29,5x14,2	11,9	33,1x17,9	white	5000	5000
063038200001000	38x20	38,1x19,9	4,9	32,6x13,9	11,3	37,4x18,7	black	4000	-
063038200001001	38x20	38,1x19,9	4,9	32,6x13,9	11,3	37,4x18,7	black	500	4000
063038200002000	38x20	38,1x19,9	4,9	32,6x13,9	11,3	37,4x18,7	grey	4000	4000
063038200003000	38x20	38,1x19,9	4,9	32,6x13,9	11,3	37,4x18,7	white	4000	4000
063040200001000	40x20	40,0x20,0	4,8	34,0x14,0	11,5	38,5x18,5	black	1000	-
063040200002000	40x20	40,0x20,0	4,8	34,0x14,0	11,5	38,5x18,5	grey	1000	3000
063040200003000	40x20	40,0x20,0	4,8	34,0x14,0	11,5	38,5x18,5	white	1000	3000
063048200001000	48x20	48,0x20,0	4,8	42,0x14,0	11,5	46,5x18,5	black	1000	3000
063048200002000	48x20	48,0x20,0	4,8	42,0x14,0	11,5	46,5x18,5	grey	1000	3000
063048200003000	48x20	48,0x20,0	4,8	42,0x14,0	11,5	46,5x18,5	white	1000	3000
063050200001000	50x20	50,0x20,0	4,8	44,0x14,0	11,5	48,8x18,5	black	1000	-
063050200002000	50x20	50,0x20,0	4,8	44,0x14,0	11,5	48,8x18,5	grey	1000	3000

Please note that the product illustrations are exemplary images that could deviate from the ordered/delivered products.

All of the dimensions are in mm should nothing to the contrary be stated.

**PU = Packaging Unit, SW = Spanner opening, n.w. = not detachable, o. K. = excl. The head, o. B. = excl. The collar, m. R. = with the radius, MOQ = Minimum Order Quantity.

** MOQ: Parts with MOQ, set-up costs may apply.

Inserts for oval tubes

Application: for oval tubes Material: polyethylene Standard-Colour: black

FO



Order No.	For flat oval tube	Head plate	Height	Shaft dimension	Shaft length	Dimension of ribs	Colour	PU*	MOQ**
		AxB	Н	d x b	L	d1 x b1			
063050200003000	50x20	50,0x20,0	4,8	44,0x14,0	11,5	48,8x18,5	white	1000	3000
063050250001000	50x25	49,7x24,7	5,0	42,2x16,2	11,8	48,9x23,3	black	1000	2000
063050250002000	50x25	49,7x24,7	5,0	42,2x16,2	11,8	48,9x23,3	grey	1000	2000
063050250003000	50x25	49,7x24,7	5,0	42,2x16,2	11,8	48,9x23,3	white	1000	2000
063050300001000	50x30	49,8x27,8	5,0	42,3x21,1	11,5	49,0x27,9	black	1000	1000
063060200001000	60x20	59,5x20,2	4,9	53,9x13,8	13,8	58,8x18,8	black	1000	2000
063060200002000	60x20	59,5x20,2	4,9	53,9x13,8	13,8	58,8x18,8	grey	1000	2000
063060200003000	60x20	59,5x20,2	4,9	53,9x13,8	13,8	58,8x18,8	white	1000	2000
063060300001000	60x30	60,0x30,3	4,7	54,0x24,5	13,5	57,8x28,1	black	1000	-
063060300001001	60x30	60,0x30,3	4,7	54,0x24,5	13,5	57,8x28,1	black	100	1000
063060300002000	60x30	60,0x30,3	4,7	54,0x24,5	13,5	57,8x28,1	grey	1000	2000
063060300003000	60x30	60,0x30,3	4,7	54,0x24,5	13,5	57,8x28,1	white	1000	2000
063080250001000	80x25x1,2-2 ,5	80,0x25,0	5,0	71,6x15,5	14,5	78,4x22,9	black	650	650
063225120001000	25x12	25,0x12,0	3,0	17,2x5,0	10,5	22,0x10,0	black	5000	-
063225120001001	25x12	25,0x12,0	3,0	17,2x5,0	10,5	22,0x10,0	black	1000	5000
063225120002000	25x12	25,0x12,0	3,0	17,2x5,0	10,5	22,0x10,0	grey	5000	5000
063225120003000	25x12	25,0x12,0	3,0	17,2x5,0	10,5	22,0x10,0	white	5000	5000
063330150001000	30x15x1,5-2 ,5	29,6x15,3	2,9	23,6x8,8	9,7	26,4x11,3	black	5000	-
063330150001001	30x15x1,5-2 ,5	29,6x15,3	2,9	23,6x8,8	9,7	26,4x11,3	black	1000	5000
063330150002000	30x15x1,5-2 ,5	29,6x15,3	2,9	23,6x8,8	9,7	26,4x11,3	grey	5000	5000
063330150003000	30x15x1,5-2 ,5	29,6x15,3	2,9	23,6x8,8	9,7	26,4x11,3	white	5000	5000
063340200001000	40x20x2,5	39,9x20,2	3,1	33,3x13,1	11,8	36,4x16,7	black	1000	1000
063340200002000	40x20x2,5	39,9x20,2	3,1	33,3x13,1	11,8	36,4x16,7	grey	1000	1000
063340200003000	40x20x2,5	39,9x20,2	3,1	33,3x13,1	11,8	36,4x16,7	white	1000	1000

Please note that the product illustrations are exemplary images that could deviate from the ordered/delivered products.

All of the dimensions are in mm should nothing to the contrary be stated.

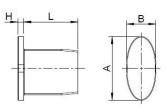
**PU = Packaging Unit, SW = Spanner opening, n.w. = not detachable, o. K. = excl. The head, o. B. = excl. The collar, m. R. = with the radius, MOQ = Minimum Order Quantity.

** MOQ: Parts with MOQ, set-up costs may apply.

Inserts with stopper (without ribs)

Application: for oval tubes Material: polyethylene Standard-Colour: black







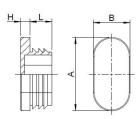


Order No.	Head plate	Height	Shaft size	Shaft length	Colour	PU*	MOQ**
	AxB	Н	d x b	L			
063635200001000	42,0x21,0	4,2	31,0x5,5	36,5	black	100	1000

Inserts with stopper (and ribs) for oval tubes

Application: for oval tubes Material: polyethylene Standard-Colour: black









Order No.	Head plate	Height	Shaft size	Shaft length	Rib size	Colour	PU*	MOQ**
	ΑxB	Н	d x b	L	d1 x b1			
063630150001000	35,0x15,0	3,2	25,5x10,5	11,8	27,6x13,6	black	1000	5000

Decorative inserts for oval tubes

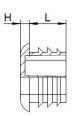
for oval tubes Application:

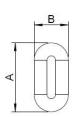
Additional Info: Attention! Please consider that not all

glides have the same clamping ribs form

Material: polyethylene











Order No.	For flat oval tube	Head	Height	Shaft dimension	Shaft length	Dimension of ribs	Colour	PU*	MOQ**
		AxB	Н	d x b	L	d1 x b1			
630030150001000	30x15x1,5-2	30,0x15,0	4,0	24,0x9,0	16,0	27,5x12,5	black	5000	-
630030150002000	30x15x1,5-2	30,0x15,0	4,0	24,0x9,0	16,0	27,5x12,5	grey	5000	5000
630035150001000	35x15x1,5-2	35,0x15,0	4,5	27,5x8,0	12,0	33,5x13,9	black	1000	-
630038200001000	38x20x1,5-2	38,0x20,0	4,5	32,5x14,2	12,0	37,5x19,2	black	1000	4000
630038200003000	38x20x1,5-2	38,0x20,0	4,5	32,5x14,2	12,0	37,5x19,2	white	1000	4000
630040200001000	40x20x1,5-2	40,0x20,0	5,0	34,0x14,0	12,0	39,0x18,5	black	2000	-
630040200003000	40x20x1,5-2	40,0x20,0	5,0	34,0x14,0	12,0	39,0x18,5	white	2000	4000
630050200001000	50x20x1,5-2	50,0x20,0	5,0	44,0x14,0	12,0	49,0x18,7	black	2000	-
630050200001001	50x20x1,5-2	50,0x20,0	5,0	44,0x14,0	12,0	49,0x18,7	black	500	2000
630050200003000	50x20x1,5-2	50,0x20,0	5,0	44,0x14,0	12,0	49,0x18,7	white	1000	3000
630060300001000	60x30x1,5-2	60,0x30,0	8,0	54,5x24,0	13,5	58,1x28,1	black	1000	-
630060300001001	60x30x1,5-2	60,0x30,0	8,0	54,5x24,0	13,5	58,1x28,1	black	100	1000
630060300002000	60x30x1,5-2	60,0x30,0	8,0	54,5x24,0	13,5	58,1x28,1	grey	1000	2000

Angled glides for oval tubes

Application: for oval tubes

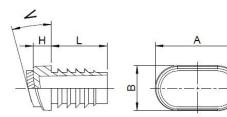
Additional Info: optionally available with welded felt.

Attention! Please consider that not all glides have the same clamping ribs form

Material: polyethylene

black Standard-Colour:









Order No.	For flat oval tube	Height	Shaft size	Shaft length	Dimension of ribs	Angle	Colour	PU*	MOQ**
	ΑxΒ	Н	d x b	L	d1 x b1	W			
063830150001000	30x15	6,0	24,0x9,0	25,0	27,7x12,4	0-20°	black	1500	-
063830150002000	30x15	6,0	24,0x9,0	25,0	27,7x12,4	0-20°	grey	1500	1500
063838200001000	38x20	8,0	32,0x14,0	25,0	35,7x17,4	0-20°	black	1000	2000
063838200002000	38x20	8,0	32,0x14,0	25,0	35,7x17,4	0-20°	grey	1000	2000
063840200001000	40x20	8,0	34,0x14,0	25,0	37,7x17,4	0-20°	black	1000	-
063840200002000	40x20	8,0	34,0x14,0	25,0	37,7x17,4	0-20°	grey	1000	2000
063840200003000	40x20	8,0	34,0x14,0	25,0	37,7x17,4	0-20°	white	1000	2000
063848200001000	48x20	8,0	42,0x14,0	25,0	45,7x17,4	0-20°	black	500	1500
064830150001000	30x15 mit Filz	9,0	24,0x9,0	25,0	27,7x12,4	0-20°	black	500	-
064838200001000	38x20 mit Filz	11,0	32,0x14,0	25,0	35,7x17,4	0-20°	black	100	2000
064840200001000	40x20 mit Filz	11,0	34,0x14,0	25,0	37,7x17,4	0-20°	black	100	-



Caps

For round, rectangular, square, oval, elliptical tubes, and wires.













Page: 71

Page: 73

Page: 74

Page: 75

e: 75 Page: 76

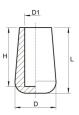
Page: 77

: 77 Page: 78

Caps for round tubes

Application: for round tubes Material: Polyethylene Standard-Colour: black, white









Order No.	Article	Head Ø	Inside Ø	Length	Height	Colour	PU*	MOQ**
		D	D1	L	Н			
050000030001000	A 3	5,5	2,9	8,8	7,9	black	10000	-
050000030003001	A 3	5,5	2,9	8,8	7,9	white	1000	10000
050000040001001	A 4	5,5	3,9	8,8	8,0	black	1000	25000
050000040003001	A 4	5,5	3,9	8,8	8,0	white	1000	25000
050000050001000	A 5	7,5	5,0	8,0	6,7	black	10000	-
050000050003000	A 5	7,5	5,0	8,0	6,7	white	10000	10000
050000060001001	A 6	7,5	5,9	12,0	9,5	black	1000	-
050000060003001	A 6	7,5	5,9	12,0	9,5	white	2500	20000
050006500001001	A 6,5	9,1	6,4	10,7	8,0	black	1000	10000
050006500003001	A 6,5	9,1	6,4	10,7	8,0	white	1000	10000
050000070001000	A 7	9,1	6,9	10,7	8,0	black	10000	-
050000070003001	A 7	9,1	6,9	10,7	8,0	white	1000	10000
050000080001000	A 8	11,5	7,9	13,0	11,4	black	10000	-
050000080003000	A 8	11,5	7,9	13,0	11,4	white	10000	10000
050000100001000	A 10	13,4	9,7	14,6	12,1	black	5000	-
050000100003000	A 10	13,4	9,7	14,6	12,1	white	10000	10000
050000110001000	A 11	15,5	10,9	16,0	13,2	black	10000	-
050000110003000	A 11	15,5	10,9	16,0	13,2	white	10000	10000
050000120001000	A 12	15,5	11,9	16,2	12,9	black	10000	-
050000120003000	A 12	15,5	11,9	16,2	12,9	white	10000	10000
050000130001000	A 13	16,5	12,9	18,0	14,0	black	10000	-
050000130003000	A 13	16,5	12,9	18,0	14,0	white	10000	10000
050000140003000	A 14	17,0	13,7	16,0	13,2	white	5000	5000
050000140001000	A 14	17,0	13,7	16,0	13,2	black	5000	-
050000160003000	A 16	19,7	15,9	21,2	17,0	white	5000	5000
050000160001000	A 16	19,7	15,9	21,2	17,0	black	5000	-
050001180001000	A 18	22,0	17,5	26,1	24,4	black	2500	2500
050000190003001	A 19	22,3	18,8	23,2	9,2	white	1000	5000
050000190001000	A 19	22,3	18,8	23,2	9,2	black	5000	-
050000200003000	A 20	24,2	19,8	23,3	18,9	white	5000	-
050000200001000	A 20	24,2	19,8	23,3	18,9	black	5000	-

Please note that the product illustrations are exemplary images that could deviate from the ordered/delivered products.

All of the dimensions are in mm should nothing to the contrary be stated.

**PU = Packaging Unit, SW = Spanner opening, n.w. = not detachable, o. K. = excl. The head, o. B. = excl. The collar, m. R. = with the radius, MOQ = Minimum Order Quantity.

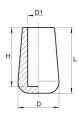
** MOQ: Parts with MOQ, set-up costs may apply.



Caps for round tubes

Application: for round tubes Material: Polyethylene Standard-Colour: black, white









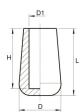
Order No.	Article	Head Ø	Inside Ø	Length	Height	Colour	PU*	MOQ**
		D	D1	L	H			
050000210001000	A 21	26,4	21,0	27,1	21,4	black	3000	-
050000210003000	A 21	26,4	21,0	27,1	21,4	white	3000	3000
050000220001000	A 22	25,4	21,6	24,1	20,1	black	3000	-
050000240001000	A 24	28,4	23,7	27,5	21,1	black	3000	-
050000220003000	A 22	25,4	21,6	24,1	20,1	white	3000	6000
050000250003000	A 25	28,1	24,9	30,6	24,8	white	2000	4000
050000250001000	A 25	28,1	24,9	30,6	24,8	black	2000	-
050000270001000	A 27	32,8	25,8-26,5	30,6	25,4	black	1000	-
050000270003000	A 27	32,8	25,8-26,5	30,6	25,4	white	1000	1000
050000280001000	A 28	32,8	27,5	28,8	23,9	black	1000	-
050000280003000	A 28	32,8	27,5	28,8	23,9	white	1000	3000
050000300001000	A 30	33,8	29,5	29,2	24,2	black	1000	-
050000300003000	A 30	33,8	29,5	29,2	24,2	white	1000	3000

Caps for round tubes

A-PVC

Application: for round tubes Material: polyvinyl chloride

Standard-Colour: black







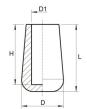
Order No.	Article	Head Ø	Inside Ø	Length	Height	Colour	PU*	MOQ**
		D	D1	L	Н			
052000300001000	A/PVC 30	34,0	29,8	31,1	25,0	black	900	900
052000320001000	A/PVC 32	36,0	31,8	30,8	25,5	black	800	800
052000340001000	A/PVC 34	38,0	33,8	31,5	24,7	black	700	700
052000350001000	A/PVC 35	39,0	35,0	31,2	25,0	black	700	700
052000380001000	A/PVC 38	42,5	37,9	33,0	24,0	black	550	550
052000400001000	A/PVC 40	44,5	39,9	32,0	26,5	black	500	500
052000420001000	A/PVC 42	46,0	41,8	33,0	24,0	black	500	500
052000430001000	A/PVC 43	47,0	42,8	32,3	26,2	black	500	500
052000450001000	A/PVC 45	49,0	44,4	33,7	25,4	black	450	450
052000480001000	A/PVC 48	52,5	47,9	32,8	24,8	black	400	400
052000490001000	A/PVC 49	53,0	48,4	33,8	27,4	black	400	400
052000540001000	A/PVC 54	57,5	53,1	34,3	25,5	black	350	350
052000590001000	A/PVC 59	64,0	58,8	37,0	26,8	black	250	250
052000630001000	A/PVC 63	68,0	63,0	37,5	27,5	black	225	225
052000690001000	A/PVC 69	73,5	68,5	37,5	27,5	black	200	200
052000750001000	A/PVC 75	80,0	74,6	40,5	28,0	black	150	150
052000900001000	A/PVC 90	96,0	89,6	44,0	31,0	black	100	100

Caps for round tubes

AS-PVC

Application: for round tubes Material: polyvinyl chloride

Standard-Colour: black





Order No.	Article	Head Ø	Inside Ø	Length	Height	Colour	PU*	MOQ**
		D	D1	L	H			
052100020001000	AS/PVC 2,8	8,3	2,8	12,4	9,5	black	1000	5000
052100030001000	AS/PVC 3,5	8,3	3,4	12,4	9,8	black	1000	5000
052100040001000	AS/PVC 4,0	9,2	3,9	13,0	9,8	black	1000	10000
052100050001000	AS/PVC 4,8	11,0	4,8	14,0	10,8	black	1000	5000
052100060001000	AS/PVC 5,8	11,1	5,7	14,3	12,2	black	1000	5000
052100080001000	AS/PVC 8,0	13,3	8,0	17,8	15,0	black	1000	1000

Angled caps/feet for profiles

Application: angled feet Material: polyethylene

Standard-Colour: black UD



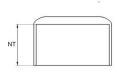
Caps for elliptical tubes

Application: for eliptical tubes

Additional Info:

Material: polyethylene Standard-Colour: black, white

FOF





Order No.	Rohraußen-Ø	Nutztiefe	Colour	PU*	MOQ**
063041160001000	41x16	23,5	black	1500	1500
063041160003000	41x16	23,5	white	1500	15000

Please note that the product illustrations are exemplary images that could deviate from the ordered/delivered products.

All of the dimensions are in mm should nothing to the contrary be stated.

**PU = Packaging Unit, SW = Spanner opening, n.w. = not detachable, o. K. = excl. The head, o. B. = excl. The collar, m. R. = with the radius, MOQ = Minimum Order Quantity.

** MOQ: Parts with MOQ, set-up costs may apply.

Caps for oval tubes

Application: for oval tubes Material: polyethylene Standard-Colour: black, white



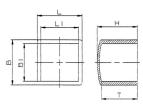


Order No.	Version	Tube size	Head	Height	Shaft	Plug-in depth	Colour	PU*	MOQ**
			D x B	Н	d x b	T			
064030150001000	F	30x15	32,0x19,0	23,0	28,3x15,0	20,5	black	1000	-
064030150003000	F	30x15	32,0x19,0	23,0	28,3x15,0	20,5	white	1000	1000
064038200001000	G	38x20	41,0x23,3	24,0	37,5x19,0	19,0	black	1000	-
064038200003000	G	38x20	41,0x23,3	24,0	37,5x19,0	19,0	white	1000	2000

Caps for square and rectangular tubes

Application: for rectangular and square tubes









Order No.	Tube size	Dimension	Total height	Plug-in depth	Inside dimension	Colour	PU*	MOQ**
		L x B	н	T	L1 x B1			
089020200001000	20x20	24,2 x 24,2	26,5	24,0	20,7 x 20,7	black	2000	-
089025250001000	25x25	29,8 x 29,8	26,9	23,6	25,1 x 25,1	black	2000	-
089030300001000	30x30	33,5 x 33,5	32,4	27,9	29,6 x 29,6	black	500	-
089040200001000	40x20	42,4 x 23,3	10,2	7,4	39,7 x 20,1	black	2500	-
089040400001000	40x40	43,5 x 43,5	31,7	28,0	39,7 x 39,7	black	500	-
089030150001000	30x15	32,1 x 17,9	24,4	22,3	29,3 x 14,6	black	2500	-
089050500001000	50x50	53,3 x 53,5	31,7	27,5	49,9 x 49,7	black	500	-



Covers

Covers for drill holes, bolts and screws, nuts, and other applications





















Page: 80



Page: 83

Page: 84

Page: 90

Page: 91

Page: 92

UAK

Page: 93























Page: 94

Page: 96

Page: 98

Page: 100

Page: 101

Page: 102

BZK Page: 103

Page: 104

Collars

Application: collars Material: polyethylene

Standard-Colour: black





Order No.	Article	Outside dimension	Height	Cut-out	Colour	PU*	MOQ**
097000020001/12	LK 2	Ø 50	9,0	Ø 12	black	1000	1000
097000020001/12	LK 2	Ø 50		Ø 16	black	1000	1000
			9,0				
097000020001/20	LK 2	Ø 50	9,0	Ø 20	black	1000	1000
097000020001/22	LK 2	Ø 50	9,0	Ø 22	black	500	500
097000040001/12	LK 4	Ø 45	10,0	Ø 12	black	500	500
097000040001/15	LK 4	Ø 45	10,0	Ø 15	black	500	500
097000040001/16	LK 4	Ø 45	10,0	Ø 16	black	500	500
097000040001/17	LK 4	Ø 45	10,0	Ø 17	black	500	500
097000040001/18	LK 4	Ø 45	10,0	Ø 18	black	500	500
097000090001/30	LK 9	80 x 80	18,0	30 x 30	black	500	1000
097000090001/40	LK 9	80 x 80	18,0	40 x 40	black	500	1000
097000090001/45	LK 9	80 x 80	18,0	45 x 45	black	250	1000
097000090001/50	LK 9	80 x 80	18,0	50 x 50	black	250	1000
097000180001/34	LK 18	Ø 90	11,0	Ø 34	black	500	1000
097000180001/40	LK 18	Ø 90	11,0	Ø 40	black	1000	1000
097000180001/42	LK 18	Ø 90	11,0	Ø 42	black	1000	1000
097000180001/43	LK 18	Ø 90	11,0	Ø 43	black	1000	1000
097000180001/48	LK 18	Ø 90	11,0	Ø 48	black	1000	1000
097000180001/50	LK 18	Ø 90	11,0	Ø 50	black	1000	1000
097000180001/60	LK 18	Ø 90	11,0	Ø 60	black	1000	1000

Please note that the product illustrations are exemplary images that could deviate from the ordered/delivered products.

All of the dimensions are in mm should nothing to the contrary be stated.

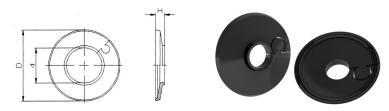
**PU = Packaging Unit, SW = Spanner opening, n.w. = not detachable, o. K. = excl. The head, o. B. = excl. The collar, m. R. = with the radius, MOQ = Minimum Order Quantity.

** MOQ: Parts with MOQ, set-up costs may apply.

Cover collars

LKF

Application: collars Material: polyethylene Standard-Colour: black, white



Order No.	Outside Ø	Inside Ø	Inside Ø	Height	Colour	PU*	MOQ**
	D	d	d in inch	Н			
097200080001000	37,8	8,5	-	6,0	black	50	800
097200080003000	37,8	8,5		6,0	white	50	800
097200100001000	38,7	10,5	1/8	6,0	black	50	800
097200100003000	38,7	10,5	1/8	6,0	white	50	800
097200120001000	41,0	12,5		6,0	black	50	800
097200120003000	41,0	12,5		6,0	white	50	800
097200140001000	42,5	14,5	1/4	7,0	black	50	700
097200140003000	42,5	14,5	1/4	7,0	white	50	700
097200150001000	45,0	15,5		6,0	black	50	700
097200150003000	45,0	15,5		6,0	white	50	700
097200160001000	50,0	16,5		7,0	black	50	700
097200160003000	50,0	16,5		7,0	white	50	700
097200170001000	50,0	17,5	3/8	7,0	black	50	700
097200170003000	50,0	17,5	3/8	7,0	white	50	700
097200180001000	50,0	18,5		7,0	black	50	700
097200180003000	50,0	18,5		7,0	white	50	700
097200200001000	54,0	20,5		7,0	black	50	700
097200200003000	54,0	20,5		7,0	white	50	700
097200210001000	55,0	21,5	1/2	7,0	black	50	700
097200210003000	55,0	21,5	1/2	7,0	white	50	700
097200220001000	56,0	22,5		7,0	black	50	700
097200220003000	56,0	22,5		7,0	white	50	700
097200240001000	61,0	24,5		7,0	black	50	700
097200240003000	61,0	24,5		7,0	white	50	700
097200250001000	61,0	25,5		7,0	black	50	700
097200250003000	61,0	25,5		7,0	white	50	700
97200270001000	63,0	27,5	3/4	7,0	black	50	700
97200270003000	63,0	27,5	3/4	7,0	white	50	700
097200280001000	62,0	28,5		7,0	black	50	700
097200280003000	62,0	28,5		7,0	white	50	700
97200300001000	61,0	30,5		8,5	black	50	700

Please note that the product illustrations are exemplary images that could deviate from the ordered/delivered products.


All of the dimensions are in mm should nothing to the contrary be stated.

**PU = Packaging Unit, SW = Spanner opening, n.w. = not detachable, o. K. = excl. The head, o. B. = excl. The collar, m. R. = with the radius, MOQ = Minimum Order Quantity.

** MOQ: Parts with MOQ, set-up costs may apply.

Cover collars LKF

Application: collars Material: polyethylene Standard-Colour: black, white



Order No.	Outside Ø	Inside Ø	Inside Ø	Height	Colour	PU*	MOQ**
	D	d	d in inch	н			
97200300003000	61,0	30,5		8,5	white	50	700
97200340001000	70,0	34,5	1	7,0	black	50	700
97200340003000	70,0	34,5	1	7,0	white	50	700
97200420003000	76,5	42,5	1 1/4	7,0	white	25	700
97200420001000	76,5	42,5	1 1/4	7,0	black	25	700
97200480001000	88,0	48,5	1 1/2	7,0	black	25	300
97200480003000	88,0	48,5	1 1/2	7,0	white	25	300
97200600001000	99,5	60,5	2	7,0	black	25	300
97200600003000	99,5	60,5	2	7,0	white	25	300

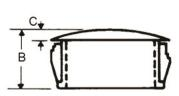


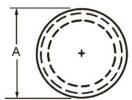
Cover plugs AST

Application: for drill holes

Additional Info: not removable, UL and CSA approved,

Flammability UL 94 V-2









Order No.	Mounting hole Ø	Max. wall thickness	Head Ø	Total height	Head height	Colour	PU*	MOQ**
			Α	В	С			
H25900001000	4,7	1,6	6,4	5,9	1,1	black	20000	-
056100120001000	17,4	3,2	19,8	10,3	1,6	black	2200	2200
H26030001000	6,4	1,6	7,9	7,9	1,6	black	5000	5000
H26130001000	7,9	1,6	9,5	7,9	1,6	black	1000	-
H26170001000	9,5	3,2	11,9	10,3	1,6	black	5000	-
H26330001000	11,1	3,2	13,5	10,3	1,6	black	2000	-
H26430001000	12,7	3,2	14,7	10,3	1,6	black	2000	-
H26530001000	14,3	3,2	16,7	10,3	1,6	black	5000	-
H26630001000	15,9	3,2	18,2	10,3	1,6	black	2000	-
H26730001000	17,4	3,2	19,8	10,3	1,6	black	2000	-
H26830001000	19,1	3,2	23,4	10,3	1,6	black	2000	-
H26930001000	20,6	3,2	25,1	10,3	1,6	black	5000	-
H27030001000	22,2	3,2	25,8	11,5	1,6	black	1000	-
H27130001000	25,4	3,2	30,6	11,5	1,6	black	7000	-
H27230001000	28,0	3,2	30,9	11,5	1,6	black	4000	-
H27330001000	30,1	3,2	33,3	11,5	1,6	black	5000	-
H27400001000	31,8	3,2	34,9	11,5	1,6	black	1000	-
H27530001000	34,9	3,2	38,1	11,5	1,6	black	2500	-
H27630001000	38,1	3,2	42,4	11,5	1,6	black	10000	-
H27730001000	44,5	3,2	48,4	11,5	1,6	black	2500	_
H27830001000	50,8	3,2	55,1	12,2	2,3	black	1000	-
H24110001000	57,2	6,4	61,5	19,1	2,8	black	500	-
H27900001000	63,5	6,4	69,0	19,1	2,8	black	450	-
H24550001000	76,2	6,4	80,5	19,1	2,8	black	300	-
H24820001000	85,7	6,4	92,9	19,1	2,8	black	100	-
H24640001000	88,9	6,4	92,9	19,1	2,8	black	200	-
H24730001000	101,6	6,4	105,6	19,1	2,8	black	100	-

Please note that the product illustrations are exemplary images that could deviate from the ordered/delivered products.

All of the dimensions are in mm should nothing to the contrary be stated.

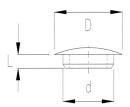
**PU = Packaging Unit, SW = Spanner opening, n.w. = not detachable, o. K. = excl. The head, o. B. = excl. The collar, m. R. = with the radius, MOQ = Minimum Order Quantity.

** MOQ: Parts with MOQ, set-up costs may apply.



В for drill holes









Order No.	Head Ø	Shaft Ø	Height	Colour	PU*	MOQ**
	D	d	L			
054025100001000	10,0	2,5	5,0	black	1000	5000
054025100003000	10,0	2,5	5,0	white	5000	5000
054025120001000	12,0	2,5	5,0	black	1000	5000
054025120003000	12,0	2,5	5,0	white	1000	5000
054025150001000	15,0	2,5	5,0	black	5000	5000
054025150003000	15,0	2,5	5,0	white	5000	5000
054028060001000	5,8	2,8	7,0	black	1000	5000
054028060003000	5,8	2,8	7,0	white	1000	5000
054028110001000	11,0	2,8	4,8	black	1000	5000
054028110003000	11,0	2,8	4,8	white	1000	5000
054030120001000	12,0	3,0	6,0	black	1000	5000
054030120003000	12,0	3,0	6,0	white	1000	5000
054030150001000	15,0	3,0	6,0	black	1000	5000
054030150003000	15,0	3,0	6,0	white	1000	5000
054030180001000	18,0	3,0	7,0	black	5000	5000
054030180003000	18,0	3,0	7,0	white	5000	5000
054040060001000	6,4	4,0	5,3	black	1000	5000
054040060003000	6,4	4,0	5,3	white	1000	5000
054040080001000	8,0	4,0	3,0	black	1000	5000
054040080003000	8,0	4,0	3,0	white	1000	5000
054040100001000	10,0	4,0	5,3	black	5000	5000
054040100003000	10,0	4,0	5,3	white	5000	5000
054040130001000	13,0	4,0	5,3	black	5000	5000
054040130003000	13,0	4,0	5,3	white	5000	5000
054041080001000	8,0	4,1	7,0	black	1000	5000
054041080003000	8,0	4,1	7,0	white	1000	5000
054050060001000	6,6	5,0	5,5	black	1000	5000
054050060003000	6,6	5,0	5,5	white	1000	5000
054050080001000	8,0	5,0	5,0	black	1000	5000
054050080003000	8,0	5,0	5,0	white	1000	5000
054050100001000	10,0	5,0	5,5	black	1000	5000

Please note that the product illustrations are exemplary images that could deviate from the ordered/delivered products.

All of the dimensions are in mm should nothing to the contrary be stated.

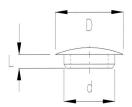
**PU = Packaging Unit, SW = Spanner opening, n.w. = not detachable, o. K. = excl. The head, o. B. = excl. The collar, m. R. = with the radius, MOQ = Minimum Order Quantity.

** MOQ: Parts with MOQ, set-up costs may apply.



В for drill holes

Application: Material: polyethylene Standard-Colour: black, white







Order No.	Head Ø	Shaft Ø	Height	Colour	PU*	MOQ**
	D	d	L			
054050100003000	10,0	5,0	5,5	white	1000	5000
054050130001000	13,0	5,0	5,5	black	1000	5000
054050130003000	13,0	5,0	5,5	white	1000	5000
054050150001000	15,0	5,0	5,5	black	1000	5000
054050150003000	15,0	5,0	5,5	white	1000	5000
054050200001000	20,0	5,0	7,5	black	5000	5000
054050200003000	20,0	5,0	7,5	white	5000	5000
054051080001000	8,0	5,0	5,5	black	1000	5000
054051080003000	8,0	5,0	5,5	white	1000	5000
054051130001000	13,0	5,0	4,0	black	1000	5000
054051130003000	13,0	5,0	4,0	white	1000	5000
054052130001000	13,0	5,2	7,0	black	1000	5000
054052130003000	13,0	5,2	7,0	white	1000	5000
054054080001000	8,0	5,4	7,4	black	1000	5000
054054080003000	8,0	5,4	7,4	white	1000	5000
054054100001000	10,0	5,4	7,4	black	1000	5000
054054100003000	10,0	5,4	7,4	white	1000	5000
054054130001000	13,0	5,4	7,4	black	1000	5000
054054130003000	13,0	5,4	7,4	white	1000	5000
054054150001000	15,0	5,4	7,4	black	1000	5000
054054150003000	15,0	5,4	7,4	white	1000	5000
054055080001000	8,0	5,5	5,8	black	1000	5000
054055080003000	8,0	5,5	5,8	white	1000	5000
054055100001000	10,0	5,5	5,6	black	1000	5000
054055100003000	10,0	5,5	5,6	white	1000	5000
054055120001000	12,0	5,5	5,6	black	1000	5000
054055120003000	12,0	5,5	5,6	white	1000	5000
054060080001000	8,0	6,0	5,4	black	1000	5000
054060080003000	8,0	6,0	5,4	white	1000	5000
054060100001000	10,0	6,0	5,4	black	1000	5000
054060100003000	10,0	6,0	5,4	white	1000	5000

Please note that the product illustrations are exemplary images that could deviate from the ordered/delivered products.

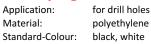
All of the dimensions are in mm should nothing to the contrary be stated.

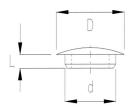
**PU = Packaging Unit, SW = Spanner opening, n.w. = not detachable, o. K. = excl. The head, o. B. = excl. The collar, m. R. = with the radius, MOQ = Minimum Order Quantity.

** MOQ: Parts with MOQ, set-up costs may apply.



В for drill holes









Order No.	Head Ø	Shaft Ø	Height	Colour	PU*	MOQ**
	D	d	L			
054060130001000	13,0	6,0	5,4	black	1000	5000
054060130003000	13,0	6,0	5,4	white	1000	5000
054060150001000	15,0	6,0	5,4	black	1000	5000
054060150003000	15,0	6,0	5,4	white	1000	5000
054065150001000	15,0	6,6	7,0	black	1000	5000
54065150003000	15,0	6,6	7,0	white	1000	5000
054066130001000	13,0	6,6	7,0	black	1000	5000
54066130003000	13,0	6,6	7,0	white	1000	5000
54070100001000	10,0	7,0	6,5	black	1000	5000
54070100003000	10,0	7,0	6,5	white	1000	5000
54070130001000	13,0	7,0	6,5	black	1000	5000
54070130003000	13,0	7,0	6,5	white	1000	5000
54070150001000	15,0	7,0	6,5	black	1000	5000
54070150003000	15,0	7,0	6,5	white	1000	5000
54070160001000	16,0	7,0	6,5	black	1000	5000
54070160003000	16,0	7,0	6,5	white	1000	5000
54070200001000	20,0	7,0	7,5	black	1000	5000
54070200003000	20,0	7,0	7,5	white	1000	5000
54071100001000	10,0	7,0	3,9	black	1000	5000
54071100003000	10,0	7,0	3,9	white	1000	5000
54072100001000	10,0	7,2	2,0	black	1000	5000
54072100003000	10,0	7,2	2,0	white	1000	5000
54079130001000	13,0	7,9	6,0	black	1000	5000
54079130003000	13,0	7,9	6,0	white	1000	5000
54080100001000	10,0	8,0	6,3	black	1000	5000
54080100003000	10,0	8,0	6,3	white	1000	5000
54080130001000	13,0	8,0	6,3	black	1000	5000
54080130003000	13,0	8,0	6,3	white	1000	5000
54080150001000	15,0	8,0	6,3	black	1000	5000
54080150003000	15,0	8,0	6,3	white	1000	5000
54080160001000	16,0	8,0	6,3	black	5000	5000

Please note that the product illustrations are exemplary images that could deviate from the ordered/delivered products.

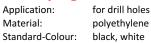
All of the dimensions are in mm should nothing to the contrary be stated.

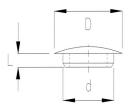
**PU = Packaging Unit, SW = Spanner opening, n.w. = not detachable, o. K. = excl. The head, o. B. = excl. The collar, m. R. = with the radius, MOQ = Minimum Order Quantity.

** MOQ: Parts with MOQ, set-up costs may apply.



В for drill holes









Order No.	Head Ø	Shaft Ø	Height	Colour	PU*	MOQ**
	D	d	L			
054080160003000	16,0	8,0	6,3	white	5000	5000
054080170001000	17,0	8,0	6,3	black	5000	5000
054080170003000	17,0	8,0	6,3	white	5000	5000
054085130001000	13,0	8,5	6,9	black	1000	5000
054085130003000	13,0	8,5	6,9	white	1000	5000
054085150001000				black	1000	5000
054085150003000	15,0	8,5	6,9	white	1000	5000
054085160001000	16,0	8,5	6,9	black	1000	5000
054085160003000	16,0	8,5	6,9	white	1000	5000
054090120001000	12,0	9,0	6,4	black	1000	5000
054090120003000	12,0	9,0	6,4	white	1000	5000
054090130001000	13,0	9,0	6,4	black	1000	5000
54090130003000	13,0	9,0	6,4	white	1000	5000
54090150001000	15,0	9,0	6,4	black	1000	5000
054090150003000	15,0	9,0	6,4	white	1000	5000
54090160001000	16,0	9,0	6,4	black	5000	5000
054090160003000	16,0	9,0	6,4	white	1000	5000
054100120001000	12,0	10,0	6,7	black	1000	5000
54100120003000	12,0	10,0	6,7	white	1000	5000
054100130001000	13,0	10,0	6,7	black	1000	5000
054100130003000	13,0	10,0	6,7	white	1000	5000
54100150001000	15,0	10,0	6,7	black	1000	5000
54100150003000	15,0	10,0	6,7	white	1000	5000
54100160001000	16,0	10,0	6,7	black	1000	5000
54100160003000	16,0	10,0	6,7	white	1000	5000
54101130001000	13,0	10,0	3,0	black	1000	5000
54101130003000	13,0	10,0	3,0	white	1000	5000
54105130001000	13,0	10,5	4,0	black	1000	5000
54105130003000	13,0	10,5	4,0	white	1000	5000
54110130003000	13,0	11,0	5,0	white	1000	5000
54110130001000	13,0	11,0	5,0	black	1000	5000

Please note that the product illustrations are exemplary images that could deviate from the ordered/delivered products.

All of the dimensions are in mm should nothing to the contrary be stated.

**PU = Packaging Unit, SW = Spanner opening, n.w. = not detachable, o. K. = excl. The head, o. B. = excl. The collar, m. R. = with the radius, MOQ = Minimum Order Quantity.

** MOQ: Parts with MOQ, set-up costs may apply.

В




Cover plugs

Application:

for drill holes polyethylene









Order No.	Head Ø	Shaft Ø	Height	Colour	PU*	MOQ**
	D	d	L			
054110150001000	15,0	11,0	5,0	black	1000	5000
054110150003000	15,0	11,0	5,0	white	1000	5000
054110160001000	16,0	11,0	5,0	black	1000	5000
054110160003000	16,0	11,0	5,0	white	1000	5000
054120150001000	15,0	12,0	8,4	black	1000	5000
054120150003000	15,0	12,0	8,4	white	5000	5000
054120180001000	18,0	12,0	8,4	black	1000	5000
054120180003000	18,0	12,0	8,4	white	1000	5000
054121150001000	15,0	12,0	11,6	black	1000	5000
054121150003000	15,0	12,0	11,6	white	1000	5000
054130160001000	16,0	13,0	8,5	black	1000	5000
054130160003000	16,0	13,0	8,5	white	5000	5000
054130170001000	17,0	13,0	8,5	black	1000	5000
054130170003000	17,0	13,0	8,5	white	1000	5000
054140180001000	18,0	14,0	7,0	black	1000	5000
054140180003000	18,0	14,0	7,0	white	1000	5000
054150170001000	17,0	15,0	9,0	black	1000	5000
054150170003000	17,0	15,0	9,0	white	1000	5000
054150180001000	18,0	15,0	1,4	black	1000	5000
054150180003000	18,0	15,0	1,4	white	1000	5000
054150190001000	19,0	15,0	9,0	black	1000	5000
054150190003000	19,0	15,0	9,0	white	1000	5000
054150200001000	20,0	15,0	4,0	black	1000	5000
054150200003000	20,0	15,0	4,0	white	1000	5000
054151170001000	17,0	15,0	3,0	black	1000	5000
054151170003000	17,0	15,0	3,0	white	1000	5000
054151190001000	19,0	15,0	3,0	black	1000	5000
054151190003000	19,0	15,0	3,0	white	1000	5000
054151200001000	20,0	15,0	3,0	black	1000	5000
054151200003000	20,0	15,0	3,0	white	1000	5000
054155190001000	19,0	15,5	4,5	black	1000	5000

Please note that the product illustrations are exemplary images that could deviate from the ordered/delivered products.

All of the dimensions are in mm should nothing to the contrary be stated.


**PU = Packaging Unit, SW = Spanner opening, n.w. = not detachable, o. K. = excl. The head, o. B. = excl. The collar, m. R. = with the radius, MOQ = Minimum Order Quantity.

** MOQ: Parts with MOQ, set-up costs may apply.



В for drill holes

Application: Material: polyethylene Standard-Colour: black, white







Order No.	Head Ø	Shaft Ø	Height	Colour	PU*	MOQ**
	D	d	L			
054155190003000	19,0	15,5	4,5	white	1000	5000
054170240001000	24,5	17,0	6,0	black	1000	5000
054170240003000	24,5	17,0	6,0	white	1000	5000
054183280001000	28,0	18,3	6,0	black	1000	5000
054183280003000	28,0	18,3	6,0	white	1000	5000
054200230001000	23,0	20,0	10,0	black	1000	5000
054200230003000	23,0	20,0	10,0	white	1000	5000
054201230001000	23,0	20,0	3,0	black	1000	5000
054201230003000	23,0	20,0	3,0	white	1000	5000
054204280003000	28,0	20,4	4,8	white	1000	5000
054208280001000	28,0	20,8	4,8	black	5000	5000
054208280003000	28,0	20,8	4,8	white	5000	5000
054250300001000	30,0	25,0	5,0	black	5000	5000
054250300003000	30,0	25,0	5,0	white	5000	5000

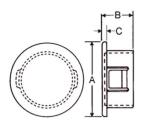
BST

Blind plugs (removable)

Application: for drill holes

Additional Info: removable, reusable, flat, dull head, UL

and CSA approved, Flammability UL 94







Order No.	Mounting hole Ø	Head Ø	Total height	Head height	Colour	PU*	MOQ**
		Α	В	С			
H30530001000	6,4	10,7	8,3	1,6	black	5000	-
056100080001000	12,4	14,7	10,2	1,5	black	1000	4000
056100090001000	34,2	38,1	11,7	1,8	black	200	800
H30560001000	7,9	14,6	10,3	1,6	black	8000	-
H30590001000	9,5	14,7	10,3	1,6	black	1000	-
H30620001000	11,1	15,5	10,3	1,6	black	1000	1000
H30680001000	14,3	18,6	10,3	1,6	black	2000	-
H30710001000	15,9	20,2	10,3	1,6	black	500	-
H30740001000	17,4	22,6	10,3	1,6	black	2000	-
H30770001000	19,1	24,6	10,3	1,6	black	7500	-
H30800001000	20,6	26,2	10,3	1,6	black	500	-
H30830001000	22,2	27,4	10,3	1,6	black	2000	-
H30860001000	25,4	30,9	10,3	1,6	black	1000	-
H30890001000	27,8	32,9	10,3	1,6	black	1000	-
H30920001000	30,1	35,7	10,3	1,6	black	5000	-
H30950001000	31,8	36,9	10,3	1,6	black	5000	-
H30980001000	34,9	40,1	11,5	1,6	black	1500	-
H31240001000	38,1	43,6	11,5	1,6	black	1000	-

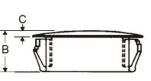
EST

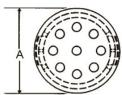
Inserts for ventilation

Application: inserts for ventilation

Additional Info: not removable, UL and CSA approved,

Flammability UL 94 V-2









Order No.	Mounting hole Ø	Max. wall thickness	Number of holes	Vent hole Ø	Head Ø	•	Head height	Colour	PU*	MOQ**
					Α	В	С			
H26370001000	12,7	3,2	4	2,4	14,7	10,3	1,6	black	12000	12000
H26570001000	15,8	3,2	5	2,4	18,7	10,3	1,6	black	500	500
H26770001000	19,0	3,2	8	2,4	23,0	10,3	1,6	black	8500	8500
H26970001000	22,2	3,2	9	2,4	25,8	11,5	1,6	black	1000	1000
H27070001000	25,4	3,2	9	3,2	30,6	11,5	1,6	black	2000	2000
H27430001000	31,8	3,2	10	3,2	34,9	11,5	1,6	black	500	500
H27560001000	34,9	3,2	11	3,2	38,1	11,5	1,6	black	100	100
H27660001000	38,1	3,2	13	3,2	42,4	11,5	1,6	black	100	100
H27760001000	44,5	3,2	13	3,2	48,4	11,5	1,6	black	100	100
H27860001000	50,8	3,2	19	3,2	54,4	11,9	2,0	black	200	200

MAS



Miniature cover plugs

Application: for drill holes

Additional Info: not removable, UL and CSA approved,

Flammability UL 94 V-2





Order No.	Mounting hole Ø	Max. wall thickness	Head Ø	Total height	Head height	Colour	PU*	MOQ**
			Α	В	С			
H16540001000	5,5	1,6	7,1	6,4	1,6	black	2000	-
H16600001000	7,1	1,6	8,7	6,4	1,6	black	10000	-
H16780001000	7,9	1,6	9,5	6,4	1,6	black	10000	-
H16630001000	8,7	1,6	10,3	6,4	1,6	black	1000	-
H16660001000	10,3	1,6	11,9	6,4	1,6	black	2000	-
H16690001000	11,9	1,6	13,5	6,4	1,6	black	12000	-
H16720001000	13,5	1,6	15,1	6,4	1,6	black	10000	-
H16750001000	15,1	1,6	17,5	6,4	1,6	black	15000	-
H16900001000	15,9	1,6	18,3	6,4	1,6	black	2000	-
H16930001000	19,0	1,6	21,4	6,4	1,6	black	10000	-
H16960001000	19,8	1,6	22,6	6,4	1,6	black	2000	-
H16990001000	22,2	1,6	24,6	6,4	1,6	black	5000	-

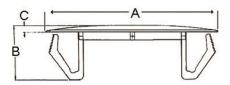
Universal cover caps

UAK for drill holes polyoxymethylene

Standard-Colour: black

Application:

Material:





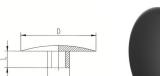


Order No.	Mounting hole Ø	Max. wall thickness	Head Ø	Total height	Head height	Colour	PU*	MOQ**
			A	В	С			
H3916890001000	9,5-11,0	0,8-3,2	16,0	12,6	1,6	black	5000	5000
H3916970001000	12,7-14,3	0,8-3,2	18,5	12,0	1,6	black	5000	5000
H3916700001000	18,4-20,6	0,8-3,2	25,0	12,0	1,6	black	2000	2000
H3915730001000	35,0-38,0	0,8-3,2	43,0	13,2	1,6	black	3000	3000
H3915810001000	45,0-47,5	0,8-3,2	52,0	13,2	1,6	black	1000	1000

BI

Caps for hexagon screws

Application: for screws and screw nuts







Order No.	Туре	Head Ø	Shaft Ø	Wrench size across flats	Shaft length	Colour	PU*	MOQ**
		D	d	SW	L			
054531220001000	G	12,0	3,1	3,0	2,2	black	1000	5000
054531220003000	G	12,0	3,1	3,0	2,2	white	1000	5000
054531230001000	G	12,0	3,1	3,0	2,0	black	1000	5000
054531230003000	G	12,0	3,1	3,0	2,0	white	1000	5000
054532090001000	G	9,0	3,2	3,0	2,2	black	1000	5000
054532090003000	G	9,0	3,2	3,0	2,2	white	1000	5000
054541020001000	F	10,0	4,2	4,0	2,9	black	1000	5000
054541020003000	F	10,0	4,2	4,0	2,9	white	1000	5000
054542100001000	F	10,0	4,2	4,0	3,0	black	1000	5000
054542100003000	F	10,0	4,2	4,0	3,0	white	1000	5000
054541330001000	G	13,0	4,2	4,0	2,9	black	1000	5000
054541330003000	G	13,0	4,2	4,0	2,9	white	1000	5000
054542130001000	G	13,0	4,2	4,0	3,0	black	1000	5000
054542130003000	G	13,0	4,2	4,0	3,0	white	1000	5000
054541420001000	G	14,5	4,2	4,0	2,4	black	1000	5000
054541420003000	G	14,5	4,2	4,0	2,4	white	1000	5000
054543140001000	G	14,5	4,2	4,0	3,0	black	1000	5000
054543140003000	G	14,5	4,2	4,0	3,0	white	1000	5000
054541820001000	F	18,0	4,2	4,0	2,9	black	5000	5000
054541820003000	F	18,0	4,2	4,0	2,9	white	5000	5000
054541850001000	F	18,0	4,4	4,0	5,0	black	5000	5000
054541850003000	F	18,0	4,4	4,0	5,0	white	5000	5000
054542180001000	F	18,0	4,2	4,0	2,9	black	5000	5000
054542180003000	F	18,0	4,2	4,0	2,9	white	5000	5000
054543180001000	G	18,0	4,2	4,0	5,0	black	5000	5000
054543180003000	G	18,0	4,2	4,0	5,0	white	5000	5000
054541860001000	F	18,0	4,3	4,0	3,5	black	5000	5000
054541860003000	F	18,0	4,3	4,0	3,5	white	5000	5000
054541320001000	G	12,5	4,4	4,0	2,0	black	5000	5000
054541520001000	G	14,5	4,4	4,0	2,4	black	5000	5000
054541520003000	G	14,5	4,4	4,0	2,4	white	5000	5000

Please note that the product illustrations are exemplary images that could deviate from the ordered/delivered products.

All of the dimensions are in mm should nothing to the contrary be stated.

**PU = Packaging Unit, SW = Spanner opening, n.w. = not detachable, o. K. = excl. The head, o. B. = excl. The collar, m. R. = with the radius, MOQ = Minimum Order Quantity.

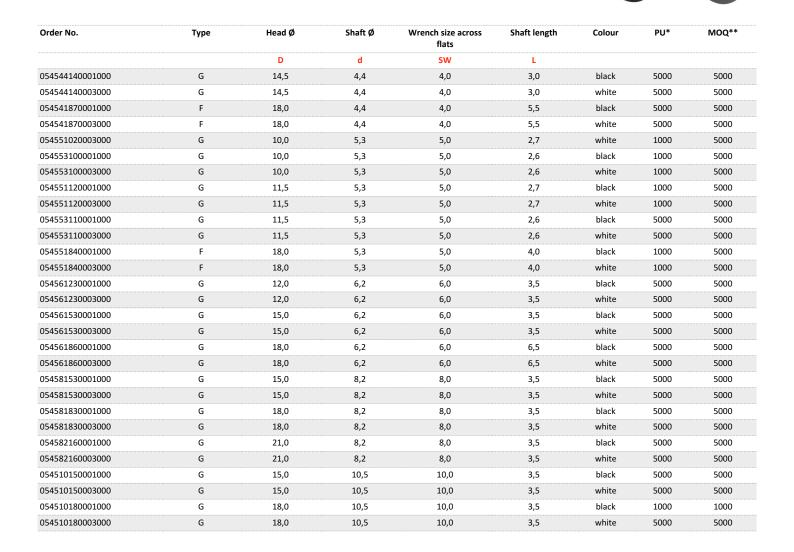
** MOQ: Parts with MOQ, set-up costs may apply.

BI

Caps for hexagon screws

Application: for screws and screw nuts





Please note that the product illustrations are exemplary images that could deviate from the ordered/delivered products.

All of the dimensions are in mm should nothing to the contrary be stated.

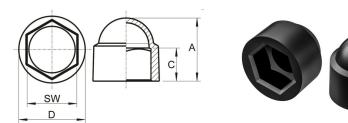
*PU = Packaging Unit, SW = Spanner opening, n.w. = not detachable, o. K. = excl. The head, o. B. = excl. The collar, m. R. = with the radius, MOQ = Minimum Order Quantity.

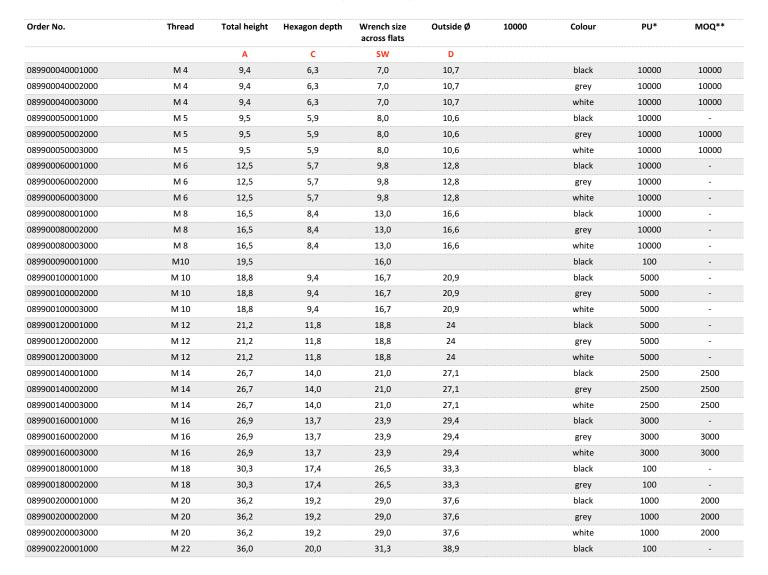
** MOQ: Parts with MOQ, set-up costs may apply.

BK

Hexagon protection caps

Application: for screws and screw nuts



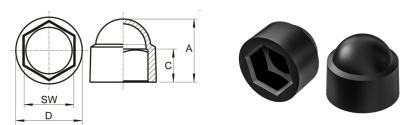


^{*}PU = Packaging Unit, SW = Spanner opening, n.w. ** MOQ: Parts with MOQ, set-up costs may apply.

BK

Hexagon protection caps

Application: for screws and screw nuts



Order No.	Thread	Total height		Wrench size across flats	Outside Ø	10000	Colour	PU*	MOQ**
		Α	С	SW	D				
089900220002000	M 22	36,0	20,0	31,3	38,9		grey	100	-
089900240001000	M 24	39,3	20,2	36,0	43,9		black	100	-
089900270001000	M 27	46,5	24,1	42,0	50,0		black	50	-
089900300001000	M 30	52,6	26,8	45,8	56,3		black	250	750
089900330001000	M 33	56,2	28,3	48,7	59,5		black	25	-
089900360001000	M 36	64,0	32,0	54,1	66,5		black	250	-
089900390001000	M 39	61,0	34,6	59,5	72,0		black	25	-
089900420001000	M 42	63,1	36,6	64,0	76,6		black	25	-
089900450001000	M 45	88,4	34,5	68,4	84,0		black	25	-

Please note that the product illustrations are exemplary images that could deviate from the ordered/delivered products.

All of the dimensions are in mm should nothing to the contrary be stated.

**PU = Packaging Unit, SW = Spanner opening, n.w. = not detachable, o. K. = excl. The head, o. B. = excl. The collar, m. R. = with the radius, MOQ = Minimum Order Quantity.

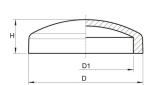
** MOQ: Parts with MOQ, set-up costs may apply.

Flat head caps

Application: for screws and screw nuts

Material: polyethylene Standard-Colour: black, white

BKP





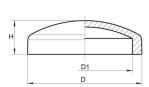
Order No.	Outside Ø	Inside Ø	Height	Colour	PU*	MOQ**
	D	D1	Н			
050560090001000	9,0	6,0	3,5	black	1000	5000
050560090003000	9,0	6,0	3,5	white	1000	5000
050570090001000	9,2	7,0	4,0	black	1000	5000
050570090003000	9,2	7,0	4,0	white	1000	5000
050560100001000	10,0	6,0	4,0	black	1000	5000
050560100003000	10,0	6,0	4,0	white	1000	5000
050570100001000	10,5	7,0	5,0	black	1000	5000
050570100003000	10,5	7,0	5,0	white	1000	5000
050570120001000	12,0	7,0	4,2	black	1000	5000
050570120003000	12,0	7,0	4,2	white	1000	5000
050580120001000	12,0	8,2	2,5	black	1000	5000
050580120003000	12,0	8,2	2,5	white	1000	5000
050590120001000	12,0	9,0	2,5	black	1000	5000
050590120003000	12,0	9,0	2,5	white	1000	5000
050590130001000	12,0	9,0	5,0	black	1000	5000
050590130003000	12,0	9,0	5,0	white	1000	5000
050590140001000	14,0	9,0	4,7	black	1000	5000
050590140003000	14,0	9,0	4,7	white	1000	5000
050510140001000	14,0	10,5	3,8	black	5000	5000
050510140003000	14,0	10,5	3,8	white	5000	5000
050511140001000	14,0	11,0	3,8	black	5000	5000
050511140003000	14,0	11,0	3,8	white	1000	5000
050511150001000	15,0	11,5	4,0	black	1000	5000
050511150003000	15,0	11,5	4,0	white	5000	5000
050512160001000	16,0	12,0	5,0	black	1000	5000
050512160003000	16,0	12,0	5,0	white	1000	5000
050515160001000	16,5	15,0	6,7	black	1000	5000
050515160003000	16,5	15,0	6,7	white	1000	5000
050511170001000	17,0	11,6	4,0	black	1000	5000
050511170003000	17,0	11,6	4,0	white	1000	5000
050512170001000	17,0	12,0	3,6	black	1000	5000

Flat head caps

Application: for screws and screw nuts

Material: polyethylene Standard-Colour: black, white

BKP





Order No.	Outside Ø	Inside Ø	Height	Colour	PU*	MOQ**
	D	D1	H			
050512170003000	17,0	12,0	3,6	white	1000	5000
050515180001000	18,0	15,0	5,3	black	1000	5000
050515180003000	18,0	15,0	5,3	white	1000	5000
050515190001000	19,0	15,0	5,7	black	1000	5000
050515190003000	19,0	15,0	5,7	white	1000	5000
050522250001000	25,0	22,0	10,0	black	1000	5000
050522250003000	25,0	22,0	10,0	white	1000	5000

BS 1

Cover caps for pozidrive cross screws

for screws and screw nuts Application:



Order No.	Head Ø	Height	For pozidrive	Colour	PU*	MOQ**
	D	H	size			
054701080003000	8,1	1,7	Gr. I	white	1000	5000
054701080001000	8,1	1,7	Gr. I	black	1000	5000
054702090003000	9,0	1,7	Gr. II	white	1000	5000
054702090001000	9,0	1,7	Gr. II	black	1000	5000
054702120003000	12,0	1,7	Gr. II	white	1000	5000
054702120001000	12,0	1,7	Gr. II	black	1000	5000
054703130003000	13,0	2,4	Gr. III	white	1000	5000
054703130001000	13,0	2,4	Gr. III	black	1000	5000
054703140003000	15,0	2,4	Gr. III	white	1000	5000
054703140001000	15,0	2,4	Gr. III	black	1000	5000
054704140003000	14,0	2,2	Gr. IV	white	1000	5000
054704140001000	14,0	2,2	Gr. IV	black	1000	5000
054704180003000	18,1	2,2	Gr. IV	white	1000	10000
054704180001000	18,1	2,2	Gr. IV	black	1000	5000
054705180003000	18,2	2,2	Gr. V	white	1000	5000
054705180001000	18,2	2,2	Gr. V	black	1000	5000

Cover caps for Phillips cross screws

Application: for screws and screw nuts





Order No.	Head Ø	Height	For Phillips	Colour	PU*	MOQ**
	D	н	size			
054802120001000	12,0	2,2	Gr. II	black	1000	5000
054802120003000	12,0	2,2	Gr. II	white	1000	5000
054803150001000	15,0	2,0	Gr. III	black	1000	5000
054803150003000	15,0	2,0	Gr. III	white	1000	5000

BT

Caps for torx screws

Application: for screws and screw nuts



Order No.	Head Ø	Height	Torx	Colour	PU*	MOQ**
	D	Н	size			
054610120001000	12,0	2,0	10,0	black	1000	5000
054610120003000	12,0	2,0	10,0	white	1000	5000
054615120001000	12,0	2,0	15,0	black	5000	5000
054615120003000	12,0	2,0	15,0	white	5000	5000
054620120001000	12,0	2,0	20,0	black	1000	5000
054620120003000	12,0	2,0	20,0	white	1000	5000
054625130001000	13,5	2,1	25,0	black	1000	5000
054625130003000	13,5	2,1	25,0	white	1000	5000
054625150001000	15,0	2,0	25,0	black	5000	5000
054625150003000	15,0	2,0	25,0	white	5000	5000
054625180001000	18,0	2,0	25,0	black	5000	5000
054625180003000	18,0	2,0	25,0	white	5000	5000
054630160001000	16,5	2,2	30,0	black	1000	5000
054630160003000	16,5	2,2	30,0	white	1000	5000
054640180001000	18,0	2,0	40,0	black	1000	5000
054640180003000	18,0	2,0	40,0	white	1000	5000

Decorative caps

Application: for screws and screw nuts

Material: polyethylene Standard-Colour: black, white

BZK









Order No.	Head Ø	Shaft Ø	Height	Colour	PU*	MOQ**
	D	d	L			
054920080001000	8,0	2,0	1,5	black	1000	5000
054926120001000	12,0	2,6	5,0	black	1000	5000
054926120003000	12,0	2,6	5,0	white	1000	5000
054926130001000	13,0	2,6	4,0	black	1000	5000
054926130003000	13,0	2,6	4,0	white	1000	5000
054930130001000	13,0	3,0	4,0	black	1000	5000
054930130003000	13,0	3,0	4,0	white	1000	5000
054932130001000	13,0	3,2	4,0	black	1000	5000
054932130003000	13,0	3,2	4,0	white	1000	5000
054939130001000	13,0	3,9	10,0	black	1000	5000
054939130003000	13,0	3,9	10,0	white	1000	5000
054952140001000	14,0	5,2	10,0	black	1000	5000
054952140003000	14,0	5,2	10,0	white	1000	5000
054926150001000	15,0	2,6	4,0	black	1000	5000
054926150003000	15,0	2,6	4,0	white	1000	5000
054930150001000	15,0	3,0	5,0	black	1000	5000
054930150003000	15,0	3,0	5,0	white	1000	5000
054939150003000	15,8	3,9	8,8	white	1000	5000
054930180001000	18,0	3,0	2,0	black	1000	5000
054930190001000	18,0	3,0	7,0	black	1000	5000
054930190003000	18,0	3,0	7,0	white	1000	5000

Please note that the product illustrations are exemplary images that could deviate from the ordered/delivered products.

All of the dimensions are in mm should nothing to the contrary be stated.

**PU = Packaging Unit, SW = Spanner opening, n.w. = not detachable, o. K. = excl. The head, o. B. = excl. The collar, m. R. = with the radius, MOQ = Minimum Order Quantity.

** MOQ: Parts with MOQ, set-up costs may apply.

Caps for hexagon srews

Application: Caps for hexagon screws

Additional Info: Attention! Screw is not included in the

> scope of delivery. Items are UVstabilised. Please send us your inquiry if

you n

PP + UVA Material:

Standard-Colour: black, white, blue, yellow, green, red





Order No.	suitable for	Base	Сар	Base	Cap + Base	Сар	Туре	Colour	PU*	MOQ**
		D	d1	d2	Н	h1				
870500010001000	M6 to M8	30,00		8,30	14,00	-	Boden / Base	black	5000	5000
870500010003000	M6 to M8	30,00		8,30	14,00	-	Boden / Base	white	5000	5000
870500013115000	M6 to M8	30,00		8,30	14,00	-	Boden / Base	yellow	5000	5000
870500013116000	M6 to M8	30,00	-	8,30	14,00	-	Boden / Base	red	5000	5000
870500013117000	M6 to M8	30,00	-	8,30	14,00	-	Boden / Base	green	5000	5000
870500013118000	M6 to M8	30,00	-	8,30	14,00	-	Boden / Base	blue	5000	5000
870500020001000	M6 to M8	-	16,50	-	14,00	7,70	Kopf / Cap	black	5000	5000
870500020003000	M6 to M8	-	16,50	-	14,00	7,70	Kopf / Cap	white	5000	5000
870500023115000	M6 to M8	-	16,50	-	14,00	7,70	Kopf / Cap	yellow	5000	5000
870500023116000	M6 to M8	-	16,50	-	14,00	7,70	Kopf / Cap	red	5000	5000
870500023117000	M6 to M8	-	16,50	-	14,00	7,70	Kopf / Cap	green	5000	5000
870500023118000	M6 to M8	-	16,50	-	14,00	7,70	Kopf / Cap	blue	5000	5000
870500030001000	M10 to M12	41,50	-	12,10	19,50	-	Boden / Base	black	5000	5000
870500030003000	M10 to M12	41,50	-	12,10	19,50	-	Boden / Base	white	5000	5000
870500033115000	M10 to M12	41,50	_	12,10	19,50	-	Boden / Base	yellow	5000	5000
870500033116000	M10 to M12	41,50	-	12,10	19,50	-	Boden / Base	red	5000	5000
870500033117000	M10 to M12	41,50	-	12,10	19,50	-	Boden / Base	green	5000	5000
870500033118000	M10 to M12	41,50	-	12,10	19,50	-	Boden / Base	blue	5000	5000
870500040001000	M10 to M12	-	23,50	-	19,50	10,70	Kopf / Cap	black	5000	5000
870500040003000	M10 to M12	-	23,50	-	19,50	10,70	Kopf / Cap	white	5000	5000
870500043115000	M10 to M12	-	23,50	-	19,50	10,70	Kopf / Cap	yellow	5000	5000
870500043116000	M10 to M12	-	23,50	-	19,50	10,70	Kopf / Cap	red	5000	5000
870500043117000	M10 to M12	-	23,50	-	19,50	10,70	Kopf / Cap	green	5000	5000
870500043118000	M10 to M12	-	23,50	-	19,50	10,70	Kopf / Cap	blue	5000	5000

Please note that the product illustrations are exemplary images that could deviate from the ordered/delivered products.

All of the dimensions are in mm should nothing to the contrary be stated.

**PU = Packaging Unit, SW = Spanner opening, n.w. = not detachable, o. K. = excl. The head, o. B. = excl. The collar, m. R. = with the radius, MOQ = Minimum Order Quantity.

** MOQ: Parts with MOQ, set-up costs may apply.



Sliding elements

Glide caps, shell/saddle feet glides, angle glides, plates/glides for flat irons, stacking protection elements, and furniture glides/device feet



Glides for round tubes

Application: furniture glides / device feet

Material: polypropylene

Standard-Colour: black





Order No.	Tube outside Ø	Height	Depth	Outside Ø	Colour	PU*	MOQ**
		Н	T	d			
501006000001000	60,0	23,0	20,0	81,5	black	500	-

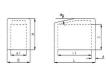
Glide caps for swivel base tubes


Application: for rectangular and square tubes Additional Info: optionally available with welded felt

Material: polyethylene

Standard-Colour: black







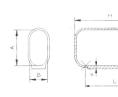
Order No.	Tube outside Ø	Outside dimension	Inside dimension	Depth	Height	Wall thickness	Colour	PU*	MOQ**
		LxB	l1 x b1	T	Н	d			
083015150001000	15x15	21,3x19,4	15,1x14,6	24,5	31,7	4,5	black	1000	1000
083020150001000	20x15	26,7x19,3	19,7x15,0	19,0	24,4	4,7	black	1000	1000
083030150001000	30x15	37,8x23,5	29,8x14,7	23,5	31,6	3,9	black	500	1000
083040200001000	40x20	48,2x27,9	39,8x19,6	31,3	38,2	2,8	black	500	-

Caps for oval tubes

00 Application: for oval tubes polyethylene

Standard-Colour: black

Material:





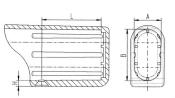


Order No.	Tube outside dimension	Total length	Working depth	Bottom thickness	Colour	PU*	MOQ**
	ΑxΒ	Н	L	d			
083330150001000	30x15	60	52	2,7	black	700	700
083335200001000	35x20	60	52	2,7	black	500	500
083338200001000	38x20	60	52	2,7	black	450	450
083340200001000	40x20	60	52	2,7	black	400	400
083350200001000	50x20	70	60	2,7-5	black	300	300
083350250001000	50x25	70	60	2,7-5	black	250	250
083350300001000	50x30	70	60	2,7-5	black	200	200
083360300001000	60x30	70	60	2,7-5	black	150	150

Glide caps for oval tubes

Application: for oval tubes Material: polypropylene







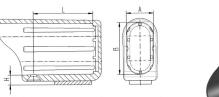


Order No.	For flat oval tube outside	Height	Hole spacing	Colour	PU*	MOQ**
	ΑxΒ	Н	L			
083638200001000	38x20	5,0	48,0	black	500	500
083640200001000	40x20	5,0	48,0	black	500	-

Glide caps for oval tubes with felt slide base

OOS 2

Application: for oval tubes Material: polypropylene





Order No.	For flat oval tube outside	Height	Hole spacing	Colour	PU*	MOQ**
	AxB	H	L			
083738200001000	38x20	9,0	48,0	black	100	400
083740200001000	40x20	9,0	48,0	black	100	400

Glide cabs for oval tubes with uncoloured plastic slide base

OOS 3

Application: for oval tubes Material: polypropylene



Order No.	For flat oval tube outside	Height	Hole spacing	Colour	PU*	MOQ**
	AxB	Н	L			
084738200001000	38x20	8,0	48,0	black	100	400
084740200001000	40x20	8,0	48,0	black	100	400

Glide caps for round tubes

Application: for round tubes Material: polyamide Standard-Colour: black

OR





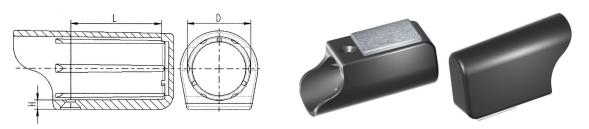


Order No.	Tube outside Ø	Distance of tube end to fastening hole	Colour	PU*	MOQ**
	D	L			
083500250001000	25	39	black	450	450
083500300001000	30	29	black	300	300
083500320001000	32	39	black	300	300
083500350001000	35	39	black	200	200

Glide caps for round tubes

Application: for round tubes Material: polypropylene



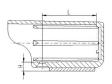


Order No.	Tube outside Ø	Height	Hole spacing	Colour	PU*	MOQ**	
	D	Н	L				
083800220001000	22	5,0	48,0	black	500	1000	
083800250001000	25	5,0	48,0	black	500	-	
083800280001000	28	5,0	48,0	black	500	-	
083800300001000	30	5,0	48,0	black	500	-	
083800320001000	32	5,0	48,0	black	500	-	
083800350001000	35	5,0	48,0	black	250	500	
)83800380001000	38	5,0	48,0	black	250	500	

Glide caps for round tubes with felt slide base

ORS 2

Application: for round tubes Material: polypropylene







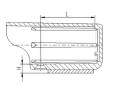


Order No.	Tube outside Ø	Height	Hole spacing	Colour	PU*	MOQ**
	D	Н	L			
083900220001000	22	9,0	48,0	black	100	-
083900250001000	25	9,0	48,0	black	100	-
083900280001000	28	9,0	48,0	black	100	400
083900300001000	30	9,0	48,0	black	100	-
083900320001000	32	9,0	48,0	black	100	-
083900350001000	35	9,0	48,0	black	100	300
)83900380001000	38	9,0	48,0	black	100	300

Glide caps for round tubes with uncoloured plastic slide base

ORS 3

Application: for round tubes Material: polypropylene









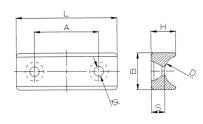
Order No.	Tube outside Ø	Height	Hole spacing	Colour	PU*	MOQ**
	D	Н	L			
084800220001000	22	8,0	48,0	black	100	1000
084800250001000	25	8,0	48,0	black	500	-
084800280001000	28	8,0	48,0	black	100	500
084800300001000	30	8,0	48,0	black	100	500
084800320001000	32	8,0	48,0	black	100	1000
084800350001000	35	8,0	48,0	black	100	600
084800380001000	38	8,0	48,0	black	100	600

Saddle feet

Application: shell / saddle feet glides

Material: polyethylene Standard-Colour: black







Order No.	Article	For tube outside Ø	Length	Width	Height	Height of supports	Countersunk hole Ø	Abstand / Spacing	Colour	PU*	MOQ**
		D	L	В	Н	S	D1	A			
092000180001000	X 18	18-22	53,5	19,8	13,6	7,0	5,2 (2x)	33,5	black	1000	-
092300220001000	X 22	22-25	49,8	23,0	10,7	7,0	5,8 (1x)	zentriert / centred	black	1000	-
092000280001000	X 28	28-30	44,8	24,8	11,8	7,7	5,2 (2x)	22,5	black	1000	-
092100400001000	X 40	40	49,5	22,6	8,4	6,3	5,5 (1x)	zentriert / centred	black	1000	-
092000450001000	X 45	45	46,5	45,8	17,8	7,8	6,0 (2x)	22,5	black	500	-

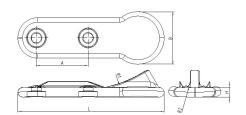


Saddle feet X2-XF2 1

Application: shell / saddle feet glides

Additional Info: optionally available with welded felt

Material: polyamide Standard-Colour: black





Order No.	For tube outside Ø	Length	Width	Height	Spacing	Felt height	Hole Ø mm	Colour	PU*	MOQ**
		L	В	Н	Α					
093000200001000	20-25	77,1	27,4	5,0	27,4	-	5,3	black	1000	2000
093500200001001	20-25	77,1	27,4	5,0	27,4	4,0	5,3	black	100	2000



Saddle feet X2-XF2 2

Application: shell / saddle feet glides

Additional Info: optionally available with welded felt

Material: polyamide Standard-Colour: black



Order No.	Length	Width	Height	Spacing	Felt height	Hole Ø	Colour	PU*	MOQ**
	L	M	Н	Α					
092000200001000	49,4	21,4	5,0	27,4		5,3	black	1000	2000
092500200001000	49,4	21,4	5,0	27,4	4,0	5,3	black	1000	2000

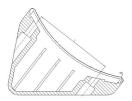
Saddle feet for curved oval tubes

Application: shell / saddle feet glides

Material: polyamide Standard-Colour: black









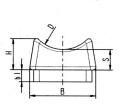
Order No.	For tube outside Ø	Width	Spacing	Colour	PU*	MOQ**
	D	В	L			
932170070001000	38,0 x 20,0	23,0	68,0	black	100	-

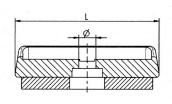
Saddle feet with felt slide base

Application: shell / saddle feet glides

Material: polyethylene









Order No.	Article	For tube outside Ø	Hole Ø	Length	Width	Height of supports	Height	Felt height	Colour	PU*	MOQ**
			D1	L	В	S	Н	H1			
092700220001000	XF 22	22-25	5,8	49,8	23,0	7,0	10,7	4,0	black	500	-

Saddle feet

Application: shell / saddle feet glides

Material: polyethylene





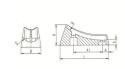
Order No.	Tube outside Ø	Length	Length	Width	Height	Height	Radius	Spacing	Colour	PU*	MOQ**
	D	L	L1	В	Н	h	R	A / A1			
093000250001000	25	72,5	63,0	25,5	38,0	8,3	80,0	10,0/51,0	black	500	-

Saddle feet

Application: shell / saddle feet glides

Material: polyethylene Standard-Colour: black







Order No.	Tube outside Ø	Length L	Width W	Height H	Height H1	Radius R	Spacing S	Spacing S1	Colour	PU*	MOQ**
093200220001000	22	71,0	27,0	25,8	6,5	90,0	9,5	42,3	black	1000	-
093200250001000	25	72,5	30,0	30,2	8,3	80,0	9,5	42,3	black	500	-
093000320001000	32	75,0	32,5	30,0	8,3	96,0	12,0	28,0	black	1000	-
093000380001000	38	75,0	32,0	30,0	8,3	96,0	12,0	28,0	black	500	500

XGF

Saddle feet with felt slide base

Application: shell / saddle feet glides

Material: polyethylene



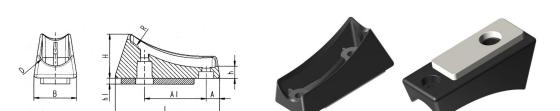
Order No.	Tube outside Ø D	Length L	Width W	Height h1 in m	Radius R	Spacing S mm	Spacing S1 mm	Colour	PU*	MOQ**
093700220001001	22	71,0	27,0	25,8/6,5	90,0	9,5	42,5	black	200	-
093700250001000	25	72,5	30,0	30,2/8,3	80,0	9,5	42,3	black	500	-

XGS

Saddle feet with uncoloured plastic slide base

Application: shell / saddle feet glides

Material: polyethylene Standard-Colour: black



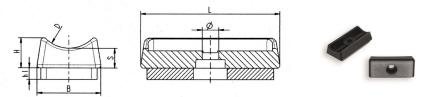
Order No.	Tube outside Ø D	Length L	Width W	Height H	Height h	Radius R	Spacing S	Spacing S/S1	Colour	PU*	MOQ**
093800220001001	22	71,0	27,0	25,8	6,5	90,0	9,5	42,3	black	250	1000
093800250001000	25	72,5	30,0	30,2	8,3	80,0	9,5	42,3	black	100	-

XS

Saddle feet with uncoloured plastic slide base

Application: shell / saddle feet glides

Material: polyethylene



Order No.	Article	For tube outside Ø D	Hole Ø D1	Length L	Width W	Height H	Support s	Plate h1	Colour	PU*	MOQ**
092800220001000	XS 22	22-25	5,8	7,0	49,8	23,0	7,0	3,3	black	1000	-

Saddle feet with stack protection

Application: shell / saddle feet glides

Material: polyethylene Standard-Colour: black







Order No.	For tube Ø mm	Height H	Hole Ø	Colour	PU*	MOQ**
098070340001000	25	8,5	5,5	black	250	-

XW

Gliders for chairs with exchangeable sliding layers


for round tubes Application:

Additional Info: Usable with sliding layer out of felt or PP,

for an easy click into the glider. Sliding layers to be ordered separately! Important: The gliders aren't allowed to be used without the sliding layers in no

case!!!

PP Material: Standard-Colour: black





Order No.	Tube outside- Ø D	Length L	Width B	Height H	Height h	Radius R	Spacing A/A1	Item	Colour	PU*	MOQ**
093900220001000	22	90	32	70	5,7	72	31,5/47,5	Schalengl eiter ohne Glei teinsatz	black	500	-
084900220001000	22	48		5,7				Gleitkapp e ohne Gl eiteinsatz	black	500	-
050901220004000				2				Gleiteins atz mit PP	nature	500	-
050901220001/FI				4				Gleiteins atz mit Filz	black	500	-

YSG 1

Long glides for round tubes

Application: shell / saddle feet glides

Additional Info: optionally available with welded felt

Material: polyamide / felt Standard-Colour: black, uncoloured



Order No.	For tube outside Ø mm	Length L mm	Width W mm	Height H1 mm	Pin spacing L1 mm	Pin Ø D1	Height H mm	Felt height mm	Colour	PU*	MOQ**
094400180001000	18-22	99,0	14,2	5,0	64,0	9,3	16,0	-	black	1000	2000
094400180004000	18-22	99,0	14,2	5,0	64,0	9,3	16,0	-	nature	1000	2000
094400220001000	22-25	99,0	17,0	5,0	64,0	9,3	16,0	-	black	500	-
094400220004000	22-25	99,0	17,0	5,0	64,0	9,3	16,0	-	nature	1000	1000
094400180001/FI	18-22	99,0	14,2	5,0	64,0	9,3	16,0	2,0	black	1000	-
094400180004/FI	18-22	99,0	14,2	5,0	64,0	9,3	16,0	2,0	nature	1000	2000
094400220001/FI	22-25	99,0	17,0	5,0	64,0	9,3	16,0	2,0	black	500	1000
094400220004/FI	22-25	99,0	17,0	5,0	64,0	9,3	16,0	2,0	nature	200	1000

Please note that the product illustrations are exemplary images that could deviate from the ordered/delivered products.

All of the dimensions are in mm should nothing to the contrary be stated.

**PU = Packaging Unit, SW = Spanner opening, n.w. = not detachable, o. K. = excl. The head, o. B. = excl. The collar, m. R. = with the radius, MOQ = Minimum Order Quantity.

** MOQ: Parts with MOQ, set-up costs may apply.

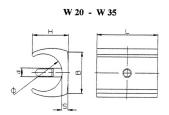
Clamping (snap on) saddle feet

Application: shell / saddle feet glides

Additional Info: optionally available with welded felt

Material: polyethylene









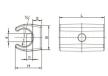
Order No.	Article	For tube outside Ø	Length L	Width W	Height H	Pin d	Support S	Colour	PU*	MOQ**
091000200001000	W 20	18-20	28,5	20,0	18,0	5,7	4,0	black	1000	-
091000220001000	W 22	20-22	29,0	22,0	20,0	5,7	4,0	black	1000	-
091000250001000	W 25	22-25	43,5	23,5	21,5	5,7	4,0	black	1000	-
091000300001000	W 30	28-30	43,0	28,5	24,5	5,7	4,0	black	500	-
091000320001000	W 32	30-32	43,0	29,5	26,0	5,7	4,0	black	500	-
091000350001000	W 35	32-35	42,5	30,0	26,5	5,7	4,0	black	500	-

Clamping (snap on) saddle feet

Application: shell / saddle feet glides

Additional Info: without pin Material: polyethylene Standard-Colour: black









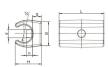
Order No.	Article	For tube outside Ø	Length L	Width W	Height H	Support S	Hole Ø d	Colour	PU*	MOQ**
091000120001000										

Clamping (snap on) saddle feet

Application: shell / saddle feet glides

Additional Info: with pin Material: polyethylene Standard-Colour: black

W-12 1





Order No.	Article	For tube outside Ø	Length L	Width W	Height H	Support S	Pin Ø d x Height h	Colour	PU*	MOQ**
091100120001000	W 12	12,0	30,0	16,0	17,6	6,0	5,3 x 4	black	1000	-

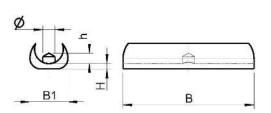


Saddle feet WA

Application: shell / saddle feet glides

Additional Info: optionally available with welded felt

Material: polypropylene Standard-Colour: black, uncoloured







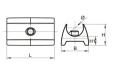
Order No.	For tube outside Ø mm	Width W	Width W1	Pin Ø d	Pin height h	Height floor-pin H	Colour	PU*	MOQ**
AGK13500001000	10 - 11	50	13	3,8	2,5	3	black	500	500
AGK13500004000	10 - 11	50	13	3,8	2,5	3	nature	500	500
AGK14500001000	12 - 13	50	13	4,5	2,5	3	black	500	500
AGK14500004000	12 - 13	50	13	4,5	2,5	3	nature	500	500
AGK16500001000	13 - 14	50	13	4,5	2,5	3	black	500	500
AGK16500004000	13 - 14	50	13	4,5	2,5	3	nature	500	500
AGK18500001000	15 - 16	50	13	4,5	2,5	3	black	250	-
AGK18500004000	15 - 16	50	13	4,5	2,5	3	nature	250	-
AGKF13500001000	10 - 11	50	13	3,8	2,5	4	black	500	500
AGKF13500004000	10 - 11	50	13	3,8	2,5	4	nature	500	500
AGKF14500001000	12 - 13	50	13	4,5	2,5	4	black	500	500
AGKF14500004000	12 - 13	50	13	4,5	2,5	4	nature	500	500
AGKF16500001000	13 - 14	50	13	4,5	2,5	4	black	500	500
AGKF16500004000	13 - 14	50	13	4,5	2,5	4	nature	500	500
AGKF18500001000	15 - 16	50	13	4,5	2,5	4	black	500	500
AGKF18500004000	15 - 16	50	13	4,5	2,5	4	nature	500	500

WK

Clamping (snap on) saddle feet

Application: shell / saddle feet glides

Material: polypropylene









Clamping (snap on) saddle feet with felt slide base

WKF

Application: shell / saddle feet glides

Material: polypropylene Standard-Colour: black





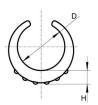
Order No.	For tube outside Ø mm	Length L	Width W	Height H	Height H1	Pin Ø d	Pin length h	Colour	PU*	MOQ**
ASTARP10-11SF0001000	10-11	28,0	16,5	12,5	6,0	4,3	3,5	black	250	250
ASTARP12-13SF0001000	12-13	28,0	20,0	15,0	7,0	4,9	4,0	black	250	250
ASTARP14-15SF0001000	14-15	28,0	23,0	18,0	8,0	4,9	4,2	black	250	250
ASTARP15-16SF0001000	15-16	28,0	26,0	20,0	9,0	5,8	4,6	black	250	250

Saddle feet for round tubes without pin

Application: shell / saddle feet glides

Material: polyethylene









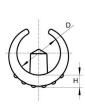
Order No.	For tube outside Ø	Length L	Width W	Height H	Colour	PU*	MOQ**
090100140001000	14-16	18.0	18.5	3.5	black	5000	5000
090100160001000	16-18	19,0	20,5	3,5	black	4000	4000
090100180001000	18-20	20,0	22,0	3,5	black	2000	-
090100200001000	20-22	22,0	24,5	4,0	black	1000	3000
090100240001000	24-26	25,0	28,0	4,0	black	2000	-
090100280001000	28	30,0	32,0	5,5	black	1000	-

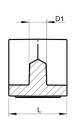
Saddle feet for round tubes with pin

Application: shell / saddle feet glides

Material: polyethylene Standard-Colour: black











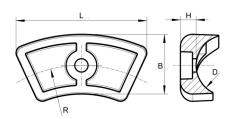
Order No.	For tube outside Ø	Length L	Width W	Pin Ø D1	Height H	Colour	PU*	MOQ**
090110140001000	14-16	18,0	18,5	5,5	3,5	black	2000	-
090110160001000	16-18	19,0	20,5	5,5	3,5	black	1000	-
090110180001000	18-20	20,0	22,0	5,5	3,5	black	2000	-
090110200001000	20-22	22,0	24,5	5,5	4,0	black	4000	-
090110240001000	24-26	25,0	28,0	5,5	4,0	black	2000	-
090120240001000	24-26	25,0	28,5	7,5	5,0	black	2000	4000
090120280001000	28	30,0	32,0	7,5	5,5	black	1000	-

Saddle feet for curved tubes

Application: shell / saddle feet glides

Material: polypropylene





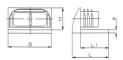


Order No.	For tube outside Ø	Radius R	Height H	Width W	Hole Ø	Countersink Ø	Colour	PU*	MOQ**
092110200001000	20,0-22,0	43,5	8,0	22,0	5,5	11,0	black	1000	2000
092110220001000	22,0-23,5	42,8	7,3	23,5	5,5	11,0	black	1000	2000
092110230001000	23,5-25,0	42,0	6,5	25,0	5,5	11,0	black	1000	-

Angled glides for swivel base tubes

Application: angled glides Material: polyethylene Standard-Colour: black





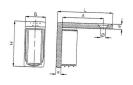


Order No.	Tube dimension	Width W	Height H	Length L	Length L1	Support d	Colour	PU*	MOQ**
081030150001000	30x15x1-2	30,0	18,0	32,0	27,5	3,0	black	1000	1000
081030200001000	30x20x1-2	30,3	23,0	32,0	27,0	3,0	black	1000	-
081040200001000	40x20x1-2	40,5	23,0	33,0	26,0	3,0	black	1000	-
081050200001000	50x20x1-2	51,5	25,0	33,0	27,0	3,0	black	1000	-

Angled glides for swivel base tubes

Application: angled glides Material: polyethylene Standard-Colour: black









80020200001000	20x20x1-2									
80020200001000	20x20x1-2									
		20,0x25,0	28,5	24,5	5,0	5,2	5,0	black	1000	-
80025250001000	25x25x1-2	25,0x30,0	29,0	15,0	5,0	5,5	5,0	black	1000	-
80030300001000	30x30x1-2	30,0x35,0	39,0	24,5	5,0	5,5	5,0	black	1000	-
80030150001000	30x15x1-2	15,0x37,0	40,0	19,5	7,0	5,0	3,0	black	1000	-
80030200001000	30x20x1-2	20,0x35,0	37,0	25,5	5,0	5,2	5,0	black	1000	-
80030250001000	30x25x1-2	25,0x36,0	44,5	20,0	6,0	5,2	5,5	black	1000	1000
80035200001000	35x20x1-2	20,0x40,0	40,0	25,5	5,0	5,2	5,0	black	1000	1000
80035250001000	35x25x1-2	25,0x40,0	25,0		5,0	ohne	5,0	black	1000	1000
80040200001000	40x20x1-2	20,0x45,0	55,0	40,5	5,0	5,2	5,0	black	1000	-
80040250001000	40x25x1-2	25,0x48,0	45,0	31,0	8,0	5,5	5,0	black	1000	-
80050200001000	50x20x1-2	20,0x55,0	33,5		5,0	ohne	5,0	black	1000	1000
80050250001000	50x25x1-2	25,0x58,0	54,0	40,0	8,0	5,2	5,0	black	500	-
80050300001000	50x30x1-2	30,0x57,0	40,0	25,5	7,0	5,2	5,0	black	500	-

Please note that the product illustrations are exemplary images that could deviate from the ordered/delivered products.

All of the dimensions are in mm should nothing to the contrary be stated.

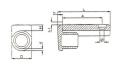
**PU = Packaging Unit, SW = Spanner opening, n.w. = not detachable, o. K. = excl. The head, o. B. = excl. The collar, m. R. = with the radius, MOQ = Minimum Order Quantity.

** MOQ: Parts with MOQ, set-up costs may apply.

Angled glides for ends of traverses

Application: angled glides Material: polyethylene Standard-Colour: black, uncoloured







Order No.	Tube outside Ø	Length L	Tab H	Head h	Spacing S	Hole Ø	Colour	PU*	MOQ**
096020200001000	20x2	46,0	4,8	7,0		ohne	black	1000	-
096020200004000	20x2	46,0	4,8	7,0		ohne	nature	500	500
096025200001000	25x2	65,5	7,5	5,5	49,0	5,2	black	1000	-
096025200004000	25x2	65,5	7,5	5,5	49,0	5,2	nature	1000	-
096028200001000	28x2	64,5	7,5	6,0	48,5	5,2	black	500	-
096028200004000	28x2	64,5	7,5	6,0	48,5	5,2	nature	500	500
096030200001000	30x2	44,7	6,0	7,0	20,5	5,2	black	500	-
096030200004000	30x2	44,7	6,0	7,0	20,5	5,2	nature	500	500
096032150001000	32x1,5	52,0	8,2	6,0	29,0	5,5	black	500	-
096032150004000	32x1,5	52,0	8,2	6,0	29,0	5,5	nature	500	500
096035150001000	35x1,5	52,0	6,0	7,5	28,0	5,2	black	500	-
096035150004000	35x1,5	52,0	6,0	7,5	28,0	5,2	nature	500	500
096035200001000	35x2	52,0	6,0	7,5	27,5	5,5	black	500	-
096035200004000	35x2	52,0	6,0	7,5	27,5	5,5	nature	500	-
096035250001000	35x2,5	52,0	6,0	7,5	28,0	5,2	black	500	500
096035250004000	35x2,5	52,0	6,0	7,5	28,0	5,2	nature	500	500
096038200001000	38x2	52,0	8,2	6,5	29,5	5,5	black	500	-
096038200004000	38x2	52,0	8,2	6,5	29,5	5,5	nature	500	500
096040250001000	40x2,5	52,0	6,0	6,5	28,0	5,2	black	500	-
096040250004000	40x2,5	52,0	6,0	6,5	28,0	5,2	nature	500	500

Please note that the product illustrations are exemplary images that could deviate from the ordered/delivered products.

All of the dimensions are in mm should nothing to the contrary be stated.

**PU = Packaging Unit, SW = Spanner opening, n.w. = not detachable, o. K. = excl. The head, o. B. = excl. The collar, m. R. = with the radius, MOQ = Minimum Order Quantity.

** MOQ: Parts with MOQ, set-up costs may apply.

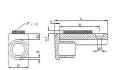
ZF



Angled glides for ends of traverses with felt slide

base

Application: angled glides Material: polyethylene Standard-Colour: black, uncoloured





Order No.	Tube outside Ø	Length L	Loop H	Head h	Spacing S	Hole Ø	Felt height h1	Colour	PU*	MOQ**
096525200001000	25x2	65,5	7,5	5,5	49,0	5,2	3,5	black	250	-
096525200004000	25x2	65,5	7,5	5,5	49,0	5,2	3,5	nature	500	=
096528200001000	28x2	64,5	7,5	6,0	48,5	5,2	4,0	black	500	1500
096530200001000	30x2	44,7	6,0	7,0	20,5	5,2	4,0	black	100	300
096532150001000	32x1,5	52,0	8,2	6,0	29,0	5,5	4,0	black	500	500
096535150001000	35x1,5	52,0	6,0	7,5	28,0	5,2	4,0	black	500	500
096535200001000	35x2	52,0	6,0	7,5	27,5	5,5	4,0	black	500	-
096535200004000	35x2	52,0	6,0	7,5	27,5	5,5	4,0	nature	500	500

Please note that the product illustrations are exemplary images that could deviate from the ordered/delivered products.

All of the dimensions are in mm should nothing to the contrary be stated.

**PU = Packaging Unit, SW = Spanner opening, n.w. = not detachable, o. K. = excl. The head, o. B. = excl. The collar, m. R. = with the radius, MOQ = Minimum Order Quantity.

** MOQ: Parts with MOQ, set-up costs may apply.



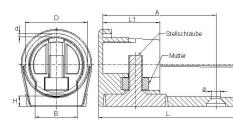




ZV

Angled glides, adjustable

Application: angled glides Material: polyamide Standard-Colour: black





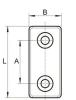
Order No.	For tube outside Ø	Length	Height	Width	Hole spacing	Shaft length	Ø	Adjusting screw	Colour	PU*	MOQ**
		L	Н	В	Α	L1	D1				
096128200001SET	28,0 x 2,0	63,9	5,4	16,6	48,0	25,5	5,3	M 8 x 30	black	250	750
096130200001SET	30,0 x 2,0	69,0	6,0	19,5	53,0	27,5	5,3	M 8 x 30	black	200	-
096135150001SET	35,0 x 1,5	79,7	5,3	23,1	64,6	32,4	5,3	M 8 x 30	black	150	600
096135200001SET	35,0 x 2,0	80,5	6,0	23,1	64,5	32,5	5,3	M 8 x 30	black	250	-
096140250001SET	40,0 x 2,5	92,0	6,0	25,0	76,0	37,5	5,3	M 8 x 30	black	100	600

Bases (glides) with fixing hole

Application: plates / glides for flat irons Additional Info: optionally available with welded felt

Material: polyethylene Standard-Colour: black, uncoloured









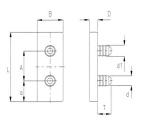
Order No.	Dimension	Length	Width	Height	Spacing	Hole Ø	Colour	PU*	MOQ**
		L	В	н	Α	D			
084040200001000	40x20x5	43,3	19,5	4,9	26,2	5,0	black	1000	-
084040200004000	40x20x5	43,3	19,5	4,9	26,2	5,0	nature	1000	2000
084140200001000	40x20x8	42,5	20,3	8,0	27,5	5,0	black	2500	-
084140200004001	40x20x8	42,5	20,3	8,0	27,5	5,0	nature	500	2500
084045280001000	45x28x5	44,1	27,5	4,8	26,2	5,0	black	500	2500
084045280004000	45x28x5	44,1	27,5	4,8	26,2	5,0	nature	500	2500
084150250001000	50x25x8	50,6	24,8	8,1	32,0	5,2	black	1000	-
084150250004000	50x25x8	50,6	24,8	8,1	32,0	5,2	nature	1000	2000
084065250001000	65x25x5	65,9	24,9	5,1	36,1	5,3	black	1000	-
084065250004000	65x25x5	65,9	24,9	5,1	36,1	5,3	nature	1000	-

Bases (glides) with adaptor ends

Application: plates / glides for flat irons Additional Info: optionally available with welded felt

Material: polyethylene Standard-Colour: black, uncoloured







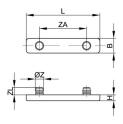
Order No.	Dimension	Length	Width	Height	Spacing	Spacing	Pin Ø	T	Colour	PU*	MOQ**
		L	В	Н	Α	A1	d d1				
085025120001001	25x12x5	24,9	11,9	4,9	11,6	6,3	5,8/6,5	9,8	black	1000	-
085025120004000	25x12x5	24,9	11,9	4,9	11,6	6,3	5,8/6,5	9,8	nature	1000	-
085030150001000	30x15x5	29,7	15,1	4,8	12,1	6,7	5,7/6,2	10,1	black	500	-
085030150004000	30x15x5	29,7	15,1	4,8	12,1	6,7	5,7/6,2	10,1	nature	500	5000
085040200001000	40x20x5	40,4	20,3	5,9	21,8	9,7	7,2/8,1	10,1	black	1000	-
085040200004000	40x20x5	40,4	20,3	5,9	21,8	9,7	7,2/8,1	10,1	nature	1000	-
085050190001000	50x19x5	49,6	19,0	6,0	21,1	13,9	6,9/7,9	9,8	black	1000	-
085050190004000	50x19x5	49,6	19,0	6,0	21,1	13,9	6,9/7,9	9,8	nature	1000	1000
085050270001000	50x27x5	49,5	27,0	5,9	20,7	14,6	6,9/7,9	9,8	black	1000	-
085050270004000	50x27x5	49,5	27,0	5,9	20,7	14,6	6,9/7,9	9,8	nature	1000	1000

Long glides for rectangular/square tubes and flat material

plates / glides for flat irons Application: Material: polyethylene / polyamide/felt

Standard-Colour: black, uncoloured







Order No.	Material	Length	Width	Height	Pin spacing	Pin Ø	Pin length	Colour	PU*	MOQ**
		L	В	Н	ZA	Z	ZL			
094513500001000	PA	50	6	4	32	5,8	5	black	1000	-
094513500004000	PA	50	6	4	32	5,8	5	nature	5000	5000
094503500001000	PE	50	6	4	32	5,8	5	black	1000	2000
094503500004000	PE	50	6	4	32	5,8	5	nature	1000	2000
094513510001000	PA	50	6	4	32	5,8	10	black	1000	-
094513510004000	PA	50	6	4	32	5,8	10	nature	1000	2000
094503510001000	PE	50	6	4	32	5,8	10	black	2500	2500
094503510004000	PE	50	6	4	32	5,8	10	nature	2500	2500
094511500001000	PA	50	10	4	32	5,8	5	black	1000	-
094511500004000	PA	50	10	4	32	5,8	5	nature	1000	2000
094501500001000	PE	50	10	4	32	5,8	5	black	1000	-
094501500004000	PE	50	10	4	32	5,8	5	nature	1000	2000
094511510001000	PA	50	10	4	32	5,8	10	black	5000	-
094511510004000	PA	50	10	4	32	5,8	10	nature	5000	-
094501510001000	PE	50	10	4	32	5,8	10	black	1000	2000
094501510004000	PE	50	10	4	32	5,8	10	nature	1000	2000
094513800001000	PA	80	6	4	64	5,8	5	black	1000	2000
094513800004000	PA	80	6	4	64	5,8	5	nature	1000	2000
094503800001000	PE	80	6	4	64	5,8	5	black	1000	2000
094503800004000	PE	80	6	4	64	5,8	5	nature	1000	2000
094513810001000	PA	80	6	4	64	5,8	10	black	500	1500
094513810004000	PA	80	6	4	64	5,8	10	nature	500	1500
094503810001000	PE	80	6	4	64	5,8	10	black	1000	2000
094503810004000	PE	80	6	4	64	5,8	10	nature	1000	2000
094512800001000	PA	80	8	4	64	5,8	5	black	1000	-
094512800004000	PA	80	8	4	64	5,8	5	nature	1000	2000
094502800001000	PE	80	8	4	64	5,8	5	black	2500	2500
094502800004000	PE	80	8	4	64	5,8	5	nature	2500	2500
094512810001000	PA	80	8	4	64	5,8	10	black	1000	2000
094512810004000	PA	80	8	4	64	5,8	10	nature	1000	2000
094502810001000	PE	80	8	4	64	5,8	10	black	1000	2000

Please note that the product illustrations are exemplary images that could deviate from the ordered/delivered products.

All of the dimensions are in mm should nothing to the contrary be stated.

**PU = Packaging Unit, SW = Spanner opening, n.w. = not detachable, o. K. = excl. The head, o. B. = excl. The collar, m. R. = with the radius, MOQ = Minimum Order Quantity.

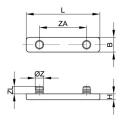
** MOQ: Parts with MOQ, set-up costs may apply.

Long glides for rectangular/square tubes and flat material

plates / glides for flat irons Application: Material: polyethylene / polyamide/felt

Standard-Colour: black, uncoloured







Order No.	Material	Length	Width	Height	Pin spacing	Pin Ø	Pin length	Colour	PU*	MOQ**
		L	В	Н	ZA	Z	ZL			
094502810004000	PE	80	8	4	64	5,8	10	nature	1000	2000
094511800001000	PA	80	10	4	64	5,8	5	black	1000	2000
094511800004000	PA	80	10	4	64	5,8	5	nature	1000	2000
094501800001000	PE	80	10	4	64	5,8	5	black	500	1500
094501800004000	PE	80	10	4	64	5,8	5	nature	500	1500
094511810001000	PA	80	10	4	64	5,8	10	black	1000	2000
094511810004000	PA	80	10	4	64	5,8	10	nature	1000	2000
094501810001000	PE	80	10	4	64	5,8	10	black	1000	2000
094501810004000	PE	80	10	4	64	5,8	10	nature	1000	2000
094510800001000	PA	80	14,2	4	64	5,8	5	black	1000	-
094510800004000	PA	80	14,2	4	64	5,8	5	nature	1000	2000
094500800001000	PE	80	14,2	4	64	5,8	5	black	1000	2000
094500800004000	PE	80	14,2	4	64	5,8	5	nature	1000	2000
094510810001000	PA	80	14,2	4	64	5,8	10	black	1000	-
094510810004000	PA	80	14,2	4	64	5,8	10	nature	1000	2000
094500810001000	PE	80	14,2	4	64	5,8	10	black	1000	-
094500810004000	PE	80	14,2	4	64	5,8	10	nature	1000	2000
094500800001/FI	PE	80	14,2	4	64	5,8	5	black	500	-
094500800004/FI	PE	80	14,2	4	64	5,8	5	nature	500	1500
094500810001/FI	PE	80	14,2	8	64	5,8	10	black	500	-
094500810004/FI	PE	80	14,2	8	64	5,8	10	nature	500	1500



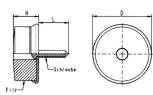
Furniture glides with screw fastening and felt slide

QFS

base

Application: furniture glides Material: stainless steel and felt

Standard-Colour: metal






Order No.	Outside Ø	Approx. height	Approx. thread reach	10000	Colour	PU*	MOQ**
	D	H	L				
D85400180004000	18,4	9,0	15,0		metallic	100	-
D85400200004000	20,3	9,0	15,0		metallic	100	-
D85400220004000	22,4	9,5	15,0		metallic	100	-
D85400240004000	24,4	10,0	15,0		metallic	100	-
D85400280004000	28,4	10,7	15,0		metallic	100	-
D85400300004000	30,2	10,4	15,0		metallic	100	-
D85400350004000	35,2	11,0	18,5		metallic	100	-

Furniture glides with nail

Application: furniture glides Material: polyamide Standard-Colour: brown, uncoloured







Order No.	Head Ø	Length x Width	Height	Spacing	Approx. pin length	Material	Colour	PU*	MOQ**
	D	LxB	Н	Α					
D85100150004000	15,0	-	5,0	mittig	15	HDPE	nature	100	-
D85100151059000	15,0	-	5,0	mittig	15	HDPE	brown	100	-
D85100180004000	18,0	-	5,3	mittig	16	HDPE	nature	100	-
D85100181059000	18,0	-	5,3	mittig	16	HDPE	brown	100	-
D85100200004000	20,3	-	5,3	mittig	16	HDPE	nature	100	-
D85100201059000	20,3	-	5,3	mittig	16	HDPE	brown	100	-
D85100220004000	22,0	-	5,3	mittig	16	HDPE	nature	100	-
D85100221059000	22,0	-	5,3	mittig	16	HDPE	brown	100	-
D85100250004000	25,0	-	5,8	mittig	16	PA	nature	100	-
D85100251059000	25,0	-	5,8	mittig	16	PA	brown	100	-
D85100300004000	29,2	-	5,0	mittig	16	PA	nature	100	-
D85100301059000	29,2	-	5,0	mittig	16	PA	brown	100	-
D85135180004000	-	35,0x18,0	5,1	17,3	11	HDPE / PA	nature	100	-
D85135181059000	-	35,0x18,0	5,1	17,3	11	HDPE / PA	brown	100	-
D85144180004000	-	44,0x18,0	5,4	25,5	13	HDPE / PA	nature	100	-
D85144181059000	-	44,0x18,0	5,4	25,5	13	HDPE / PA	brown	100	-
D85144200004000	-	44,5x20,0	5,0	25,5	12	HDPE / PA	nature	100	-
D85144201059000	-	44,5x20,0	5,0	25,5	12	HDPE / PA	brown	100	-

Please note that the product illustrations are exemplary images that could deviate from the ordered/delivered products.

All of the dimensions are in mm should nothing to the contrary be stated.

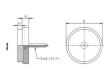
**PU = Packaging Unit, SW = Spanner opening, n.w. = not detachable, o. K. = excl. The head, o. B. = excl. The collar, m. R. = with the radius, MOQ = Minimum Order Quantity.

** MOQ: Parts with MOQ, set-up costs may apply.

Furniture glides with nail and felt slide base

QSF

Application: furniture glides Material: polyamide Standard-Colour: brown, uncoloured





Order No.	Head Ø	LengthxWidth	Height	Spacing	Approx. pin length	Colour	PU*	MOQ**
	D	L x B	H x h1	Α				
D85200160004000	16,4	-	9,5	_	15,5	nature	100	-
D85200161059000	16,4	-	9,5	_	15,5	brown	100	-
D85200200004000	20,7	-	9,5	-	16,5	nature	100	-
D85200201059000	20,7	_	9,5	-	16,5	brown	100	-
D85200240004000	24,0	-	9,5	-	16,5	nature	100	-
D85200241059000	24,0	-	9,5	-	16,5	brown	100	-
D85200280004000	27,5	-	9,5	_	16,5	nature	100	-
D85200281059000	27,5	-	9,5	-	16,5	brown	100	-
D85200320004000	32,3	-	9,5	-	15,0	nature	100	-
D85200321059000	32,3	-	9,5	-	15,0	brown	100	-
D85231180002000	-	31,1x18,3	12,3	17,5	12,0	grey	100	100
D85231180004000	-	31,1x18,3	12,3	17,5	12,0	nature	100	-
D85231181059000	-	31,1x18,3	12,3	17,5	12,0	brown	100	-
D85238180002000	-	37,8x18,2	12,3	25,6	12,5	grey	100	100
D85240250002000	-	39,6x25,3	12,3	25,3	12,5	grey	100	100

Please note that the product illustrations are exemplary images that could deviate from the ordered/delivered products.

All of the dimensions are in mm should nothing to the contrary be stated.

**PU = Packaging Unit, SW = Spanner opening, n.w. = not detachable, o. K. = excl. The head, o. B. = excl. The collar, m. R. = with the radius, MOQ = Minimum Order Quantity.

** MOQ: Parts with MOQ, set-up costs may apply.



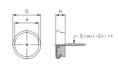
Furniture glides with nail and stainless steel slide

QSM

base

Application: furniture glides

polyvinyl chloride / steel / stainless steel Material:



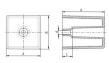


Order No.	Metal cap Ø	Plastic Ø	Height	Approx. pin length	Colour	PU*	MOQ**
	D	d	н				
D85300180001000	18,3	15,0	10,0	15,0	black	100	400
D85300200001000	20,1	17,0	10,0	15,0	black	100	400
D85300230001000	23,0	20,0	10,0	15,0	black	100	400
D85300270001000	27,0	23,0	11,3	15,0	black	100	400
D85300300001000	30,3	27,0	10,0	15,0	black	100	400
D85300400001000	39,5	33,5	11,0	27,0	black	100	100

Square upholstery glides

Application: furniture glides / device feet Material: acrylonitrile butadiene styrene







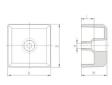
Order No.	Dimension	Height	Length	Hole Ø	Colour	PU*	MOQ**
	AxB	Н	L	d			
888150010001000	50,0x50,0	61,9	15,0	6,2	black	300	900
888150020001000	50,0x50,0	30,0	15,0	6,2	black	500	1000

Chamfered upholstery glides

Application: furniture glides

Material: acrylonitrile butadiene styrene







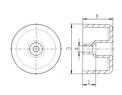
Order No.	Dimension	Height	Length	Hole Ø	Colour	PU*	MOQ**
	ΑxΒ	Н	L	d			
888150030001000	50,0x50,0	30,0	15,0	6,2	black	500	1000

Round upholstery glides

Application: furniture glides / device feet

Material: polypropylene







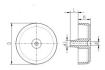
Order No.	Outside Ø	Height	Hole	Length	Colour	PU*	MOQ**
	D	Н	d	L			
888130020001000	49,8	29,6	6,0	13,0	black	500	-

Round upholstery glides

Application: furniture glides / device feet

Material: polyethylene







Order No.	Outside Ø	Height	Shaft Ø	Shaft length	Hole Ø	Colour	PU*	MOQ**
	D	Н	d1	L	d			
888130010001000	50,0	15,0	8,0	10	4,2	black	1000	2000

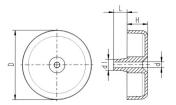
Slide washers with drill hole for countersunk

screws

Application: furniture glides / device feet

Material: polyamide Standard-Colour: black









Order No.	Outside Ø	Height	Hole	Colour	PU*	MOQ**
	D	Н	d			
088301050001001	30,0	10,0	6,2	black	500	_
088401060001000	40,0	10,0	6,2	black	1000	-

Stacking protection elements for round tubes

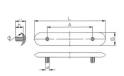
Application: stacking protection

Additional Info: Attention! The items are delivered

slightly bent.

Material: polyethylene







Order No.		Length x Width	Spacing	Pin Ø	Height	Height	Colour	PU*	MOQ**
		LxB	A	d	h	Н			
094200180001000	18-22	100x11,8	64,0	5,3	10,3	13,8	black	1000	-
094200220001000	22-25	100x14,5	64,0	5,3	11,0	14,0	black	1000	-
094200280001000	28-30	100x17,2	64,0	5,3	11,0	14,5	black	1000	2000

Stack protection elements for round tubes

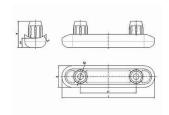
Application: stacking protection

Material: polypropylene / ethylene-propylene-

rubber

Standard-Colour: grey







Order No.	Tube outside Ø	Length	Spacing	Width	Height	Height	Pin Ø	Colour	PU*	MOQ**
		L	L1	В	h	H1				
099910102612000	20-25	60,0	36,0	14,0	17,0	6,0	9,0	grey	1000	-



Fastening rivets

Application: accessories

Additional Info: for angled glides and plates

Material: polyamide Standard-Colour: black



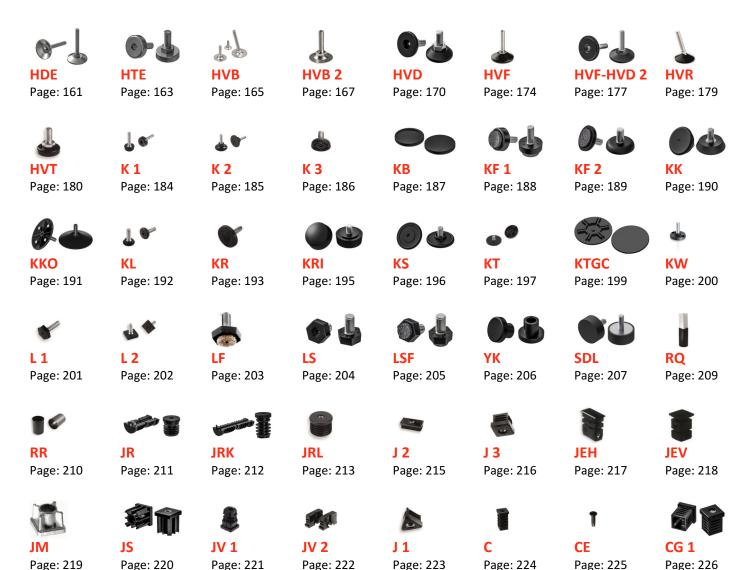


Order No.	Instructions for use	Colour	PU*	MOQ**
090000550001000	Stift Ø 3,5 mm - zum Spreizen einschlagen	black	20000	20000



Adjustment screws and threaded bushings

Tapped bushings for oval, triangular, square, rectangular, and round tubes. Height adjustment screws, adjuster plates, adjustment screws, machine and device bases and feet.





HDE

Adjustment screws

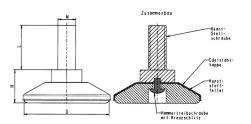
Application: height adjustment screws

Additional Info: with zinc-plated screws, mounted, with

stainless steel cover

polypropylene / stainless steel cap Material:

Standard-Colour: metal





Order No.	Article	Hexagon screw	Plate Ø	Height	Colour	PU*	MOQ**
		MxL	D	Н			
760130010001/ES	HDE 30, M 8x16	M 8x16	30	16,5	black	200	400
760130020001/ES	HDE 30, M 8x20	M 8x20	30	16,5	black	400	400
760130030001/ES	HDE 30, M 8x30	M 8x30	30	16,5	black	200	400
760130040001/ES	HDE 30, M 8x40	M 8x40	30	16,5	black	200	400
760130050001/ES	HDE 30, M 8x50	M 8x50	30	16,5	black	100	400
760130060001/ES	HDE 30, M 8x60	M 8x60	30	16,5	black	100	400
760130070001/ES	HDE 30, M 8x70	M 8x70	30	16,5	black	100	400
760130210001/ES	HDE 30, M 10x16	M 10x16	30	17,5	black	200	400
760130220001/ES	HDE 30, M 10x20	M 10x20	30	17,5	black	200	400
760130230001/ES	HDE 30, M 10x30	M 10x30	30	17,5	black	200	400
760130240001/ES	HDE 30, M 10x40	M 10x40	30	17,5	black	100	400
760130250001/ES	HDE 30, M 10x50	M 10x50	30	17,5	black	100	400
760130260001/ES	HDE 30, M 10x60	M 10x60	30	17,5	black	200	400
760130270001/ES	HDE 30, M 10x70	M 10x70	30	17,5	black	100	400
760138010001/ES	HDE 38, M 8x16	M 8x16	38	17,0	black	200	400
760138020001/ES	HDE 38, M 8x20	M 8x20	38	17,0	black	100	400
760138030001/ES	HDE 38, M 8x30	M 8x30	38	17,0	black	100	400
760138040001/ES	HDE 38, M 8x40	M 8x40	38	17,0	black	100	400
760138050001/ES	HED 38, M 8x50	M 8x50	38	17,0	black	100	400
760138060001/ES	HDE 38, M 8x60	M 8x60	38	17,0	black	300	600
760138070001/ES	HDE 38, M 8x70	M 8x70	38	17,0	black	100	400
760138210001/ES	HDE 38, M 10x16	M 10x16	38	18,0	black	100	400
760138220001/ES	HDE 38, M 10x20	M 10x20	38	18,0	black	100	400
760138230001/ES	HDE 38, M 10x30	M 10x30	38	18,0	black	100	400
760138240001/ES	HDE 38, M 10x40	M 10x40	38	18,0	black	100	400
760138250001/ES	HDE 38, M 10x50	M 10x50	38	18,0	black	100	400
760138260001/ES	HDE 38, M 10x60	M 10x60	38	18,0	black	100	400
760138270001/ES	HDE 38, M 10x70	M 10x70	38	18,0	black	50	400
760148010001/ES	HDE 48, M 8x16	M 8x16	48	17,0	black	100	400
760148020001/ES	HDE 48, M 8x20	M 8x20	48	17,0	black	250	500
760148030001/ES	HDE 48, M 8x30	M 8x30	48	17,0	black	100	400

Please note that the product illustrations are exemplary images that could deviate from the ordered/delivered products.

All of the dimensions are in mm should nothing to the contrary be stated.

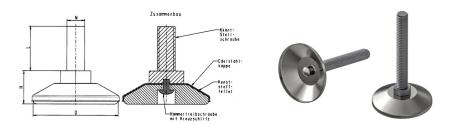
**PU = Packaging Unit, SW = Spanner opening, n.w. = not detachable, o. K. = excl. The head, o. B. = excl. The collar, m. R. = with the radius, MOQ = Minimum Order Quantity.

** MOQ: Parts with MOQ, set-up costs may apply.

HDE

Application: height adjustment screws Material: polypropylene / stainless steel cap

Standard-Colour:



Order No.	Article	Hexagon screw	Plate Ø	Height	Colour	PU*	MOQ**
		MxL	D	H			
760148040001/ES	HDE 48, M 8x40	M 8x40	48	17,0	black	50	400
760148050001/ES	HDE 48, M 8x50	M 8x50	48	17,0	black	50	400
760148060001/ES	HDE 48, M 8x60	M 8x60	48	17,0	black	100	400
760148070001/ES	HDE 48, M 8x70	M 8x70	48	17,0	black	50	400
760148210001/ES		M 10x16	48	19,0	black	100	400
760148220001/ES	HDE 48, M 10x20	M 10x20	48	18,0	black	100	400
760148230001/ES	HDE 48, M 10x30	M 10x30	48	18,0	black	200	400
760148240001/ES	HDE 48, M 10x40	M 10x40	48	18,0	black	50	400
760148250001/ES	HDE 48, M 10x50	M 10x50	48	18,0	black	50	400
760148260001/ES	HDE 48, M 10x60	M 10x60	48	18,0	black	100	400
760148270001/ES	HDE 48, M 10x70	M 10x70	48	18,0	black	200	-

HTE

Adjustment screws

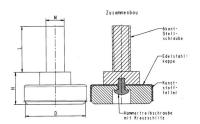
Application: height adjustment screws

Additional Info: with zinc-plated screws, mounted, with

stainless steel cover

polypropylene / stainless steel cap Material:

Standard-Colour: metal





Order No.	Article	Hexagon screw	Plate Ø	Height	Colour	PU*	MOQ**
		M x L	D	Н			
760123010001/ES	HTE 23, M 8x16	M 8x16	23	16	black	200	1000
760123020001/ES	HTE 23, M 8x20	M 8x20	23	16	black	200	-
760123030001/ES	HTE 23, M 8x30	M 8x30	23	16	black	200	1000
760123040001/ES	HTE 23, M 8x40	M 8x40	23	16	black	200	1000
760123050001/ES	HTE 23, M 8x50	M 8x50	23	16	black	200	1000
760123060001/ES	HTE 23, M 8x60	M 8x60	23	16	black	200	1000
760123070001/ES	HTE 23, M 8x70	M 8x70	23	16	black	200	1000
760123210001/ES	HTE 23, M 10x16	M 10x16	23	17	black	200	1000
760123220001/ES	HTE 23, M 10x20	M 10x20	23	17	black	200	1000
760123230001/ES	HTE 23, M 10x30	M 10x30	23	17	black	200	1000
760123240001/ES	HTE 23, M 10x40	M 10x40	23	17	black	100	1000
760123250001/ES	HTE 23, M 10x50	M 10x50	23	17	black	100	1000
760123260001/ES	HTE 23, M 10x60	M 10x60	23	17	black	100	1000
760123270001/ES	HTE 23, M 10x70	M 10x70	23	17	black	100	1000
760128010001/ES	HTE 28, M 8x16	M 8x16	28	16	black	200	1000
760128020001/ES	HTE 28, M 8x20	M 8x20	28	16	black	200	1000
760128030001/ES	HTE 28, M 8x30	M 8x30	28	16	black	200	1000
760128040001/ES	HTE 28, M 8x40	M 8x40	28	16	black	200	1000
760128050001/ES	HTE 28, M 8x50	M 8x50	28	16	black	200	1000
760128060001/ES	HTE 28, M 8x60	M 8x60	28	16	black	100	900
760128070001/ES	HTE 28, M 8x70	M 8x70	28	16	black	100	900
760128210001/ES	HTE 28, M 10x16	M 10x16	28	17	black	200	1000
760128220001/ES	HTE 28, M 10x20	M 10x20	28	17	black	200	1000
760128230001/ES	HTE 28, M 10x30	M 10x30	28	17	black	200	1000
760128240001/ES	HTE 28, M 10x40	M 10x40	28	17	black	100	900
760128250001/ES	HTE 28, M 10x50	M 10x50	28	17	black	100	900
760128260001/ES	HTE 28, M 10x60	M 10x60	28	17	black	100	900
760128270001/ES	HTE 28, M 10x70	M 10x70	28	17	black	100	900
760133010001/ES	HTE 33, M 8x16	M 8x16	33	16	black	200	1000
760133020001/ES	HTE 33, M 8x20	M 8x20	33	16	black	200	1000
760133030001/ES	HTE 33, M 8x30	M 8x30	33	16	black	100	900

Please note that the product illustrations are exemplary images that could deviate from the ordered/delivered products.

All of the dimensions are in mm should nothing to the contrary be stated.

**PU = Packaging Unit, SW = Spanner opening, n.w. = not detachable, o. K. = excl. The head, o. B. = excl. The collar, m. R. = with the radius, MOQ = Minimum Order Quantity.

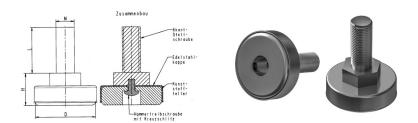
** MOQ: Parts with MOQ, set-up costs may apply.

HTE height adjustment screws

polypropylene / stainless steel cap Standard-Colour: metal

Application:

Material:



Order No.	Article	Hexagon screw	Plate Ø	Height	Colour	PU*	MOQ**
		M x L	D	H			
760133040001/ES	HTE 33, M 8x40	M 8x40	33	16	black	100	900
760133050001/ES	HTE 33, M 8x50	M 8x50	33	16	black	100	900
760133060001/ES	HTE 33, M 8x60	M 8x60	33	16	black	100	900
760133210001/ES	HTE 33, M 10x16	M 10x16	33	17	black	200	1000
760133220001/ES	HTE 33, M 10x20	M 10x20	33	17	black	100	900
760133230001/ES	HTE 33, M 10x30	M 10x30	33	17	black	250	-
760133240001/ES	HTE 33, M 10x40	M 10x40	33	17	black	100	900
760133250001/ES	HTE 33, M 10x50	M 10x50	33	17	black	100	900
760133260001/ES	HTE 33, M 10x60	M 10x60	33	17	black	100	900
760133270001/ES	HTE 33, M 10x70	M 10x70	33	17	black	100	900

HVB



Adjustment screws

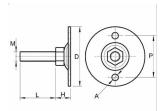
Application: height adjustment screws

Additional Info: mounted on swivelling, zinc-plated plate

with drill holes

Material: sheet steel, steel screws, zinc-plated

Standard-Colour: metal





Order No.	Plate Ø D	Hexagon screw	Height	Mounting hole	Hole spacing	sw	Colour	PU*	MOQ**
		MxL	Н	Α	Р				
760530010004000	30	M 8x16	11,0	4,0	24,3	13	zincplated	200	400
760530020004000	30	M 8x20	11,0	4,0	24,3	13	zincplated	200	400
760530030004000	30	M 8x30	11,0	4,0	24,3	13	zincplated	500	500
760530040004000	30	M 8x40	11,0	4,0	24,3	13	zincplated	200	-
760530050004000	30	M 8x50	11,0	4,0	24,3	13	zincplated	200	400
760530060004000	30	M 8x60	11,0	4,0	24,3	13	zincplated	200	400
760530070004000	30	M 8x70	11,0	4,0	24,3	13	zincplated	100	400
760530210004000	30	M 10x16	12,5	4,0	24,3	17	zincplated	200	400
760530220004000	30	M 10x20	12,5	4,0	24,3	17	zincplated	200	400
760530230004000	30	M 10x30	12,5	4,0	24,3	17	zincplated	200	-
760530240004000	30	M 10x40	12,5	4,0	24,3	17	zincplated	300	-
760530250004000	30	M 10x50	12,5	4,0	24,3	17	zincplated	300	600
760530260004000	30	M 10x60	12,5	4,0	24,3	17	zincplated	100	-
760530270004000	30	M 10x70	12,5	4,0	24,3	17	zincplated	100	400
760540010004000	40	M 8x16	11,0	5,0	30,0	13	zincplated	200	400
760540020004000	40	M 8x20	11,0	5,0	30,0	13	zincplated	200	400
760540030004000	40	M 8x30	11,0	5,0	30,0	13	zincplated	100	400
760540040004000	40	M 8x40	11,0	5,0	30,0	13	zincplated	100	400
760540050004000	40	M 8x50	11,0	5,0	30,0	13	zincplated	100	400
760540060004000	40	M 8x60	11,0	5,0	30,0	13	zincplated	100	400
760540070004000	40	M 8x70	11,0	5,0	30,0	13	zincplated	100	400
760540210004000	40	M 10x16	11,0	5,0	30,0	17	zincplated	200	400
760540220004000	40	M 10x20	11,0	5,0	30,0	17	zincplated	200	400
760540230004000	40	M 10x30	11,0	5,0	30,0	17	zincplated	100	400
760540240004000	40	M 10x40	11,0	5,0	30,0	17	zincplated	300	600
760540250004000	40	M 10x50	11,0	5,0	30,0	17	zincplated	100	400
760540260004000	40	M 10x60	11,0	5,0	30,0	17	zincplated	100	400
760540270004000	40	M 10x70	11,0	5,0	30,0	17	zincplated	100	-
760550010004000	50	M 8x16	12,5	5,5	35,0	13	zincplated	100	400
760550020004000	50	M 8x20	12,5	5,5	35,0	13	zincplated	100	400
760550030004000	50	M 8x30	12,5	5,5	35,0	13	zincplated	100	400

Please note that the product illustrations are exemplary images that could deviate from the ordered/delivered products.

All of the dimensions are in mm should nothing to the contrary be stated.

**PU = Packaging Unit, SW = Spanner opening, n.w. = not detachable, o. K. = excl. The head, o. B. = excl. The collar, m. R. = with the radius, MOQ = Minimum Order Quantity.

** MOQ: Parts with MOQ, set-up costs may apply.



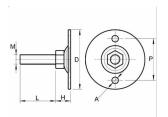
height adjustment screws

Material: sheet steel, steel screws, zinc-plated

Standard-Colour:

Application:

HVB





Order No.	Plate Ø D	Hexagon screw	Height	Mounting hole	Hole spacing	sw	Colour	PU*	MOQ**
		MxL	Н	Α	Р				
760550040004000	50	M 8x40	12,5	5,5	35,0	13	zincplated	100	400
760550050004000	50	M 8x50	12,5	5,5	35,0	13	zincplated	100	400
760550060004000	50	M 8x60	12,5	5,5	35,0	13	zincplated	100	400
760550070004000	50	M 8x70	12,5	5,5	35,0	13	zincplated	100	400
760550210004000	50	M 10x16	14,0	5,5	35,0	17	zincplated	100	400
760550220004000	50	M 10x20	14,0	5,5	35,0	17	zincplated	100	400
760550230004000	50	M 10x30	14,0	5,5	35,0	17	zincplated	100	400
760550240004000	50	M 10x40	14,0	5,5	35,0	17	zincplated	100	400
760550250004000	50	M 10x50	14,0	5,5	35,0	17	zincplated	50	400
760550260004000	50	M 10x60	14,0	5,5	35,0	17	zincplated	200	-
760550270004000	50	M 10x70	14,0	5,5	35,0	17	zincplated	50	-
760560010004000	60	M 8x16	13,5	5,5	46,0	13	zincplated	100	400
760560020004000	60	M 8x20	13,5	5,5	46,0	13	zincplated	100	400
760560030004000	60	M 8x30	13,5	5,5	46,0	13	zincplated	100	400
760560040004000	60	M 8x40	13,5	5,5	46,0	13	zincplated	100	400
760560050004000	60	M 8x50	13,5	5,5	46,0	13	zincplated	100	400
760560060004000	60	M 8x60	13,5	5,5	46,0	13	zincplated	100	400
760560070004000	60	M 8x70	13,5	5,5	46,0	13	zincplated	100	400
760560210004000	60	M 10x16	15,0	5,5	46,0	17	zincplated	100	400
760560220004000	60	M 10x20	15,0	5,5	46,0	17	zincplated	100	400
760560230004000	60	M 10x30	15,0	5,5	46,0	17	zincplated	50	400
760560240004000	60	M 10x40	15,0	5,5	46,0	17	zincplated	100	-
760560250004000	60	M 10x50	15,0	5,5	46,0	17	zincplated	100	-
760560260004000	60	M 10x60	15,0	5,5	46,0	17	zincplated	100	-
760560270004000	60	M 10x70	15,0	5,5	46,0	17	zincplated	100	-

HVB₂

Adjustment screws

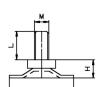
Application: height adjustment screws

Additional Info: mounted on swivelling, zinc-plated plate

without drill holes

Material: sheet steel, steel screws, zinc-plated

Standard-Colour: metal





Order No.	Plate Ø	Hexagon screw	Height	SW	Colour	PU*	MOQ**
	D	M x L	Н				
760330010004000	30	M 8x16	11,0	13	zincplated	200	400
760330020004000	30	M 8x20	11,0	13	zincplated	200	-
760330030004000	30	M 8x30	11,0	13	zincplated	400	-
760330040004000	30	M 8x40	11,0	13	zincplated	400	-
760330050004000	30	M 8x50	11,0	13	zincplated	100	-
760330060004000	30	M 8x60	11,0	13	zincplated	100	400
760330070004000	30	M 8x70	11,0	13	zincplated	100	400
760330210004000	30	M 10x16	12,5	17	zincplated	200	400
760330220004000	30	M 10x20	12,5	17	zincplated	200	400
760330230004000	30	M 10x30	12,5	17	zincplated	400	-
760330240004000	30	M 10x40	12,5	17	zincplated	100	400
760330250004000	30	M 10x50	12,5	17	zincplated	300	600
760330260004000	30	M 10x60	12,5	17	zincplated	100	-
760330270004000	30	M 10x70	12,5	17	zincplated	100	400
760340010004000	40	M 8x16	12,5	13	zincplated	200	400
760340020004000	40	M 8x20	12,5	13	zincplated	200	400
760340030004000	40	M 8x30	12,5	13	zincplated	100	400
760340040004000	40	M 8x40	12,5	13	zincplated	100	400
760340050004000	40	M 8x50	12,5	13	zincplated	100	400
760340060004000	40	M 8x60	12,5	13	zincplated	100	400
760340070004000	40	M 8x70	12,5	13	zincplated	100	400
760340210004000	40	M 10x16	13,5	17	zincplated	200	400
760340220004000	40	M 10x20	13,5	17	zincplated	200	400
760340230004000	40	M 10x30	13,5	17	zincplated	100	-
760340240004000	40	M 10x40	13,5	17	zincplated	100	-
760340250004000	40	M 10x50	13,5	17	zincplated	100	400
760340260004000	40	M 10x60	13,5	17	zincplated	50	-
760340270004000	40	M 10x70	13,5	17	zincplated	100	400
760345010004000	45	M 8x16	12,5	13	zincplated	200	400
760345020004000	45	M 8x20	12,5	13	zincplated	100	400
760345030004000	45	M 8x30	12,5	13	zincplated	300	600

Please note that the product illustrations are exemplary images that could deviate from the ordered/delivered products.

All of the dimensions are in mm should nothing to the contrary be stated.

**PU = Packaging Unit, SW = Spanner opening, n.w. = not detachable, o. K. = excl. The head, o. B. = excl. The collar, m. R. = with the radius, MOQ = Minimum Order Quantity.

** MOQ: Parts with MOQ, set-up costs may apply.

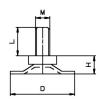


HVB₂

Application: height adjustment screws

Material: sheet steel, steel screws, zinc-plated

Standard-Colour:





Order No.	Plate Ø	Hexagon screw	Height	SW	Colour	PU*	MOQ**
	D	M x L	Н				
760345040004000	45	M 8x40	12,5	13	zincplated	300	600
760345050004000	45	M 8x50	12,5	13	zincplated	100	400
760345060004000	45	M 8x60	12,5	13	zincplated	100	400
760345070004000	45	M 8x70	12,5	13	zincplated	100	400
760345220004000	45	M 10x20	13,5	17	zincplated	100	400
760345230004000	45	M 10x30	13,5	17	zincplated	100	-
760345240004000	45	M 10x40	13,5	17	zincplated	250	500
760345250004000	45	M 10x50	13,5	17	zincplated	200	-
760345260004000	45	M 10x60	13,5	17	zincplated	200	-
760345270004000	45	M 10x70	13,5	17	zincplated	200	400
760350010004000	50	M 8x16	12,5	13	zincplated	100	400
760350020004000	50	M 8x20	12,5	13	zincplated	100	400
760350030004000	50	M 8x30	12,5	13	zincplated	100	400
760350040004000	50	M 8x40	12,5	13	zincplated	100	400
760350050004000	50	M 8x50	12,5	13	zincplated	100	400
760350060004000	50	M 8x60	12,5	13	zincplated	250	500
760350070004000	50	M 8x70	12,5	13	zincplated	100	400
760350210004000	50	M 10x16	14,0	17	zincplated	100	400
760350220004000	50	M 10x20	14,0	17	zincplated	100	400
760350230004000	50	M 10x30	14,0	17	zincplated	100	400
760350240004000	50	M 10x40	14,0	17	zincplated	200	-
760350250004000	50	M 10x50	14,0	17	zincplated	50	400
760350260004000	50	M 10x60	14,0	17	zincplated	200	-
760350270004000	50	M 10x70	14,0	17	zincplated	50	400
760360010004000	60	M 8x16	13,5	13	zincplated	100	400
760360020004000	60	M 8x20	13,5	13	zincplated	100	400
760360030004000	60	M 8x30	13,5	13	zincplated	50	400
760360040004000	60	M 8x40	13,5	13	zincplated	100	400
760360050004000	60	M 8x50	13,5	13	zincplated	100	400
760360060004000	60	M 8x60	13,5	13	zincplated	100	400
760360070004000	60	M 8x70	13,5	13	zincplated	100	400

Please note that the product illustrations are exemplary images that could deviate from the ordered/delivered products.

All of the dimensions are in mm should nothing to the contrary be stated.

**PU = Packaging Unit, SW = Spanner opening, n.w. = not detachable, o. K. = excl. The head, o. B. = excl. The collar, m. R. = with the radius, MOQ = Minimum Order Quantity.

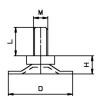
** MOQ: Parts with MOQ, set-up costs may apply.

Application: height adjustment screws

Material: sheet steel, steel screws, zinc-plated

Standard-Colour:

HVB₂

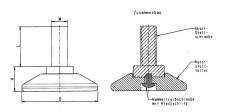




Order No.	Plate Ø	Hexagon screw	Height	SW	Colour	PU*	MOQ**
	D	M x L	H				
760360210004000	60	M 10x16	15,0	17	zincplated	100	400
760360220004000	60	M 10x20	15,0	17	nature	50	400
760360230004000	60	M 10x30	15,0	17	zincplated	100	400
760360240004000	60	M 10x40	15,0	17	zincplated	100	-
760360250004000	60	M 10x50	15,0	17	zincplated	100	-
760360260004000	60	M 10x60	15,0	17	zincplated	100	400
60360270004000	60	M 10x70	15,0	17	zincplated	100	400

HVD

Application: height adjustment screws Material: polypropylene / steel





HVD Order No.	Hexagon screw	Plate Ø	Height HVD	Colour	PU*	MOQ**
	MxL	D	H			
760130010001000	8x16	30	16,0	black	200	-
760130020001000	8x20	30	16,0	black	500	-
760130030001000	8x30	30	16,0	black	500	-
760130040001000	8x40	30	16,0	black	400	-
760130050001000	8x50	30	16,0	black	400	-
760130060001000	8x60	30	16,0	black	300	-
760130070001000	8x70	30	16,0	black	400	-
760130080001000	8x80	30	16,0	black	100	-
760130090001000	8x90	30	16,0	black	100	-
760130100001000	8x100	30	16,0	black	300	600
760130110001000	8x120	30	16,0	black	100	400
760130210001000	10x16	30	17,0	black	200	400
760130220001000	10x20	30	17,0	black	200	400
760130230001000	10x30	30	17,0	black	400	-
760130240001000	10x40	30	17,0	black	300	-
760130250001000	10x50	30	17,0	black	300	-
760130260001000	10x60	30	17,0	black	300	-
760130270001000	10x70	30	17,0	black	250	400
760130280001000	10x80	30	17,0	black	200	-
760130290001000	10x90	30	17,0	black	200	400
760130300001000	10x100	30	17,0	black	200	-
760130310001000	10x120	30	17,0	black	200	-
760130410001000	12x30	30	18,5	black	250	500
760130420001000	12x40	30	18,5	black	100	400
760130430001000	12x50	30	18,5	black	100	400
760130440001000	12x60	30	18,5	black	100	400
760130450001000	12x70	30	18,5	black	100	400
760130460001000	12x80	30	18,5	black	100	400
760130470001000	12x90	30	18,5	black	100	400
760130480001000	12×100	30	18,5	black	100	400
760138010001000	8x16	38	16,5	black	200	400

Please note that the product illustrations are exemplary images that could deviate from the ordered/delivered products.

All of the dimensions are in mm should nothing to the contrary be stated.

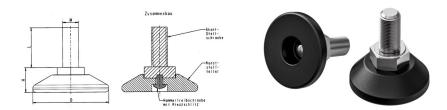
**PU = Packaging Unit, SW = Spanner opening, n.w. = not detachable, o. K. = excl. The head, o. B. = excl. The collar, m. R. = with the radius, MOQ = Minimum Order Quantity.

** MOQ: Parts with MOQ, set-up costs may apply.

HVD height adjustment screws

Material: polypropylene / steel Standard-Colour: black

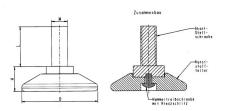
Application:



HVD Order No.	Hexagon screw	Plate Ø	Height HVD	Colour	PU*	MOQ**
	MxL	D	H			
760138020001000	8x20	38	16,5	black	100	400
760138030001000	8x30	38	16,5	black	300	-
760138040001000	8x40	38	16,5	black	100	-
760138050001000	8x50	38	16,5	black	300	-
760138060001000	8x60	38	16,5	black	300	-
760138070001000	8x70	38	16,5	black	100	400
760138080001000	8x80	38	16,5	black	200	-
760138090001000	8x90	38	16,5	black	100	400
760138100001000	8x100	38	16,5	black	100	400
760138110001000	8x120	38	16,5	black	100	400
760138210001000	10x16	38	17,5	black	100	400
760138220001000	10x20	38	17,5	black	100	400
760138230001000	10x30	38	17,5	black	300	-
760138240001000	10x40	38	17,5	black	300	300
760138250001000	10x50	38	17,5	black	300	-
760138260001000	10x60	38	17,5	black	250	-
760138270001000	10x70	38	17,5	black	200	400
760138280001000	10x80	38	17,5	black	200	-
760138290001000	10x90	38	17,5	black	50	400
760138300001000	10x100	38	17,5	black	200	-
760138310001000	10x120	38	17,5	black	100	-
760138410001000	12x30	38	19,0	black	250	500
760138420001000	12x40	38	19,0	black	100	400
760138430001000	12x50	38	19,0	black	200	-
760138440001000	12x60	38	19,0	black	100	400
760138450001000	12x70	38	19,0	black	100	400
760138460001000	12x80	38	19,0	black	50	400
760138470001000	12x90	38	19,0	black	100	400
760138480001000	12x100	38	19,0	black	100	400
60148010001000	8x16	48	16,5	black	100	400
760148020001000	8x20	48	16,5	black	250	250

HVD

Application: height adjustment screws Material: polypropylene / steel





HVD Order No.	Hexagon screw	Plate Ø	Height HVD	Colour	PU*	MOQ**
	MxL	D	Н			
760148030001000	8x30	48	16,5	black	250	500
760148040001000	8x40	48	16,5	black	250	-
760148050001000	8x50	48	16,5	black	250	500
760148060001000	8x60	48	16,5	black	200	400
760148070001000	8x70	48	16,5	black	50	-
760148080001000	8x80	48	16,5	black	50	400
760148090001000	8x90	48	16,5	black	100	400
760148100001000	8x100	48	16,5	black	100	400
760148110001000	8x120	48	16,5	black	100	400
760148210001000	10x16	48	17,5	black	100	400
760148220001000	10x20	48	17,5	black	100	400
760148230001000	10x30	48	17,5	black	300	-
760148240001000	10x40	48	17,5	black	250	-
760148250001000	10x50	48	17,5	black	200	-
760148260001000	10x60	48	17,5	black	200	-
760148270001000	10x70	48	17,5	black	200	-
760148280001000	10x80	48	17,5	black	100	-
760148290001000	10x90	48	17,5	black	50	400
760148300001000	10x100	48	17,5	black	100	400
760148310001000	10x120	48	17,5	black	100	400
760148410001000	12x30	48	19,0	black	200	400
760148420001000	12x40	48	19,0	black	100	400
760148430001000	12x50	48	19,0	black	200	400
760148440001000	12x60	48	19,0	black	100	-
760148450001000	12x70	48	19,0	black	150	450
760148460001000	12x80	48	19,0	black	100	400
760148470001000	12x90	48	19,0	black	100	400
760148480001000	12x100	48	19,0	black	100	400
760155210001000	10x16	55	21,0	black	100	400
760155220001000	10x20	55	21,0	black	100	400
760155230001000	10x30	55	21,0	black	200	400

Please note that the product illustrations are exemplary images that could deviate from the ordered/delivered products.

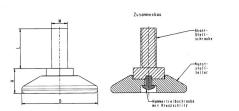
All of the dimensions are in mm should nothing to the contrary be stated.

**PU = Packaging Unit, SW = Spanner opening, n.w. = not detachable, o. K. = excl. The head, o. B. = excl. The collar, m. R. = with the radius, MOQ = Minimum Order Quantity.

** MOQ: Parts with MOQ, set-up costs may apply.

HVD

Application: height adjustment screws Material: polypropylene / steel



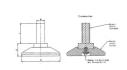


HVD Order No.	Hexagon screw	Plate Ø	Height HVD	Colour	PU*	MOQ**
	MxL	D	H			
760155240001000	10x40	55	21,0	black	100	400
760155250001000	10x50	55	21,0	black	100	400
760155260001000	10x60	55	21,0	black	100	400
760155270001000	10x70	55	21,0	black	100	400
760155280001000	10x80	55	21,0	black	100	400
760155290001000				black	100	400
760155300001000	10x100	55	21,0	black	100	400
760155310001000	10x120	55	21,0	black	100	400
760155410001000	12x30	55	22,5	black	50	400
760155420001000	12x40	55	22,5	black	100	400
760155430001000	12x50	55	22,5	black	100	400
760155440001000	12x60	55	22,5	black	100	-
760155450001000	12x70	55	22,5	black	100	400
760155460001000	12x80	55	22,5	black	100	400
760155470001000	12x90	55	22,5	black	100	400
760155480001000	12x100	55	22,5	black	100	-

HVF

Application:

Material: polypropylene / steel



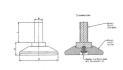


order no.	Hexagon screw	Plate Ø	Height	Colour	PU*	MOQ**
	MxL	D	H			
760238010001000	8x16	38	14,0	black	150	450
760238020001000	8x20	38	14,0	black	100	400
760238030001000	8x30	38	14,0	black	100	-
760238040001000	8x40	38	14,0	black	400	400
760238050001000	8x50	38	14,0	black	100	-
760238060001000	8x60	38	14,0	black	250	-
760238070001000	8x70	38	14,0	black	100	400
760238080001000	8x80	38	14,0	black	200	400
760238090001000	8x90	38	14,0	black	200	400
760238100001000	8x100	38	14,0	black	200	400
760238110001000	8x120	38	14,0	black	50	400
760238210001000	10x16	38	15,0	black	100	400
760238220001000	10x20	38	15,0	black	150	450
760238230001000	10x30	38	15,0	black	400	-
760238240001000	10x40	38	15,0	black	300	-
760238250001000	10x50	38	15,0	black	100	-
760238260001000	10x60	38	15,0	black	200	-
760238270001000	10x70	38	15,0	black	200	400
760238280001000	10x80	38	15,0	black	200	400
760238290001000	10x90	38	15,0	black	50	400
760238300001000	10x100	38	15,0	black	200	-
760238310001000	10x120	38	15,0	black	100	400
760238410001000	12x30	38	16,5	black	250	500
760238420001000	12x40	38	16,5	black	100	400
760238430001000	12x50	38	16,5	black	150	450
760238440001000	12x60	38	16,5	black	100	400
760238450001000	12x70	38	16,5	black	100	400
760238460001000	12x80	38	16,5	black	100	400
760238470001000	12x90	38	16,5	black	100	400
760238480001000	12x100	38	16,5	black	100	400
760248010001000	8x16	48	14,0	black	100	-

Application:

Material: polypropylene / steel

Standard-Colour: black **HVF**






order no.	Hexagon screw	Plate Ø	Height	Colour	PU*	MOQ**
	MxL	D	Н			
760248020001000	8x20	48	14,0	black	250	500
760248030001000	8x30	48	14,0	black	250	500
760248040001000	8x40	48	14,0	black	100	400
760248050001000	8x50	48	14,0	black	200	400
760248060001000	8x60	48	14,0	black	200	400
760248070001000	8x70	48	14,0	black	100	400
760248080001000	8x80	48	14,0	black	100	400
760248090001000	8x90	48	14,0	black	100	400
760248100001000	8x100	48	14,0	black	100	400
760248110001000	8x120	48	14,0	black	100	400
760248210001000	10x16	48	15,0	black	300	600
760248220001000	10x20	48	15,0	black	300	600
60248230001000	10x30	48	15,0	black	250	500
760248240001000	10x40	48	15,0	black	200	400
760248250001000	10x50	48	15,0	black	50	-
760248260001000	10x60	48	15,0	black	200	400
760248270001000	10x70	48	15,0	black	200	400
760248280001000	10x80	48	15,0	black	100	400
760248300001000	10x100	48	15,0	black	125	500
760248310001000	10x120	48	15,0	black	125	500
760248410001000	12x30	48	16,5	black	100	400
760248420001000	12x40	48	16,5	black	200	1000
760248430001000	12x50	48	16,5	black	200	1000
760248440001000	12x60	48	16,5	black	50	400
760248450001000	12x70	48	16,5	black	150	450
60248460001000	12x80	48	16,5	black	100	400
60248470001000	12x90	48	16,5	black	100	400
60248480001000	12x100	48	16,5	black	100	400
60255210001000	10x16	55	18,5	black	200	400
60255220001000	10x20	55	18,5	black	300	600
60255230001000	10x30	55	18,5	black	200	400

HVF

Application:

Material: polypropylene / steel





order no.	Hexagon screw	Plate Ø	Height	Colour	PU*	MOQ**
	MxL	D	H			
760255240001000	10x40	55	18,5	black	50	400
760255250001000	10x50	55	18,5	black	100	-
760255260001000	10x60	55	18,5	black	100	400
760255270001000	10x70	55	18,5	black	100	400
760255280001000	10x80	55	18,5	black	100	400
760255290001000	10x90	55	18,5	black	50	400
760255300001000	10x100	55	18,5	black	50	400
760255310001000	10x120	55	18,5	black	100	400
760255410001000	12x30	55	20,0	black	100	400
760255420001000	12x40	55	20,0	black	50	500
760255430001000	12x50	55	20,0	black	100	400
760255440001000	12x60	55	20,0	black	100	400
760255450001000	12x70	55	20,0	black	100	400
760255460001000	12x80	55	20,0	black	100	400
760255470001000	12x90	55	20,0	black	100	400

height adjustment screws


Additional Info: with molded non-slip sole made of EPDM

Material: PP/EPDM Shore A 55° / steel

Standard-Colour: black

Application:

HVF-HVD 2





HDV Order No.	Hexagon screw	Plate Ø	Height	Flexibility	Colour	PU*	MOQ**
	MxL	D	Н				
762148019905000	8x16	48	19,5	rotating	black	100	400
762148029905000	8x20	48	19,5	rotating	black	100	400
762148039905000	8x30	48	19,5	otating	black	200	400
762148049905000	8x40	48	19,5	rotating	black	200	-
762148059905000	8x50	48	19,5	rotating	black	100	400
762148069905000	8x60	48	19,5	rotating	black	100	400
762148079905000	8x70	48	19,5	rotating	black	100	400
762148089905000	8x80	48	19,5	rotating	black	100	400
762148099905000	8x90	48	19,5	rotating	black	100	400
762148109905000	8x100	48	19,5	rotating	black	100	400
762148119905000	8x120	48	19,5	rotating	black	100	400
762148219905000	10x16	48	19,5	rotating	black	150	-
762148229905000	10x20	48	19,5	rotating	black	100	500
762148239905000	10x30	48	19,5	rotating	black	250	-
762148249905000	10x40	48	19,5	rotating	black	100	-
762148259905000	10x50	48	19,5	rotating	black	100	-
762148269905000	10x60	48	19,5	rotating	black	200	400
762148279905000	10x70	48	19,5	rotating	black	100	400
762148289905000	10x80	48	19,5	rotating	black	100	400
762148299905000	10x90	48	19,5	rotating	black	100	400
762148309905000	10x100	48	19,5	rotating	black	100	400
762148319905000	10x120	48	19,5	rotating	black	100	400
762248019905000	8x16	48	17,0	fixed	black	250	500
762248029905000	8x20	48	17,0	fixed	black	200	400
762248039905000	8x30	48	17,0	fixed	black	200	400
762248049905000	8x40	48	17,0	fixed	black	200	400
762248059905000	8x50	48	17,0	fixed	black	200	400
762248069905000	8x60	48	17,0	fixed	black	200	400
762248079905000	8x70	48	17,0	fixed	black	200	400
762248089905000	8x80	48	17,0	fixed	black	200	400
762248099905000	8x90	48	17,0	fixed	black	200	400

HVF-HVD 2

Application: height adjustment screws Material: PP/EPDM Shore A 55° / steel



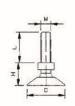
HDV Order No.	Hexagon screw	Plate Ø	Height	Flexibility	Colour	PU*	MOQ**
	MxL	D	H				
762248109905000	8x100	48	17,0	fixed	black	100	400
762248119905000	8x120	48	17,0	fixed	black	200	400
762248219905000	10x16	48	17,0	fixed	black	250	500
762248229905000	10x20	48	17,0	fixed	black	300	-
762248239905000	10x30	48	17,0	fixed	black	200	400
762248249905000	10x40	48	17,0	fixed	black	200	400
762248259905000	10x50	48	17,0	fixed	black	200	-
762248269905000	10x60	48	17,0	fixed	black	200	400
762248279905000	10x70	48	17,0	fixed	black	200	400
762248289905000	10x80	48	17,0	fixed	black	200	400
762248299905000	10x90	48	17,0	fixed	black	200	400
762248309905000	10x100	48	17,0	fixed	black	200	400
762248319905000	10x120	48	17,0	fixed	black	100	400



Round adjustment plate with ball joint

Application: height adjustment screws Material: polyamide / galvanized steel

Standard-Colour: black **HVR**











	D							
	-		L	Н	SW			
78126010001000	26	M 8	27,0	11,0	-	black	900	-
78126020001000	26	M 8	33,0	18,5	SW 12	black	100	-
78130010001000	30	M 8	27,0	12,0	-	black	1000	-
78130020001000	30	M 8	33,0	18,5	SW 12	black	100	-
70130020001000	30	M 10	45,0	21,0	SW 12	black	500	-
70130040001000	30	M 10	60,0	21,0	SW 12	black	450	-
70130050001000	30	M 10	70,0	21,0	SW 12	black	400	-
70130060001000	30	M 10	100,0	21,0	SW 12	black	300	-
70140020001000	40	M 10	45,0	21,0	SW 12	black	450	-
70140040001000	40	M 10	60,0	21,0	SW 12	black	400	-
70140050001000	40	M 10	70,0	21,0	SW 12	black	300	-
70140060001000	40	M 10	100,0	21,0	SW 12	black	250	-
70147010001000	47	M 8	27,0	14,0	-	black	600	-
78147010001000	47	M 8	33,0	20,5	SW 12	black	100	-
70147020001000	47	M 10	45,0	21,0	SW 12	black	400	-
70147040001000	47	M 10	60,0	21,0	SW 12	black	350	-
70147050001000	47	M 10	70,0	21,0	SW 12	black	300	-
70147060001000	47	M 10	100,0	21,0	SW 12	black	250	-
70155010001000	55	M 10	25,0	15,0	-	black	450	-
70155020001000	55	M 10	45,0	21,0	SW 12	black	300	-
70155040001000	55	M 10	60,0	21,0	SW 12	black	100	-
70155050001000	55	M 10	70,0	21,0	SW 12	black	250	-
70155060001000	55	M 10	100,0	21,0	SW 12	black	200	200

Please note that the product illustrations are exemplary images that could deviate from the ordered/delivered products.

All of the dimensions are in mm should nothing to the contrary be stated.

**PU = Packaging Unit, SW = Spanner opening, n.w. = not detachable, o. K. = excl. The head, o. B. = excl. The collar, m. R. = with the radius, MOQ = Minimum Order Quantity.

** MOQ: Parts with MOQ, set-up costs may apply.

HVT




Adjustment screws

Application: height adjustment screws

Additional Info: with zinc-plated screw, mounted with

swivelling plastic plate

Material: polypropylene





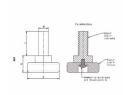
Order No.	Hexagon screw	Plate Ø	Height	Colour	PU*	MOQ**
	MxL	D	H			
760120010001000	8x16	20	15,5	black	200	400
760120020001000	8x20	20	15,5	black	200	-
760120030001000	8x30	20	15,5	black	200	-
760120040001000	8x40	20	15,5	black	200	-
760120050001000	8x50	20	15,5	black	400	-
760120060001000	8x60	20	15,5	black	200	-
760120070001000	8x70	20	15,5	black	200	400
760120080001000	8x80	20	15,5	black	200	400
760120090001000	8x90	20	15,5	black	200	400
760120100001000	8x100	20	15,5	black	100	-
760120110001000	8x120	20	15,5	black	100	400
760120210001000	10x16	20	16,5	black	200	400
760120220001000	10x20	20	16,5	black	400	400
760120230001000	10x30	20	16,5	black	500	-
760120240001000	10x40	20	16,5	black	100	-
760120250001000	10x50	20	16,5	black	300	-
760120260001000	10x60	20	16,5	black	100	400
760120270001000	10x70	20	16,5	black	100	400
760120280001000	10x80	20	16,5	black	100	-
760120290001000	10x90	20	16,5	black	100	400
760120300001000	10x100	20	16,5	black	100	400
760120310001000	10x120	20	16,5	black	100	400
760123010001000	8x16	23	15,5	black	500	500
760123020001000	8x20	23	15,5	black	300	600
760123030001000	8x30	23	15,5	black	200	400
760123040001000	8x40	23	15,5	black	200	400
760123050001000	8x50	23	15,5	black	200	400
760123060001000	8x60	23	15,5	black	100	400
760123070001000	8x70	23	15,5	black	200	400
760123080001000	8x80	23	15,5	black	100	400
760123100001000	8x100	23	15,5	black	100	400

Adjustment screws

Application: height adjustment screws

Material: polypropylene

Standard-Colour: black **HVT**





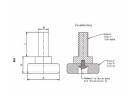
Order No.	Hexagon screw	Plate Ø	Height	Colour	PU*	MOQ**
	MxL	D	Н			
760123110001000	8x120	23	15,5	black	100	400
760123210001000	10x16	23	16,5	black	200	400
760123220001000	10x20	23	16,5	black	200	400
760123230001000	10x30	23	16,5	black	200	400
760123240001000	10x40	23	16,5	black	400	-
760123250001000	10x50	23	16,5	black	300	600
760123260001000	10x60	23	16,5	black	100	400
760123270001000	10x70	23	16,5	black	100	-
760123280001000	10x80	23	16,5	black	100	400
760123290001000	10x90	23	16,5	black	100	400
760123300001000	10x100	23	16,5	black	100	400
760123310001000	10x120	23	16,5	black	100	400
760128010001000	8x16	28	15,5	black	200	400
760128020001000	8x20	28	15,5	black	200	400
760128030001000	8x30	28	15,5	black	300	600
760128040001000	8x40	28	15,5	black	200	400
760128050001000	8x50	28	15,5	black	500	500
760128060001000	8x60	28	15,5	black	100	400
760128070001000	8x70	28	15,5	black	100	400
760128080001000	8x80	28	15,5	black	100	400
760128090001000	8x90	28	15,5	black	100	400
760128100001000	8x100	28	15,5	black	100	400
760128110001000	8x120	28	15,5	black	100	400
760128210001000	10x16	28	16,5	black	200	400
760128220001000	10x20	28	16,5	black	200	400
760128230001000	10x30	28	16,5	black	400	-
760128240001000	10x40	28	16,5	black	300	600
760128250001000	10x50	28	16,5	black	300	-
760128260001000	10x60	28	16,5	black	300	-
760128270001000	10x70	28	16,5	black	100	400
760128280001000	10x80	28	16,5	black	100	400

Adjustment screws

Application: height adjustment screws

Material: polypropylene

Standard-Colour: black **HVT**





Order No.	Hexagon screw	Plate Ø	Height	Colour	PU*	MOQ**
	MxL	D	Н			
760128290001000	10x90	28	16,5	black	100	400
760128300001000	10x100	28	16,5	black	200	-
760128310001000	10x120	28	16,5	black	100	400
760128410001000	12x30	28	17,5	black	100	400
760128420001000	12x40	28	17,5	black	100	400
760128430001000	12x50	28	17,5	black	100	400
760128440001000	12x60	28	17,5	black	100	400
760128450001000	12x70	28	17,5	black	100	400
760128460001000	12x80	28	17,5	black	50	400
760128470001000	12x90	28	17,5	black	100	400
760128480001000	12x100	28	17,5	black	100	400
760133010001000	8x16	33	15,5	black	200	400
760133020001000	8x20	33	15,5	black	200	400
760133030001000	8x30	33	15,5	black	200	400
760133040001000	8x40	33	15,5	black	100	400
760133050001000	8x50	33	15,5	black	500	500
760133060001000	8x60	33	15,5	black	100	400
760133070001000	8x70	33	15,5	black	100	400
760133080001000	8x80	33	15,5	black	100	400
760133090001000	8x90	33	15,5	black	100	400
760133100001000	8x100	33	15,5	black	100	400
760133110001000	8x120	33	15,5	black	100	400
760133210001000	10x16	33	16,5	black	200	400
760133220001000	10x20	33	16,5	black	100	400
760133230001000	10x30	33	16,5	black	400	400
760133240001000	10x40	33	16,5	black	100	400
760133250001000	10x50	33	16,5	black	300	600
760133260001000	10x60	33	16,5	black	100	400
760133270001000	10x70	33	16,5	black	100	400
760133280001000	10x80	33	16,5	black	100	400
60133290001000	10x90	33	16,5	black	100	400

Please note that the product illustrations are exemplary images that could deviate from the ordered/delivered products.

All of the dimensions are in mm should nothing to the contrary be stated.

**PU = Packaging Unit, SW = Spanner opening, n.w. = not detachable, o. K. = excl. The head, o. B. = excl. The collar, m. R. = with the radius, MOQ = Minimum Order Quantity.

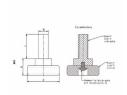
** MOQ: Parts with MOQ, set-up costs may apply.

Adjustment screws

Application: height adjustment screws

Material: polypropylene

Standard-Colour: black **HVT**

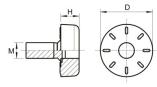




Order No.	Hexagon screw	Plate Ø	Height	Colour	PU*	MOQ**
	MxL	D	Н			
760133300001000	10x100	33	16,5	black	100	400
760133310001000	10x120	33	16,5	black	100	400
760133410001000	12x30	33	17,5	black	100	400
760133420001000	12x40	33	17,5	black	100	400
760133430001000				black	100	400
760133440001000	12x60	33	17,5	black	100	400
760133450001000	12x70	33	17,5	black	100	400
760133460001000	12x80	33	17,5	black	100	400
760133470001000	12x90	33	17,5	black	100	400
760133480001000	12x100	33	17,5	black	100	400

Application: adjustment screws Material: polyethylene Standard-Colour: black

K 1

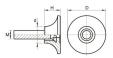




Order No.	Foot Ø	Threaded bolt	Working thread length	Foot height	Colour	PU*	MOQ**
	D	M		Н			
076020010001000	20	M 6x15	13,5	7,0	black	1000	-
076020020001000	20	M 6x20	17,5	7,0	black	1000	-
076020040001000	20	M 8x20	18,0	7,0	black	1000	-
076020080001000	20	M 8x30	27,0	7,0	black	500	2000
076020050001000	20	M 10x20	16,0	7,0	black	1000	-
076024010001000	24	M 6x15	13,5	8,0	black	1000	-
076024020001000	24	M 6x20	17,5	8,0	black	750	-
076024030001000	24	M 6x30	27,5	8,0	black	1000	-
076024040001000	24	M 8x20	16,0	8,0	black	1000	-
076024050001000	24	M 8x30	26,0	8,0	black	1000	-
076024060001000	24	M 8x40	36,5	8,0	black	500	-
076024070001000	24	M 8x50	46,5	8,0	black	500	2000
076024080001000	24	M 10x20	17,0	8,0	black	1000	-
076024090001000	24	M 10x30	26,0	8,0	black	500	-
076024100001000	24	M 10x40	36,0	8,0	black	500	-
076024110001000	24	M 10x50	46,0	8,0	black	500	2000

Application: adjustment screws Material: polyethylene Standard-Colour: black

K 2

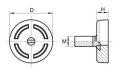




Order No.	Foot Ø	Threaded bolt	Working thread length	Foot height	Shaft Ø	Colour	PU*	MOQ**
	D			H	d			
076045010001000	45	M 10x50	34,5	19,0	19,7	black	250	500

Application: adjustment screws Material: polyethylene Standard-Colour: black

K3





Order No.	Foot Ø	Threaded bolt	Working thread length	Foot height	Colour	PU*	MOQ**
	D	M		Н			
076034010001000	34	M 8x20	16,5	9,0	black	500	-
076034020001000	34	M 8x30	25,5	9,0	black	500	-
076034030001000	34	M 8x40	35,5	9,0	black	500	2000
076034040001000	34	M 8x50	46,5	9,0	black	500	2500
076034050001000	34	M 10x20	17,5	9,0	black	500	1500
076034060001000	34	M10x30	25,5	9,0	black	500	2500
076034070001000	34	M 10x40	35,5	9,0	black	500	-
076034080001000	34	M 10x50	46,0	9,0	black	500	-

KB

Caps for group HVB

Application: height adjustment screws

Material: polyethylene Standard-Colour: black, uncoloured

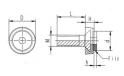


Order No.	For HVB	Approx. outside Ø	Height	Colour	PU*	MOQ**
		D	Н			
KK300001	30	31,8	4,8	black	5000	-
KK300004	30	31,8	4,8	nature	5000	-
KK450001	45	47,4	6,0	black	2500	-
KK450004	45	47,4	6,0	nature	2500	-
KK600001	60	62,0	6,8	black	1250	-
KK600004	60	62,0	6,8	nature	1250	10000

Adjustment screws with felt slide base

Application: adjustment screws Material: polyethylene Standard-Colour: black

KF 1



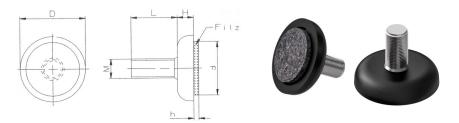


Order No.	Foot Ø	Threaded bolt	Foot height	Working thread length	Felt Ø	Felt height	Colour	PU*	MOQ**
	D		H	L	d	h			
760024020001000	24	M 6x20	8,0	16,0	17,3	3,6	black	750	-
760024040001000	24	M 8x20	8,0	16,0	17,3	3,6	black	1000	-
760024050001000	24	M 8x30	8,0	26,0	17,3	3,6	black	100	-
760024060001000	24	M 8x40	8,0	36,0	17,3	3,6	black	100	1000
760024070001000	24	M 8x50	8,0	46,0	17,3	3,6	black	100	1000
760024080001000	24	M 10x20	8,0	16,0	17,3	3,4	black	1000	1000
760024090001000	24	M 10x30	8,0	26,0	17,3	3,4	black	100	-
760024100001000	24	M 10x40	8,0	36,0	17,3	3,4	black	100	1000
760024110001000	24	M 10x50	8,0	46,0	17,3	3,4	black	100	1000

Adjustment screws with felt slide base

Application: adjustment screws Material: polyethylene Standard-Colour: black

KF 2



Order No.	Foot Ø	Threaded bolt	Foot height	Working thread length	Felt Ø	Felt height	Colour	PU*	MOQ**
	D		Н	L	d	h			
760034010001000	34	M 8x20	8,0	16,0	25	4	black	500	-
760034020001000	34	M 8x30	8,0	26,0	25	4	black	500	-
760034030001000	34	M 8x40	8,0	36,0	27,5	2,3	black	500	2000
760034040001000	34	M 8x50	8,0	46,0	25	4	black	100	2500
760034050001000	34	M 10x20	8,0	16,0	25	4	black	100	1500
760034060001000	34	M 10x30	8,0	24,0	25	4	black	100	-
760034070001000	34	M 10x40	8,0	36,0	25	4	black	100	2500
760034080001000	34	M 10x50	8,0	45,0	25	4	black	100	1500

KK

Adjustment screws with round plastic base

Application: adjustment screws Material: polypropylene

Standard-Colour: black






Order No.	Plate Ø	Height	Threaded bolt	Thread length	Colour	PU*	MOQ**
	D	Н		L			
077630010001000	30	13	M 6	20	black	500	-
077630020001000	30	13	M 6	30	black	500	-
077630070001000	30	13	M 8	20	black	250	-
077630170001000	30	13	M 10	30	black	250	-
077630190001000	30	13	M 10	50	black	250	-
077630200001000	30	13	M 10	60	black	100	-
077645160001000	45	13	M 10	20	black	100	-
077645170001000	45	13	M 10	30	black	100	-
077645180001000	45	13	M 10	40	black	100	-
077670160001000	70	14	M 10	20	black	50	-
077670200001000	70	14	M 10	60	black	50	-

Application: adjustment screws

Material: PA/steel Standard-Colour: black

KKO





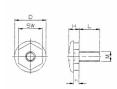
Order No.	Plate Ø	Height	Working thread length	Threaded bolt	Colour	PU*	MOQ**
	D	н	L				
077847010001000	47	10,0	13	M 8 x 20	black	250	-
077847020001000	47	10,0	23	M 8 x 30	black	250	-
077847030001000	47	10,0	33	M 8 x 40	black	250	1000
077847040001000	47	10,0	13	M 10 x 20	black	250	1000
077847050001000	47	10,0	23	M 10 x 30	black	250	1000
077847060001000	47	10,0	33	M 10 x 40	black	250	1000
077880020001000	80	15,0	23	M 8 x 30	black	250	1000
077880030001000	80	15,0	33	M 8 x 30	black	250	1000
077880050001000	80	15,0	23	M 10 x 30	black	250	1000
077880060001000	80	15,0	33	M 10 x 40	black	250	1000

KL



Adjustment screws with round plastic base

Application: adjustment screws





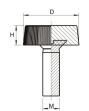


Order No.	Foot Ø	Total height	Working thread length	Thread bolt	Wrench size	Height wrench size	Colour	PU*	MOQ**
	D x SW	Н	L		SW	h			
077025010001000	25 SW 19	8,9	17,9	M 8x20	18,9	4,6	black	1000	-
077025020001000	25 SW 19	8,9	25,7	M 8x30	18,9	4,6	black	500	-
077025030001000	25 SW 19	8,9	35,8	M 8x40	18,9	4,6	black	1000	-
077025040001000	25 SW 19	8,9	45,8	M 8x50	18,9	4,6	black	500	2000
077025050001000	25 SW 19	8,7	16,9	M 10x20	19,2	5,0	black	1000	-
077025060001000	25 SW 19	8,7	25,2	M 10x30	19,2	5,0	black	500	2000
077025070001000	25 SW 19	8,7	34,5	M 10x40	19,2	5,0	black	500	2000
077025080001000	25 SW 19	8,7	45,2	M 10x50	19,2	5,0	black	500	2000
077030010001000	30 SW 24	9,0	15,7	M 8x20	24,1	4,5	black	500	2000
077030020001000	30 SW 24	9,0	26,6	M 8x30	24,1	4,5	black	500	-
077030030001000	30 SW 24	9,0	36,6	M 8x40	24,1	4,5	black	500	2000
077030040001000	30 SW 24	9,0	45,2	M 8x50	24,1	4,5	black	500	2000
077030050001000	30 SW 24	9,0	17,0	M 10x20	24,1	4,5	black	500	2000
077030060001000	30 SW 24	9,0	24,8	M 10x30	24,1	4,5	black	500	-
077030070001000	30 SW 24	9,0	34,4	M 10x40	24,1	4,5	black	500	-
077030080001000	30 SW 24	9,0	45,1	M 10x50	24,1	4,5	black	500	2000

KR

Adjustment screws with knurled plastic base

Application: adjustment screws





Order No.	Plate Ø	Threaded bolt	Plate height	Working thread length	Colour	PU*	MOQ**
	D	M	Н				
076920010001000	20	M 6x20	7,0	17,5	black	1000	-
076920020001000	20	M 6x30	7,0	27,5	black	1000	-
076920030001000	20	M 6x40	7,0	37,5	black	1000	2000
076920040001000	20	M 6x50	7,0	47,5	black	1000	2000
076920060001000	20	M 8x20	7,0	16,5	black	1000	-
076920070001000	20	M 8x30	7,0	26,5	black	1000	-
076920080001000	20	M 8x40	7,0	36,5	black	500	2000
076920090001000	20	M 8x50	7,0	46,5	black	1000	-
076925010001000	25	M 6x20	7,0	17,5	black	1000	-
076925020001000	25	M 6x30	7,0	27,5	black	1000	-
076925030001000	25	M 6x40	7,0	37,5	black	1000	-
076925040001000	25	M 6x50	7,0	47,5	black	500	2000
076925050001000	25	M 8x20	7,0	16,5	black	1000	-
76925060001000	25	M 8x30	7,0	26,5	black	1000	-
076925070001000	25	M 8x40	7,0	36,5	black	500	-
76925080001000	25	M 8x50	7,0	46,5	black	500	-
076925090001000	25	M10x20	7,0	15,5	black	1000	-
076925100001000	25	M 10x30	7,0	25,5	black	1000	-
076925110001000	25	M 10x40	7,0	35,5	black	500	-
076925120001000	25	M 10x50	7,0	45,5	black	500	2000
076930010001000	30	M 6x20	7,0	17,5	black	1000	-
76930020001000	30	M 6x30	7,0	27,5	black	100	2000
76930030001000	30	M 6x40	7,0	37,5	black	1000	2000
076930040001000	30	M 6x50	7,0	47,5	black	500	2000
76930050001000	30	M 8x20	7,0	16,5	black	1000	-
76930060001000	30	M 8x30	7,0	26,5	black	1000	-
76930070001000	30	M 8x40	7,0	36,5	black	500	-
76930080001000	30	M 8x50	7,0	46,5	black	500	-
076930090001000	30	M 10x20	7,0	15,5	black	1000	-
76930100001000	30	M 10x30	7,0	25,5	black	500	-
76930110001000	30	M 10x40	7,0	35,5	black	500	-
0,0550110001000	50	20%.10	.,.	55,5	Didon	500	

Please note that the product illustrations are exemplary images that could deviate from the ordered/delivered products.

All of the dimensions are in mm should nothing to the contrary be stated.

**PU = Packaging Unit, SW = Spanner opening, n.w. = not detachable, o. K. = excl. The head, o. B. = excl. The collar, m. R. = with the radius, MOQ = Minimum Order Quantity.

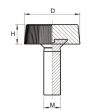
** MOQ: Parts with MOQ, set-up costs may apply.

KR



Adjustment screws with knurled plastic base

Application: adjustment screws





Order No.	Plate Ø	Threaded bolt	Plate height	Working thread length	Colour	PU*	MOQ**
	D	M	H				
076930120001000	30	M 10x50	7,0	45,5	black	500	-
076930130001000	30	M 10x60	7,0	55,5	black	500	-
076935010001000	35	M 6x20	7,0	17,5	black	500	-
076935020001000	35	M 6x30	7,0	27,5	black	500	2000
076935030001000	35	M 6x40	7,0	37,5	black	500	2000
076935040001000	35	M 6x50	7,0	47,5	black	500	2000
076935050001000	35	M 8x20	7,0	16,5	black	500	-
076935060001000	35	M 8x30	7,0	26,5	black	500	-
076935070001000	35	M 8x40	7,0	36,5	black	500	2000
076935080001000	35	M 8x50	7,0	46,5	black	500	2000
076935090001000	35	M 10x20	7,0	15,5	black	500	2000
076935100001000	35	M 10x30	7,0	25,5	black	500	-
076935110001000	35	M 10x40	7,0	35,5	black	500	-
076935120001000	35	M 10x50	7,0	45,5	black	500	-
076935130001000	35	M 10x60	7,0	55,5	black	250	-
076945050001000	45	M 8x20	7,0	16,5	black	500	-
076945060001000	45	M 8x30	7,0	26,5	black	500	-
076945070001000	45	M 8x40	7,0	36,5	black	250	2000
076945080001000	45	M 8x50	7,0	46,5	black	250	2000
076945090001000	45	M 10x20	7,0	15,5	black	500	-
076945100001000	45	M 10x30	7,0	25,5	black	500	-
076945110001000	45	M 10x40	7,0	35,5	black	250	-
076945120001000	45	M 10x50	7,0	45,5	black	250	-
076945130001000	45	M 10x60	7,0	55,5	black	250	2000

Please note that the product illustrations are exemplary images that could deviate from the ordered/delivered products.

All of the dimensions are in mm should nothing to the contrary be stated.

**PU = Packaging Unit, SW = Spanner opening, n.w. = not detachable, o. K. = excl. The head, o. B. = excl. The collar, m. R. = with the radius, MOQ = Minimum Order Quantity.

** MOQ: Parts with MOQ, set-up costs may apply.

Application: adjustment screws





Order No.	Plate Ø	Head height	Threaded bolt	Colour	PU*	MOQ**
	D	Н	M			
076919010001000	20	7,0	M 4 x 8/9	black	1000	-
076919020001000	20	7,0	M 4 x 10	black	1000	-
076919030001000	20	7,0	M 4 x 12	black	1000	-
076919040001000	20	7,0	M 4 x 15	black	1000	-
076919050001000	20	7,0	M 4 x 20	black	1000	-
076919060001000	20	7,0	M 4 x 25	black	1000	-
076919070001000	20	7,0	M 5 x 8	black	1000	-
076919080001000	20	7,0	M 5 x 10	black	1000	-
076919090001000	20	7,0	M 5 x 14/15	black	1000	-
076919100001000	20	7,0	M 5 x 17	black	1000	-
076919110001000	20	7,0	M 5 x 19	black	1000	-
076919120001000	20	7,0	M 5 x 24	black	1000	-
076919130001000	20	7,0	M 5 x 29	black	1000	-
076919140001000	20	7,0	M 5 x 34	black	1000	-
076919150001000	20	7,0	M 5 x 39	black	1000	-
076919160001000	20	7,0	M 5 x 49	black	1000	-
076919170001000	20	7,0	M 5 x 58	black	1000	-

KS



Adjustment screws with round plastic base

Application: adjustment screws

PP/steel Material: Standard-Colour: black

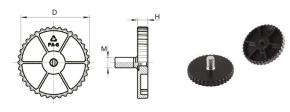


Order No.	Plate Ø	Height	Working thread length	Flange Ø	Thread bolt	Colour	PU*	MOQ**
	D	Н	L	d	M			
076060010001000	40	10	13	16,5	M 8x20	black	500	-
076060020001000	40	10	23	16,5	M 8x30	black	500	2000
076060030001000	40	10	33	16,5	M 8x40	black	500	2000
076060040001000	40	10	13	16,5	M 10x20	black	500	2000
076060050001000	40	10	23	16,5	M 10x30	black	500	-
076060060001000	40	10	33	16,5	M 10x40	black	500	2000



Application: adjustment screws

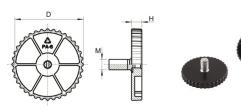




Order No.	Plate Ø	Threaded bolt	Plate height	Working thread length	Colour	PU*	MOQ**
	D	M	Н				
076950000001000	50	M 8x20	8,0	17,0	black	500	-
076950020001000	50	M 8x30	8,0	27,0	black	250	1250
076950030001000	50	M 8x40	8,0	37,0	black	500	-
076950040001000	50	M 8x50	8,0	47,0	black	500	1500
076950050001000	50	M 8x60	8,0	57,0	black	500	1000
076950060001000	50	M 10x20	8,0	15,5	black	500	-
076950070001000	50	M 10x30	8,0	25,5	black	500	1000
076950080001000	50	M 10x40	8,0	35,5	black	500	1000
076950090001000	50	M 10x50	8,0	45,5	black	500	1500
076950100001000	50	M 10x60	8,0	55,5	black	500	1000
076955000001000	55	M 8x20	8,0	17,0	black	250	-
076955010001000	55	M 8x25	8,0	22,0	black	500	-
076955020001000	55	M 8x30	8,0	27,0	black	500	-
076955030001000	55	M 8x40	8,0	37,0	black	500	1000
076955040001000	55	M 8x50	8,0	47,0	black	500	1500
076955050001000	55	M 8x60	8,0	57,0	black	250	1250
076955060001000	55	M 10x20	8,0	15,5	black	250	1250
076955070001000	55	M 10x30	8,0	25,5	black	500	1500
076955080001000	55	M 10x40	8,0	35,5	black	500	1500
076955090001000	55	M 10x50	8,0	45,5	black	250	1250
076955100001000	55	M 10x60	8,0	55,5	black	250	1000
76958000001000	58	M 8x20	8,0	17,0	black	250	750
076958010001000	58	M 8x30	8,0	27,0	black	250	1000
076958020001000	58	M 8x40	8,0	37,0	black	250	1250
076958030001000	58	M 8x50	8,0	47,0	black	250	1250
76958040001000	58	M 8x60	8,0	57,0	black	250	1000
76958060001000	58	M 10x20	8,0	15,5	black	250	750
76958070001000	58	M 10x30	8,0	25,5	black	250	1000
76958080001000	58	M 10x40	8,0	35,5	black	250	1000
76958090001000	58	M 10x50	8,0	45,5	black	250	1000
76958100001000	58	M 10x60	8,0	55,5	black	250	1250

Application: adjustment screws



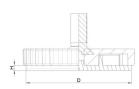



D M H 076960010001000 60 M 8x20 8,0 17,0 black 500 076960020001000 60 M 8x30 8,0 27,0 black 250 076960030001000 60 M 8x40 8,0 37,0 black 250 076960040001000 60 M 8x50 8,0 47,0 black 250 076960050001000 60 M 8x60 8,0 57,0 black 250 07696006001000 60 M 10x20 8,0 15,5 black 250 07696007001000 60 M 10x30 8,0 25,5 black 250 076960080001000 60 M 10x40 8,0 35,5 black 250 076960090001000 60 M 10x40 8,0 45,5 black 250 076960100001000 60 M 10x60 8,0 55,5 black 250 076963000001000 63 M 8x20 8,0 17,0	MOQ**	PU*	Colour	Working thread length	Plate height	Threaded bolt	Plate Ø	Order No.
076960020001000 60 M 8x30 8,0 27,0 black 250 076960030001000 60 M 8x40 8,0 37,0 black 250 076960040001000 60 M 8x50 8,0 47,0 black 250 076960050001000 60 M 8x60 8,0 57,0 black 250 076960060001000 60 M 10x20 8,0 15,5 black 250 07696070001000 60 M 10x30 8,0 25,5 black 250 07696080001000 60 M 10x40 8,0 35,5 black 250 07696090001000 60 M 10x60 8,0 45,5 black 250 07696010001000 60 M 10x60 8,0 55,5 black 250 07696300001000 63 M 8x20 8,0 17,0 black 250 076963020001000 63 M 8x40 8,0 37,0 black 250 0769630300					H	M	D	
076960030001000 60 M 8x40 8,0 37,0 black 250 076960040001000 60 M 8x50 8,0 47,0 black 250 076960050001000 60 M 8x60 8,0 57,0 black 250 076960060001000 60 M 10x20 8,0 15,5 black 250 076960070001000 60 M 10x30 8,0 25,5 black 250 076960080001000 60 M 10x40 8,0 35,5 black 250 07696090001000 60 M 10x50 8,0 45,5 black 250 07696010001000 60 M 10x60 8,0 55,5 black 250 07696300001000 63 M 8x20 8,0 17,0 black 250 076963020001000 63 M 8x40 8,0 37,0 black 250 076963020001000 63 M 8x50 8,0 47,0 black 250 07696303	-	500	black	17,0	8,0	M 8x20	60	076960010001000
076960040001000 60 M 8x50 8,0 47,0 black 250 076960050001000 60 M 8x60 8,0 57,0 black 250 07696006001000 60 M 10x20 8,0 15,5 black 250 076960070001000 60 M 10x30 8,0 25,5 black 250 076960080001000 60 M 10x40 8,0 35,5 black 250 076960100001000 60 M 10x50 8,0 45,5 black 250 07696300001000 60 M 10x60 8,0 55,5 black 250 07696300001000 63 M 8x20 8,0 17,0 black 250 076963020001000 63 M 8x40 8,0 27,0 black 250 076963020001000 63 M 8x40 8,0 37,0 black 250 076963030001000 63 M 8x50 8,0 47,0 black 250 07696304	-	250	black	27,0	8,0	M 8x30	60	076960020001000
076960050001000 60 M 8x60 8,0 57,0 black 250 07696006001000 60 M 10x20 8,0 15,5 black 250 076960070001000 60 M 10x30 8,0 25,5 black 250 076960080001000 60 M 10x40 8,0 35,5 black 250 076960090001000 60 M 10x50 8,0 45,5 black 250 076960100001000 60 M 10x60 8,0 55,5 black 250 07696300001000 63 M 8x20 8,0 17,0 black 250 076963020001000 63 M 8x40 8,0 27,0 black 250 076963030001000 63 M 8x40 8,0 37,0 black 250 076963040001000 63 M 8x50 8,0 47,0 black 250 076963060001000 63 M 8x60 8,0 57,0 black 250 0769630	-	250	black	37,0	8,0	M 8x40	60	076960030001000
076960060001000 60 M 10x20 8,0 15,5 black 250 076960070001000 60 M 10x30 8,0 25,5 black 250 076960080001000 60 M 10x40 8,0 35,5 black 250 076960090001000 60 M 10x50 8,0 45,5 black 250 076960100001000 60 M 10x60 8,0 55,5 black 250 076963000001000 63 M 8x20 8,0 17,0 black 250 076963010001000 63 M 8x30 8,0 27,0 black 250 076963020001000 63 M 8x40 8,0 37,0 black 250 076963030001000 63 M 8x50 8,0 47,0 black 250 076963040001000 63 M 8x60 8,0 57,0 black 250 076963060001000 63 M 10x20 8,0 15,5 black 500	1000	250	black	47,0	8,0	M 8x50	60	076960040001000
076960070001000 60 M 10x30 8,0 25,5 black 250 076960080001000 60 M 10x40 8,0 35,5 black 250 07696009001000 60 M 10x50 8,0 45,5 black 250 076960100001000 60 M 10x60 8,0 55,5 black 250 076963000001000 63 M 8x20 8,0 17,0 black 250 076963010001000 63 M 8x30 8,0 27,0 black 250 076963020001000 63 M 8x40 8,0 37,0 black 250 076963030001000 63 M 8x50 8,0 47,0 black 250 076963040001000 63 M 8x60 8,0 57,0 black 250 076963060001000 63 M 10x20 8,0 15,5 black 500	1250	250	black	57,0	8,0	M 8x60	60	076960050001000
076960080001000 60 M 10x40 8,0 35,5 black 250 076960090001000 60 M 10x50 8,0 45,5 black 250 076960100001000 60 M 10x60 8,0 55,5 black 250 076963000001000 63 M 8x20 8,0 17,0 black 250 076963010001000 63 M 8x30 8,0 27,0 black 250 076963020001000 63 M 8x40 8,0 37,0 black 250 076963030001000 63 M 8x50 8,0 47,0 black 250 076963040001000 63 M 8x60 8,0 57,0 black 250 076963060001000 63 M 10x20 8,0 15,5 black 500	-	250	black	15,5	8,0	M 10x20	60	076960060001000
07696099001000 60 M 10x50 8,0 45,5 black 250 076960100001000 60 M 10x60 8,0 55,5 black 250 076963000001000 63 M 8x20 8,0 17,0 black 250 076963010001000 63 M 8x30 8,0 27,0 black 250 076963020001000 63 M 8x40 8,0 37,0 black 250 076963030001000 63 M 8x50 8,0 47,0 black 250 076963040001000 63 M 8x60 8,0 57,0 black 250 076963060001000 63 M 10x20 8,0 15,5 black 500	-	250	black	25,5	8,0	M 10x30	60	076960070001000
076960100001000 60 M 10x60 8,0 55,5 black 250 076963000001000 63 M 8x20 8,0 17,0 black 250 076963010001000 63 M 8x30 8,0 27,0 black 250 076963020001000 63 M 8x40 8,0 37,0 black 250 076963030001000 63 M 8x50 8,0 47,0 black 250 076963040001000 63 M 8x60 8,0 57,0 black 250 076963060001000 63 M 10x20 8,0 15,5 black 500	-	250	black	35,5	8,0	M 10x40	60	076960080001000
076963000001000 63 M 8x20 8,0 17,0 black 250 076963010001000 63 M 8x30 8,0 27,0 black 250 076963020001000 63 M 8x40 8,0 37,0 black 250 076963030001000 63 M 8x50 8,0 47,0 black 250 076963040001000 63 M 8x60 8,0 57,0 black 250 076963060001000 63 M 10x20 8,0 15,5 black 500	-	250	black	45,5	8,0	M 10x50	60	076960090001000
076963010001000 63 M 8x30 8,0 27,0 black 250 076963020001000 63 M 8x40 8,0 37,0 black 250 076963030001000 63 M 8x50 8,0 47,0 black 250 076963040001000 63 M 8x60 8,0 57,0 black 250 076963060001000 63 M 10x20 8,0 15,5 black 500	1250	250	black	55,5	8,0	M 10x60	60	076960100001000
076963020001000 63 M 8x40 8,0 37,0 black 250 076963030001000 63 M 8x50 8,0 47,0 black 250 076963040001000 63 M 8x60 8,0 57,0 black 250 076963060001000 63 M 10x20 8,0 15,5 black 500	-	250	black	17,0	8,0	M 8x20	63	076963000001000
076963030001000 63 M 8x50 8,0 47,0 black 250 076963040001000 63 M 8x60 8,0 57,0 black 250 076963060001000 63 M 10x20 8,0 15,5 black 500	1250	250	black	27,0	8,0	M 8x30	63	076963010001000
076963040001000 63 M 8x60 8,0 57,0 black 250 076963060001000 63 M 10x20 8,0 15,5 black 500	1000	250	black	37,0	8,0	M 8x40	63	076963020001000
076963060001000 63 M 10x20 8,0 15,5 black 500	1250	250	black	47,0	8,0	M 8x50	63	076963030001000
	1250	250	black	57,0	8,0	M 8x60	63	076963040001000
076963070001000 63 M 10x30 8,0 25,5 black 250	-	500	black	15,5	8,0	M 10x20	63	076963060001000
	1000	250	black	25,5	8,0	M 10x30	63	076963070001000
076963080001000 63 M 10x40 8,0 35,5 black 250	1250	250	black	35,5	8,0	M 10x40	63	076963080001000
076963090001000 63 M 10x50 8,0 45,5 black 250	-	250	black	45,5	8,0	M 10x50	63	076963090001000
076963100001000 63 M 10x60 8,0 55,5 black 250	1000	250	black	55,5	8,0	M 10x60	63	076963100001000

anti-slip-foot

Application: anti-slip-foot for the group KT

Material: TPE Standard-Colour: black **KTGC**





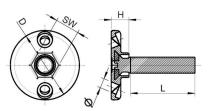
Order No.	For KT	Approx. outside Ø	Height	Colour	PU*	MOQ**
		D	H			
KT500001000	50	47	2,5	black	200	200
KT550001000	55	52	2,5	black	200	200
KT600001000	58,60,63	57	2,5	black	200	200

Adjustment plate with round plastic base and drill

KW

holes

adjustment screws Application: Material: PA GF/steel Standard-Colour: black





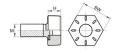
Order No.	Plate Ø	Height	Working thread length	SW	Threaded bolt	Hole Ø	Colour	PU*	MOQ**
	D	н	L						
076070150001000	35	5,0	20	ohne	M 8 x 30	6	black	500	2500
076070160001000	35	5,0	30	ohne	M 8 x 40	6	black	500	2500
076070170001000	35	5,0	40	ohne	M 8 x 50	6	black	500	2500
076070050001000	43	11,0	20	15	M 10 x 30	6	black	400	2000
076070060001000	43	11,0	30	15	M 10 x 40	6	black	400	-
076070070001000	43	11,0	40	15	M 10 x 50	6	black	250	2000



Adjustment screws with hexagonal plastic base

Application: adjustment screws Material: polyethylene Standard-Colour: black

L1



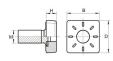


Order No.	Foot dimension	Threaded bolt	Working thread length	Height	Colour	PU*	MOQ**
	SW	M		Н			
079120010001000	20x20	M 8x20	16,0	8,0	black	1000	-
079120020001000	20x20	M 8x30	26,0	8,0	black	1000	-
079120030001000	20x20	M 8x40	36,0	8,0	black	1000	-
079120040001000	20x20	M 8x50	46,0	8,0	black	500	-
079125010001000	25x25	M 8x20	16,0	8,0	black	1000	-
079125020001000	25x25	M 8x30	26,0	8,0	black	1000	-
079125030001000	25x25	M 8x40	36,0	8,0	black	500	-
079125040001000	25x25	M 8x50	46,0	8,0	black	500	-
079125050001000	25x25	M 10x20	15,0	8,0	black	1000	-
079125060001000	25x25	M 10x30	25,0	8,0	black	500	-
079125070001000	25x25	M 10x40	35,0	8,0	black	500	-
079125080001000	25x25	M 10x50	45,0	8,0	black	500	-
079130060001000	30x30	M 8x20	16,0	8,0	black	500	-
079130070001000	30x30	M 8x30	26,0	8,0	black	500	-
079130130001000	30x30	M 8x40	36,0	8,0	black	500	2000
079130120001000	30x30	M 8x50	46,0	8,0	black	500	2000
079130010001000	30x30	M 10x20	15,0	8,0	black	500	-
079130020001000	30x30	M 10x30	25,0	8,0	black	500	-
079130030001000	30x30	M 10x40	35,0	8,0	black	500	-
079130040001000	30x30	M 10x50	45,0	8,0	black	500	-
079130040001000	30X30	IVI 10x50	45,0	8,0	ріаск	500	-

Adjustment screws with square plastic base

Application: adjustment screws Material: polyethylene Standard-Colour: black

L 2



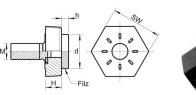


Order No.	Foot dimension	Threaded bolt	Working thread length	Height	Colour	PU*	MOQ**
	D x B	M		Н			
079020010001000	20x20	M 8x20	16,0	6,3	black	1000	-
079020020001000	20x20	M 8x30	26,0	6,3	black	1000	2000
079020030001000	20x20	M 8x40	36,0	6,3	black	1000	2000
079020040001000	20x20	M 8x50	46,0	6,3	black	500	2000
079025010001000	25x25	M 8x20	16,0	8,0	black	1000	2000
079025020001000	25x25	M 8x30	26,0	8,0	black	1000	2000
079025030001000	25x25	M 8x40	36,0	8,0	black	500	2000
079025040001000	25x25	M 8x50	46,0	8,0	black	500	2000
079025050001000	25x25	M 10x20	15,0	8,0	black	1000	2000
079025060001000	25x25	M 10x30	25,0	8,0	black	500	2000
079025070001000	25x25	M 10x40	35,0	8,0	black	500	2000
079025080001000	25x25	M 10x50	45,0	8,0	black	500	2000
079030010001000	30x30	M 10x20	15,0	8,0	black	500	2000
079030020001000	30x30	M 10x30	25,0	8,0	black	500	2000
079030030001000	30x30	M 10x40	35,0	8,0	black	500	2000
079030040001000	30x30	M 10x50	45,0	8,0	black	500	2000
079040010001000	40x40	M 8x20	16,0	8,0	black	500	2000
079040020001000	40x40	M 8x30	26,0	8,0	black	500	2000
079040030001000	40x40	M 8x40	36,0	8,0	black	500	2000
079040040001000	40x40	M 8x50	46,0	8,0	black	500	2000
079040050001000	40x40	M 10 x 20	15,0	8,0	black	500	2000
079040060001000	40x40	M 10x30	25,0	8,0	black	500	2000
079040070001000	40x40	M 10x40	35,0	8,0	black	250	2000
079040080001000	40x40	M 10x50	45,0	8,0	black	250	2000

Adjustment screws, hexagonal, with felt base

Application: adjustment screws Material: polyethylene Standard-Colour: black





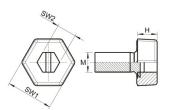


Order No.	Foot dimension	Threaded bolt	Working thread length	Height	Felt dimension	Colour	PU*	MOQ**
	SW	M		Н	d x h			
791025010001000	25x25	M 8x20	16,0	8,0	17x3,5	black	500	-
791025020001000	25x25	M 8x30	26,0	8,0	17x3,5	black	100	-
791025030001000	25x25	M 8x40	36,0	8,0	17x3,5	black	100	2000
791025040001000	25x25	M 8x50	46,0	8,0	17x3,5	black	100	2000
791025050001000	25x25	M 10x20	15,0	8,0	17x3,5	black	200	1200
791025060001000	25x25	M 10x30	25,0	8,0	17x3,5	black	500	-
791025070001000	25x25	M 10x40	35,0	8,0	17x3,5	black	500	500
791030060001000	30x30	M 8x20	16,0	8,0	22x3,5	black	100	2000
791030070001000	30x30	M 8x30	26,0	8,0	22x3,5	black	100	2000
791030130001000	30x30	M 8x40	36,0	8,0	22x3,5	black	100	-
791030010001000	30x30	M 10x20	15,0	8,0	22x3,5	black	100	2000
791030020001000	30x30	M 10x30	25,0	8,0	22x3,5	black	500	-
791030030001000	30x30	M 10x40	35,0	8,0	22x3,5	black	100	2000
791030040001000	30x30	M 10x50	45,0	8,0	22x3,5	black	100	1000

LS

Adjustment screws with hexagonal plastic base

Application: adjustment screws







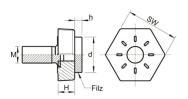
Order No.	Foot dimension	Threaded bolt	Working thread length	Height	Hexagon	Colour	PU*	MOQ**
	SW 1	M		Н	SW 2			
792019010001000	SW 19	M 8x20	16,0	8,0	8	black	1000	-
792019020001000	SW 19	M 8x30	26,0	8,0	8	black	1000	-
792019030001000	SW 19	M 8x40	36,0	8,0	8	black	500	-
792019040001000	SW 19	M 8x50	46,0	8,0	8	black	500	-
792027010001000	SW 27	M 8x20	16,0	8,0	8	black	1000	2000
792027020001000	SW 27	M 8x30	26,0	8,0	8	black	500	-
792027030001000	SW 27	M 8x40	36,0	8,0	8	black	500	2000
792027040001000	SW 27	M 8x50	46,0	8,0	8	black	500	2000
792027050001000	SW 27	M 10x20	14,0	8,0	8	black	500	-
792027060001000	SW 27	M 10x30	24,0	8,0	8	black	500	-
792027070001000	SW 27	M 10x40	34,0	8,0	8	black	500	-
792027080001000	SW 27	M 10x50	44,0	8,0	8	black	500	-

LSF

Adjustment screws, hexagonal

Application: adjustment screws

Additional Info: hexagonal head, with felt base





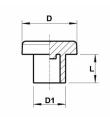


Order No.	Foot dimension	Threaded bolt	Working thread length	Height	Felt dimension	Colour	PU*	MOQ**
	SW	M	L	Н	d x h			
791019010001000	SW 19	M 8x20	16,0	8,0	16,0x3,0	black	100	2000
791019020001000	SW 19	M 8x30	26,0	8,0	16,0x3,0	black	100	2000
791019030001000	SW 19	M 8x40	36,0	8,0	16,0x3,0	black	100	2000
791019040001000	SW 19	M 8x50	46,0	8,0	16,0x3,0	black	500	2000
791027010001000	SW 27	M 8x20	16,0	8,0	20,0x3,0	black	100	2000
791027020001000	SW 27	M 8x30	26,0	8,0	20,0x3,0	black	500	-
791027030001000	SW 27	M 8x40	36,0	8,0	20,0x3,0	black	100	2000
791027040001000	SW 27	M 8x50	46,0	8,0	20,0x3,0	black	100	2000
791027050001000	SW 27	M 10x20	14,0	8,0	20,0x3,0	black	500	-
791027060001000	SW 27	M 10x30	24,0	8,0	20,0x3,0	black	100	2000
791027070001000	SW 27	M 10x40	34,0	8,0	20,0x3,0	black	100	1500
791027080001000	SW 27	M 10x50	44,0	8,0	20,0x3,0	black	100	1000

Slip stopper for adjusting screws KK 70

Application: adjustment screws

Material: TPE Standard-Colour: uncoloured YK



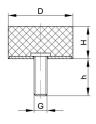




Vibration damper with threaded bolt

machine and device feets Application: Material: NR Shore A 55° / Steel

Standard-Colour: black **SDL**





Order No.	Outside Ø	Height	Threaded bolt	Colour	PU*	MOQ**
	D	Н				
T294000010001000	10	10	M 4 x 10	black	100	-
T294000020001000	10	15	M 4 x 10	black	100	-
T294000030001000	15	10	M 4 x 10	black	100	-
T294000040001000	15	15	M 4 x 10	black	100	-
T294000050001000	15	20	M 4 x 10	black	100	-
T294000060001000	15	30	M 4 x 10	black	150	150
T294000070001000	20	5	M 6 x 18	black	100	-
T294000080001000	20	10	M 6 x 18	black	100	-
T294000090001000	20	15	M 6 x 18	black	100	-
T294000100001000	20	20	M 6 x 18	black	100	-
T294000110001000	20	25	M 6 x 18	black	100	-
T294000120001000	25	10	M 6 x 18	black	100	-
T294000130001000	25	15	M 6 x 18	black	100	-
T294000140001000	25	17	M 6 x 18	black	100	-
T294000150001000	25	20	M 6 x 18	black	100	-
T294000160001000	25	25	M 6 x 18	black	100	-
T294000170001000	25	30	M 6 x 18	black	100	-
T294000180001000	30	15	M 8 x 20	black	100	-
T294000190001000	30	20	M 8 x 20	black	50	-
T294000200001000	30	25	M 8 x 20	black	50	-
T294000210001000	30	30	M 8 x 20	black	50	-
T294000220001000	40	20	M 8 x 23	black	50	-
T294000230001000	40	25	M 8 x 23	black	50	-
T294000240001000	40	30	M 8 x 23	black	50	-
T294000250001000	40	40	M 8 x 23	black	50	-
T294000260001000	50	20	M 10 x 28	black	50	-
T294000270001000	50	30	M 10 x 28	black	50	-
T294000280001000	50	40	M 10 x 28	black	50	-
T294000290001000	50	45	M 10 x 28	black	50	-
T294000300001000	50	50	M 10 x 28	black	50	-
T294000320001000	75	25	M 12 x 37	black	50	-

Vibration damper with threaded bolt

machine and device feets Application: Material: NR Shore A 55° / Steel

Standard-Colour: black





Order No.	Outside Ø	Height	Threaded bolt	Colour	PU*	MOQ**
	D	н				
T294000330001000	75	40	M 12 x 37	black	50	-
T294000340001000	75	50	M 12 x 37	black	50	-

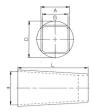
Collars for square tubes

Application: collars

Material: acrylonitrile butadiene styrene

Standard-Colour: black







Order No.	Tube dimension	Outside Ø	Outside Ø	Inside Ø	Inside Ø	Length	Colour	PU*	MOQ**
		D	Α	В	d	L			
097025250001000	25x25	36,5	28,5	25,5	33,0	70,0	black	250	500
097030300001000	30x30	43,6	33,5	30,5	40,0	70,0	black	100	600

Collars for round tubes

Application: collars

Material: acrylonitrile butadiene styrene

Standard-Colour: black





Order No.	Tube outside Ø	Outside Ø	Outside Ø	Inside Ø	Inside Ø	Length	Colour	PU*	MOQ**
		D	Α	b	d	L			
097000600001000	60	67,0	63,5	60,5	64,0	90,0	black	100	500

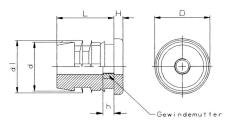
JR

Threaded inserts with metal thread

Application: for round tubes

Additional Info: Attention! Please consider that not all

glides have the same clamping ribs form





Order No.	Tube outside Ø	Thread nut	Head Ø	Height	Shaft Ø	Ribs Ø	Shaft length	Colour	PU*	MOQ**
			D	Н	d	d1	L			
068000160001000	16 x 1,5	M 5	16,1	5,0	13,1	15,0	33,5	black	2000	-
068000180001000	18 x 1,25	M 5	18,0	2,1	15,7	16,0	33,5	black	1500	-
068000200001000	20 x 1-1,5	M 8	20,2	5,0	16,0	19,0	33,5	black	1000	-
068200200001000	20 x 2	M 8	20,2	5,0	16,0	17,0	33,5	black	1000	-
068200220001000	22 x 1-2	M 8	22,0	5,0	18,8	21,0	33,5	black	1000	-
068300230001000	23 x 1,5	M 10	23,0	7,5	19,1	20,0	37,0	black	800	3200
068200250001000	25 x 1-2	M 8	25,0	5,0	20,5	24,0	33,5	black	750	-
068300250001000	25 x 1-2	M 10	25,0	5,0	20,5	24,0	33,5	black	750	-
068200280001000	28 x 1-1,5	M 8	28,2	5,0	22,7	26,0	33,5	black	600	<u>-</u>
068300280001000	28 x 1-2	M 10	28,2	5,0	22,7	26,0	33,5	black	600	-
068200300001000	30 x 1,5-2	M 8	30,0	5,0	24,2	28,5	33,5	black	500	-
068300300001000	30 x 1,5-2	M 10	30,0	5,0	24,2	28,5	33,5	black	500	-
068500300001000	30 x 3	M 10	30,0	5,0	22,0	25,0	33,5	black	500	2500
068200320001000	32 x 1-2	M 8	32,0	5,0	27,7	30,5	33,5	black	500	-
068300320001000	32 x 1,5-2	M 10	32,0	5,0	26,8	30,5	33,5	black	500	-
068300340001000	34 x 1-2	M 10	34,0	5,0	27,0	33,0	33,5	black	1500	1500
068200350001000	35 x 1,5-2	M 8	35,0	5,0	30,0	33,5	33,5	black	400	<u>-</u>
068300350001000	35 x 1,5-2	M 10	35,0	5,0	30,0	33,5	33,5	black	400	-
068300380001000	38 x 1,5-2	M 10	38,0	5,0	33,0	34,5	33,5	black	350	-
068300400001000	40 x 1-2	M 10	40,0	5,0	33,5	38,5	33,5	black	300	-
068300420001000	42 x 1-2	M 10	42,0	5,0	34,4	40,0	33,5	black	300	-
068300450001000	45 x 1,5-2	M 10	45,0	5,0	40,0	43,5	33,5	black	250	-
068400450001000	45 x 2	M 10	45,0	5,0	38,8	41,5	33,5	black	200	-
068300500001000	50 x 1,5	M 10	50,0	5,0	43,5	48,0	33,5	black	200	-
068400500001000	50 x 2	M 10	50,0	5,0	43,0	47,0	33,5	black	200	-
068300600001000	60 x 1,5	M 10	60,0	5,0	54,0	57,5	33,5	black	175	525
068300700001000	70 x 3	M 10	70,0	5,0	63,6	65,0	15,0 kurz	black	200	-



Threaded inserts

Application: for round tubes

Additional Info: Attention! Please consider that not all

glides have the same clamping ribs form

polyamide Material: Standard-Colour: black





Order No.	Tube outside Ø	Head Ø	Height	Ribs Ø	Shaft Ø	Shaft length	Thread	Colour	PU*	MOQ**
		D	Н	d1	d	L	M			
075100160001000	16	16,1	5,0	15,0	12,0	32,3	8	black	3500	-
075100180001000	18	18,0	5,0	17,0	14,0	32,3	8	black	2500	-
075200180001000	18	18,0	5,0	17,0	14,0	32,3	10	black	2500	-
075100200001000	20	20,0	5,0	19,0	13,0	32,3	8	black	2000	-
075200200001000	20	20,0	5,0	19,0	13,6	32,3	10	black	2000	-
075100220001000	22	22,0	5,0	20,5	19,0	31,5	8	black	2000	-
075200220001000	22	22,0	5,0	20,5	19,0	32,0	10	black	1800	-
075100250001000	25	25,0	5,0	23,5	22,0	32,0	8	black	1500	-
075200250001000	25	25,0	5,0	23,5	22,0	31,6	10	black	1500	-
075100280001000	28	28,0	5,0	26,0	24,0	31,5	8	black	1250	-
075200280001000	28	28,0	5,0	26,0	24,0	31,5	10	black	1250	-
075100300001000	30	30,0	5,0	29,0	27,0	31,0	8	black	1000	-
075200320001000	32	32,0	5,0	29,5	28,0	31,0	10	black	900	-
075300350001000	35	35,0	5,0	33,0	30,0	32,0	22	black	800	-
075300380001000	38	38,0	5,0	34,0	33,0	32,1	22	black	350	-
075300400001000	40	40,0	5,0	38,0	36,0	32,0	22	black	300	-
075300420001000	42	42,0	5,0	40,0	36,0	31,5	22	black	500	-
075300500001000	50	50,0	5,0	48,5	45,0	33,0	22	black	400	-

JRL

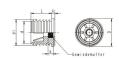


Threaded inserts with metal thread

Application: for round tubes

Additional Info: Attention! Please consider that not all

glides have the same clamping ribs form





D	- 2000 - - - 2000 - - - -
682002500001000	- 2000 -
687002500001000 25x3-3,5 M 8 25,0 4,0 17,0 19,5 25,5 black 1000 682002800001000 28x1,5-2 M 8 28,0 4,0 21,0 25,5 25,5 black 1000 687002800001000 28x1,5-2 M 10 28,0 4,0 21,0 25,5 25,5 black 1000 687002800001000 28x3-3,5 M 8 28,0 4,0 18,9 22,5 25,5 black 1000 682003000001000 30x1,5 M 8 30,0 4,0 23,0 27,5 25,5 black 500 682003000001000 30x1,5 M 10 30,0 4,0 23,0 27,5 25,5 black 500 684003000001000 30x2-2,5 M 8 30,0 4,0 22,7 26,5 25,5 black 500 68200320001000 32x1,5 M 8 32,0 4,0 25,0 29,5 25,5 black 500 68003200	- 2000 -
682002800001000 28x1,5-2 M 8 28,0 4,0 21,0 25,5 25,5 black 1000 683002800001000 28x1,5-2 M 10 28,0 4,0 21,0 25,5 25,5 black 1000 687002800001000 28x3-3,5 M 8 28,0 4,0 18,9 22,5 25,5 black 1000 682003000001000 30x1,5 M 8 30,0 4,0 23,0 27,5 25,5 black 500 68003000001000 30x2-2,5 M 8 30,0 4,0 23,0 27,5 25,5 black 500 68003000001000 30x2-2,5 M 8 30,0 4,0 22,7 26,5 25,5 black 500 68200320001000 30x2-2,5 M 10 30,0 4,0 22,7 26,5 25,5 black 500 68200320001000 32x1,5 M 8 32,0 4,0 25,0 29,5 25,5 black 500 6860032001	- 2000 -
683002800001000 28x1,5-2 M 10 28,0 4,0 21,0 25,5 25,5 black 1000 687002800001000 28x3-3,5 M 8 28,0 4,0 18,9 22,5 25,5 black 1000 68200300001000 30x1,5 M 8 30,0 4,0 23,0 27,5 25,5 black 500 68800300001000 30x1,5 M 10 30,0 4,0 23,0 27,5 25,5 black 500 68600300001000 30x2-2,5 M 8 30,0 4,0 22,7 26,5 25,5 black 500 68400300001000 30x2-2,5 M 10 30,0 4,0 22,7 26,5 25,5 black 500 68200320001000 32x1,5 M 8 32,0 4,0 25,0 29,5 25,5 black 500 68600320001000 32x2-2,5 M 8 32,0 4,0 25,0 28,5 25,5 black 500 68400320001000	- 2000 -
687002800001000 28x3-3,5 M 8 28,0 4,0 18,9 22,5 25,5 black 1000 68200300001000 30x1,5 M 8 30,0 4,0 23,0 27,5 25,5 black 500 68300300001000 30x1,5 M 10 30,0 4,0 23,0 27,5 25,5 black 500 686030300001000 30x2-2,5 M 8 30,0 4,0 22,7 26,5 25,5 black 500 68400300001000 30x2-2,5 M 8 30,0 4,0 22,7 26,5 25,5 black 500 68400300001000 32x1,5 M 8 32,0 4,0 25,0 29,5 25,5 black 500 68300320001000 32x1,5 M 8 32,0 4,0 25,0 29,5 25,5 black 500 6860320001000 32x1,5 M 8 32,0 4,0 25,0 29,5 25,5 black 500 6860320001000 32x2-2,5 M 8 32,0 4,0 25,0 29,5 25,5 black 500 6860320001000 32x2-2,5 M 8 32,0 4,0 25,0 29,5 25,5 black 500 6840320001000 32x2-2,5 M 8 32,0 4,0 25,0 28,5 25,5 black 500 6840320001000 32x2-2,5 M 10 32,0 4,0 25,0 28,5 25,5 black 500 6820320001000 35x1,5 M 8 35,0 4,0 28,0 32,5 25,5 black 500 6820350001000 35x1,5 M 10 35,0 4,0 28,0 32,5 25,5 black 500 6860350001000 35x2-2,5 M 8 35,0 4,0 28,0 31,5 25,5 black 500 68400350001000 35x2-2,5 M 8 35,0 4,0 28,0 31,5 25,5 black 500 68400350001000 35x2-2,5 M 10 35,0 4,0 28,0 31,5 25,5 black 500 6820350001000 35x2-2,5 M 10 35,0 4,0 28,0 31,5 25,5 black 500 6820350001000 35x2-2,5 M 10 35,0 4,0 28,0 31,5 25,5 black 500 6820350001000 35x3,5-4 M 8 35,0 4,0 25,0 28,5 25,5 black 500 68203520001000 35x3,5-4 M 8 35,0 4,0 25,0 28,5 25,5 black 500 68203520001000 35x3,5-4 M 8 35,0 4,0 25,0 28,5 25,5 black 500 68203520001000 35x3,5-4 M 8 35,0 4,0 25,0 28,5 25,5 black 500 68203520001000 35x3,5-4 M 8 35,0 4,0 25,0 28,5 25,5 black 500 68203520001000 35x3,5-4 M 10 35,0 4,0 25,0 28,5 25,5 black 500 68203520001000 35x3,5-4 M 10 35,0 4,0 25,0 28,5 25,5 black 500 68203520001000 35x3,5-4 M 10 35,0 4,0 25,0 28,5 25,5 black 500 682003520001000 35x3,5-4 M 10 35,0 4,0 25,0 28,5 25,5 black 500 682003520001000 35x3,5-4 M 10 35,0 4,0 25,0 28,5 25,5 black 500 682003520001000 35x3,5-4 M 10 35,0 4,0 25,0 28,5 25,5 black 500	-
68200300001000 30x1,5 M 8 30,0 4,0 23,0 27,5 25,5 black 500 68300300001000 30x1,5 M 10 30,0 4,0 23,0 27,5 25,5 black 500 686003000001000 30x2-2,5 M 8 30,0 4,0 22,7 26,5 25,5 black 500 68200320001000 30x2-2,5 M 10 30,0 4,0 22,7 26,5 25,5 black 500 68200320001000 32x1,5 M 8 32,0 4,0 25,0 29,5 25,5 black 500 68600320001000 32x2-2,5 M 8 32,0 4,0 25,0 29,5 25,5 black 500 68400320001000 32x2-2,5 M 8 32,0 4,0 25,0 28,5 25,5 black 500 68200350001000 35x1,5 M 8 35,0 4,0 28,0 32,5 25,5 black 500 688003500001000	-
68300300001000 30x1,5 M 10 30,0 4,0 23,0 27,5 25,5 black 500 68600300001000 30x2-2,5 M 8 30,0 4,0 22,7 26,5 25,5 black 500 68400300001000 30x2-2,5 M 10 30,0 4,0 22,7 26,5 25,5 black 500 68200320001000 32x1,5 M 8 32,0 4,0 25,0 29,5 25,5 black 500 68600320001000 32x1,5 M 10 32,0 4,0 25,0 29,5 25,5 black 500 68600320001000 32x2-2,5 M 8 32,0 4,0 25,0 28,5 25,5 black 500 68400320001000 32x2-2,5 M 10 32,0 4,0 25,0 28,5 25,5 black 500 682003500001000 35x1,5 M 8 35,0 4,0 28,0 32,5 25,5 black 500 686003500001000 <td>-</td>	-
68600300001000 30x2-2,5 M 8 30,0 4,0 22,7 26,5 25,5 black 500 68400300001000 30x2-2,5 M 10 30,0 4,0 22,7 26,5 25,5 black 500 682003200001000 32x1,5 M 8 32,0 4,0 25,0 29,5 25,5 black 500 686003200001000 32x1,5 M 10 32,0 4,0 25,0 29,5 25,5 black 500 686003200001000 32x2-2,5 M 8 32,0 4,0 25,0 28,5 25,5 black 500 684003200001000 32x2-2,5 M 10 32,0 4,0 25,0 28,5 25,5 black 500 682003500001000 35x1,5 M 8 35,0 4,0 28,0 32,5 25,5 black 500 686003500001000 35x2-2,5 M 8 35,0 4,0 28,0 31,5 25,5 black 500 684003500001	- - -
68400300001000 30x2-2,5 M 10 30,0 4,0 22,7 26,5 25,5 black 500 68200320001000 32x1,5 M 8 32,0 4,0 25,0 29,5 25,5 black 500 686003200001000 32x1,5 M 10 32,0 4,0 25,0 29,5 25,5 black 500 686003200001000 32x2-2,5 M 8 32,0 4,0 25,0 28,5 25,5 black 500 684003200001000 32x2-2,5 M 10 32,0 4,0 25,0 28,5 25,5 black 500 682003500001000 35x1,5 M 8 35,0 4,0 28,0 32,5 25,5 black 500 686003500001000 35x2-2,5 M 8 35,0 4,0 28,0 32,5 25,5 black 500 684003500001000 35x2-2,5 M 8 35,0 4,0 28,0 31,5 25,5 black 500 684003500001000 35x3,5-4 M 8 35,0 4,0 28,0 31,5 25,5	-
682003200001000 32x1,5 M 8 32,0 4,0 25,0 29,5 25,5 black 500 683003200001000 32x1,5 M 10 32,0 4,0 25,0 29,5 25,5 black 500 686003200001000 32x2-2,5 M 8 32,0 4,0 25,0 28,5 25,5 black 500 682003500001000 32x2-2,5 M 10 32,0 4,0 25,0 28,5 25,5 black 500 682003500001000 35x1,5 M 8 35,0 4,0 28,0 32,5 25,5 black 500 686003500001000 35x2-2,5 M 8 35,0 4,0 28,0 31,5 25,5 black 500 684003500001000 35x2-2,5 M 10 35,0 4,0 28,0 31,5 25,5 black 500 682003520001000 35x3,5-4 M 8 35,0 4,0 28,0 31,5 25,5 black 500 6830035200	-
683003200001000 32x1,5 M 10 32,0 4,0 25,0 29,5 25,5 black 500 686003200001000 32x2-2,5 M 8 32,0 4,0 25,0 28,5 25,5 black 500 68400320001000 32x2-2,5 M 10 32,0 4,0 25,0 28,5 25,5 black 500 682003500001000 35x1,5 M 8 35,0 4,0 28,0 32,5 25,5 black 500 683003500001000 35x1,5 M 10 35,0 4,0 28,0 32,5 25,5 black 500 686003500001000 35x2-2,5 M 8 35,0 4,0 28,0 32,5 25,5 black 500 686003500001000 35x2-2,5 M 8 35,0 4,0 28,0 31,5 25,5 black 500 684003500001000 35x2-2,5 M 10 35,0 4,0 28,0 31,5 25,5 black 500 682003520001000 35x3,5-4 M 8 35,0 4,0 25,0 28,5 25,5 black 500 683003520001000 35x3,5-4 M 10 35,0 4,0 25,0 28,5 25,5 black 500 683003520001000 35x3,5-4 M 10 35,0 4,0 25,0 28,5 25,5 black 500 683003520001000 35x3,5-4 M 10 35,0 4,0 25,0 28,5 25,5 black 500 683003520001000 35x3,5-4 M 10 35,0 4,0 25,0 28,5 25,5 black 500 683003520001000 38x1,5 M 8 38,0 4,0 30,5 35,8 25,5 black 500	-
686003200001000 32x2-2,5 M 8 32,0 4,0 25,0 28,5 25,5 black 500 68400320001000 32x2-2,5 M 10 32,0 4,0 25,0 28,5 25,5 black 500 682003500001000 35x1,5 M 8 35,0 4,0 28,0 32,5 25,5 black 500 686003500001000 35x1,5 M 10 35,0 4,0 28,0 32,5 25,5 black 500 686003500001000 35x2-2,5 M 8 35,0 4,0 28,0 31,5 25,5 black 500 684003500001000 35x2-2,5 M 10 35,0 4,0 28,0 31,5 25,5 black 500 682003520001000 35x3,5-4 M 8 35,0 4,0 25,0 28,5 25,5 black 500 683003520001000 35x3,5-4 M 10 35,0 4,0 25,0 28,5 25,5 black 500 68100380001000 38x1,5 M 8 38,0 4,0 25,0 28,5 25,5	
684003200001000 32x2-2,5 M 10 32,0 4,0 25,0 28,5 25,5 black 500 682003500001000 35x1,5 M 8 35,0 4,0 28,0 32,5 25,5 black 500 683003500001000 35x1,5 M 10 35,0 4,0 28,0 32,5 25,5 black 500 686003500001000 35x2-2,5 M 8 35,0 4,0 28,0 31,5 25,5 black 500 684003500001000 35x2-2,5 M 10 35,0 4,0 28,0 31,5 25,5 black 500 682003520001000 35x3,5-4 M 8 35,0 4,0 28,0 31,5 25,5 black 500 683003520001000 35x3,5-4 M 8 35,0 4,0 25,0 28,5 25,5 black 500 683003520001000 35x3,5-4 M 10 35,0 4,0 25,0 28,5 25,5 black 500 683003520001000 35x3,5-4 M 10 35,0 4,0 25,0 28,5 25,5 black 500 683003520001000 35x3,5-4 M 10 35,0 4,0 30,5 35,8 25,5 black 500	-
682003500001000 35x1,5 M 8 35,0 4,0 28,0 32,5 25,5 black 500 683003500001000 35x1,5 M 10 35,0 4,0 28,0 32,5 25,5 black 500 686003500001000 35x2-2,5 M 8 35,0 4,0 28,0 31,5 25,5 black 500 684003500001000 35x2-2,5 M 10 35,0 4,0 28,0 31,5 25,5 black 500 682003520001000 35x3,5-4 M 8 35,0 4,0 28,0 31,5 25,5 black 500 683003520001000 35x3,5-4 M 10 35,0 4,0 25,0 28,5 25,5 black 500 683003520001000 35x3,5-4 M 10 35,0 4,0 25,0 28,5 25,5 black 500 683003520001000 35x3,5-4 M 10 35,0 4,0 25,0 28,5 25,5 black 500 683003520001000 38x1,5 M 8 38,0 4,0 30,5 35,8 25,5 black 500	-
683003500001000 35x1,5 M 10 35,0 4,0 28,0 32,5 25,5 black 500 686003500001000 35x2-2,5 M 8 35,0 4,0 28,0 31,5 25,5 black 500 684003500001000 35x2-2,5 M 10 35,0 4,0 28,0 31,5 25,5 black 500 682003520001000 35x3,5-4 M 8 35,0 4,0 25,0 28,5 25,5 black 500 683003520001000 35x3,5-4 M 10 35,0 4,0 25,0 28,5 25,5 black 500 683003520001000 35x3,5-4 M 10 35,0 4,0 25,0 28,5 25,5 black 500 681003800001000 38x1,5 M 8 38,0 4,0 30,5 35,8 25,5 black 500	-
686003500001000 35x2-2,5 M 8 35,0 4,0 28,0 31,5 25,5 black 500 684003500001000 35x2-2,5 M 10 35,0 4,0 28,0 31,5 25,5 black 500 682003520001000 35x3,5-4 M 8 35,0 4,0 25,0 28,5 25,5 black 500 683003520001000 35x3,5-4 M 10 35,0 4,0 25,0 28,5 25,5 black 500 681003800001000 38x1,5 M 8 38,0 4,0 30,5 35,8 25,5 black 500	-
58400350001000 35x2-2,5 M 10 35,0 4,0 28,0 31,5 25,5 black 500 582003520001000 35x3,5-4 M 8 35,0 4,0 25,0 28,5 25,5 black 500 583003520001000 35x3,5-4 M 10 35,0 4,0 25,0 28,5 25,5 black 500 581003800001000 38x1,5 M 8 38,0 4,0 30,5 35,8 25,5 black 500	-
682003520001000 35x3,5-4 M 8 35,0 4,0 25,0 28,5 25,5 black 500 683003520001000 35x3,5-4 M 10 35,0 4,0 25,0 28,5 25,5 black 500 681003800001000 38x1,5 M 8 38,0 4,0 30,5 35,8 25,5 black 500	
683003520001000 35x3,5-4 M 10 35,0 4,0 25,0 28,5 25,5 black 500 681003800001000 38x1,5 M 8 38,0 4,0 30,5 35,8 25,5 black 500	-
681003800001000 38x1,5 M 8 38,0 4,0 30,5 35,8 25,5 black 500	2000
	1500
683003800001000 38x1.5 M 10 38.0 4.0 30.5 35.8 25.5 black 500	-
	-
682003800001000 38x2-2,5 M 8 38,0 4,0 31,0 34,8 25,5 black 500	1000
684003800001000 38x2-2,5 M 10 38,0 4,0 31,0 34,8 25,5 black 500	-
68200400001000 40x1,5 M 8 40,0 4,0 33,0 37,5 25,5 black 500	-
58300400001000 40x1,5 M 10 40,0 4,0 33,0 37,5 25,5 black 500	-
58600400001000 40x2-2,5 M 8 40,0 4,0 32,0 36,5 25,5 black 500	-
68500400001000 40x2-2,5 M 10 40,0 4,0 32,0 36,5 25,5 black 250	-
58700400001000 40x3-3,5 M 8 40,0 4,0 31,0 34,8 25,5 black 500	1000
58800400001000 40x3-3,5 M 10 40,0 4,0 31,0 34,8 25,5 black 500	1000
582004200001000 42x1,5 M 8 42,0 4,0 35,0 39,5 25,5 black 500	1000

Please note that the product illustrations are exemplary images that could deviate from the ordered/delivered products.

All of the dimensions are in mm should nothing to the contrary be stated.

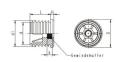
**PU = Packaging Unit, SW = Spanner opening, n.w. = not detachable, o. K. = excl. The head, o. B. = excl. The collar, m. R. = with the radius, MOQ = Minimum Order Quantity.

** MOQ: Parts with MOQ, set-up costs may apply.

Threaded inserts with metal thread

Application: for round tubes Material: polyamide Standard-Colour: black

JRL





Order No.	Tube outside Ø	Thread	Head Ø	Height	Shaft Ø	Ribs Ø	Shaft length	Colour	PU*	MOQ**
			D	Н	d	d1	L			
683004200001000	42x1,5	M 10	42,0	4,0	35,0	39,5	25,5	black	500	1000
686004200001000	42x2-2,5	M 8	42,0	4,0	35,0	38,5	25,5	black	500	1000
684004200001000	42x2-2,5	M 10	42,0	4,0	35,0	38,5	25,5	black	500	1000
687004200001000	42x3-3,5	M 8	42,0	4,0	32,0	36,5	25,5	black	500	1000
688004200001000	42x3-3,5	M 10	42,0	4,0	32,0	36,5	25,5	black	500	1000
682004220001000	42x4-4,5	M 8	42,0	4,0	31,0	34,8	25,5	black	500	1000
682004500001000	45x1,5	M 8	45,0	4,0	38,0	42,5	25,5	black	250	1000
683004500001000	45x1,5	M 10	45,0	4,0	38,0	42,5	25,5	black	250	1000
686004500001000	45x2-2,5	M 8	45,0	4,0	38,0	41,5	25,5	black	250	1000
684004500001000	45x2-2,5	M 10	45,0	4,0	38,0	41,5	25,5	black	250	-
687004500001000	45x3	M 8	45,0	4,0	35,0	39,5	25,5	black	250	1000
688004500001000	45x3	M 10	45,0	4,0	35,0	39,5	25,5	black	250	1000
682005000001000	50x1,5	M 8	50,0	4,0	43,0	47,5	25,5	black	200	-
683005000001000	50x1,5	M 10	50,0	4,0	43,0	47,5	25,5	black	250	-
686005000001000	50x2-2,5	M 8	50,0	4,0	42,0	46,5	25,5	black	250	-
684005000001000	50x2-2,5	M 10	50,0	4,0	42,0	46,5	25,5	black	250	-
682005020001000	50x4	M 8	50,0	4,0	38,0	42,5	25,5	black	250	1000
683005020001000	50x4	M 10	50,0	4,0	38,0	42,5	25,5	black	250	1000
683005400001000	54x1,5	M 10	54,0	4,0	47,0	51,5	25,5	black	250	1000
686005500001000	55x2-2,5	M 8	55,0	4,0	47,0	51,5	25,5	black	200	-
684005500001000	55x2-2,5	M 10	55,0	4,0	47,0	51,5	25,5	black	200	1000
682006000001000	60x1,5	M 8	60,0	4,0	53,0	57,5	25,5	black	250	-
683006000001000	60x1,5	M 10	60,0	4,0	53,0	57,5	25,5	black	200	-
686006000001000	60x2-2,5	M 8	60,0	4,0	53,0	56,5	25,5	black	200	1000
684006000001000	60x2-2,5	M 10	60,0	4,0	53,0	56,5	25,5	black	200	-
682006030001000	60x4,5-5	M 8	60,0	4,0	47,0	51,5	25,5	black	200	1000
686007000001000	70x3	M 8	70,0	4,0	61,0	64,5	25,5	black	250	1000
685007000001000	70x3	M 10	70,0	4,0	61,0	64,5	25,5	black	250	1000

Please note that the product illustrations are exemplary images that could deviate from the ordered/delivered products.

All of the dimensions are in mm should nothing to the contrary be stated.

**PU = Packaging Unit, SW = Spanner opening, n.w. = not detachable, o. K. = excl. The head, o. B. = excl. The collar, m. R. = with the radius, MOQ = Minimum Order Quantity.

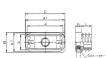
** MOQ: Parts with MOQ, set-up costs may apply.

J 2

Threaded inserts for rectangular tubes

Application: for rectangular tubes Material: polyethylene

Standard-Colour: black





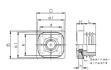
Order No.	Tube dimension	Thread	Head	Height	Shaft	Ribs	Shaft length	Colour	PU*	MOQ**
		M	D x B	Н	d x b	d1 x b1	L			
068350250001000	50x25	M 10	50,0x25,1	8,0	45,4x19,4	49,5x23,5	13,0	black	500	-
068350300001000	50x30	M 10	50,2x30,1	5,0	46,0x28,2	46,7x27,0	30,9	black	300	-
068350400001000	50x40	M 10	50,0x40,1	6,5	44,5x34,5	47,9x37,9	17,0	black	500	1000
068360300001000	60x30	M 10	60,2x30,2	6,0	53,7x24,7	57,8x28,0	13,5	black	500	-

J 3



Threaded inserts with for square tubes

Application: for square tubes Material: polyethylene Standard-Colour: black





Order No.	Tube dimension	Thread	Head	Height	Shaft Ø	Ribs	Shaft length	Colour	PU*	MOQ**
		M	D x B	Н	d x b	d1 x b1	L			
068220200001000	20x20	M 8	20,5x20,5	6,0	14,7x14,7	19,0x19,0	14,2	black	1000	-
068225250001000	25x25	M 8	25,8x25,8	7,0	19,1x19,1	22,5x22,5	13,6	black	1000	-
068325250001000	25x25	M 10	26,0x26,0	6,5	18,5x18,5	23,3x23,3	12,8	black	1000	-
068230300001000	30x30	M 8	29,8x29,8	8,0	23,0x23,0	27,0x27,0	12,8	black	500	-
068330300001000	30x30	M 10	29,8x29,8	8,0	24,0x24,0	28,3x28,3	12,8	black	1000	-
068430300001000	30x30x2,5	M 10	29,8x29,8	8,0	23,0x23,0	26,8x26,8	13,0	black	500	-
068630300001000	30x30 R6	M 10	29,8x29,8	8,0	24,0x24,0	28,8x28,8	12,8	black	1000	-
068335350001000	35x35	M 10	34,8x34,8	8,0	29,3x29,3	33,8x33,8	13,2	black	500	-
068340400001000	40x40	M 10	39,6x39,6	8,0	33,7x33,7	38,2x38,2	13,2	black	500	-
068345450001000	45x45	M 10	44,7x44,7	8,0	39,2x39,2	42,5x42,5	13,4	black	500	-

JEH



Screwed corner connection


Application: for rectangular tubes

Additional Info: for edgewise positioned tubes, 2

sections. Attention! Please consider that not all glides have the same clamping

ribs fo

polyamide Material: Standard-Colour: black





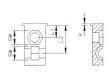
Order No.	Tube dimension	SW chamber for steel nut	Spacing	Plate thickness	Colour	PU*	MOQ**
			L	K			
685302020001000	30x20x1,5	M 8	15,0	2,0	black	600	-
686302020001000	30x20x1,5	2x M 8	15,0	2,0	black	250	-
685402020001000	40x20x1,5	M 8	30,0	2,0	black	250	-
686402020001000	40x20x1,5	2x M 8	30,0	2,0	black	250	-
687403020001000	40x30x1,5	M 10	30,0	2,0	black	250	-
688403020001000	40x30x1,5	2x M 10	30,0	2,0	black	250	-
687452530001000	45x25x2	M 10	20,0	3,0	black	300	-
688452530001000	45x25x2	2x M 10	20,0	3,0	black	250	-
687502530001000	50x25x2	M 10	20,0	3,0	black	250	-
688502530001000	50x25x2	2x M 10	20,0	3,0	black	250	-
687503020001000	50x30x1,5	M 10	30,0	2,0	black	300	-
688503020001000	50x30x1,5	2x M 10	30,0	3,0	black	250	-

JEV

Screwedcorner connection for square tubes, 2 sections

Application: screwed/screwed corner connection

Material: polyamide Standard-Colour: black





Order No.	Tube dimension	For tube wall thickness	WS chamber for steel nut	Spacing	Spacing	Head height	Colour	PU*	MOQ**
				L1	L2	K			
680202020001000	20x20	1,5	M 8	10,0		2,0	black	1000	-
680202030001000	20x20	2,0	M 8	10,0		2,0	black	250	-
680252520001000	25x25	1,5	M 8	12,5		2,0	black	600	-
681252520001000	25x25	1,5	M 10	12,5		2,0	black	250	-
681303010001000	30x30	1,3	M 10	15,0		2,0	black	400	400
680303020001000	30x30	1,5	M 8	15,0		2,0	black	400	-
680303030001000	30x30	2,0	M 8	15,0		2,0	black	400	-
681303030001000	30x30	2,0	M 10	15,0		2,0	black	400	-
682202020001000	20x20	1,5	M 8	-	27,0	2,0	black	250	-
682202030001000	20x20	2,0	M 8	-	27,0	2,0	black	250	-
682252520001000	25x25	1,5	M 8	<u>-</u>	30,0	2,0	black	250	-
683252520001000	25x25	1,5	M 10	-	30,0	2,0	black	250	-
682303020001000	30x30	1,5	M 8	-	32,0	2,0	black	250	-
682303030001000	30x30	2,0	M 8	-	33,0	2,0	black	250	-
683303030001000	30x30	2,0	M 10	-	33,0	2,0	black	250	-

Please note that the product illustrations are exemplary images that could deviate from the ordered/delivered products.

All of the dimensions are in mm should nothing to the contrary be stated.

**PU = Packaging Unit, SW = Spanner opening, n.w. = not detachable, o. K. = excl. The head, o. B. = excl. The collar, m. R. = with the radius, MOQ = Minimum Order Quantity.

** MOQ: Parts with MOQ, set-up costs may apply.

JM

Zinc diecast inserts for square/rectangular tubes

Application: for square and rectangular tubes

Material: zinc diecast Standard-Colour: metal









Order No.	Tube dimension	Height	Shaft dimension	Length	Thread	Colour	PU*	MOQ**
	В	н	d x b	L	M			
078125250004000	25x25x1,5	5,0	22,3x22,3	15,0	M 10	nature	100	100
078225250004000	25x25x2	5,0	21,3x21,3	15,0	M 10	nature	400	400
078130300004000	30x30x1,5	5,0	27,4x27,4	15,0	M 10	nature	200	200
078230300004000	30x30x2	5,0	26,2x26,2	15,0	M 10	nature	400	400
078430300004000	30x30x2,5	5,0	25,2x25,2	15,0	M 10	nature	150	150
078240400004000	40x40x2	5,0	36,2x36,2	15,0	M 10	nature	100	100
078250250004000	50x25x2	5,0	46,2x21,2	15,0	M 10	nature	100	100
078250300004000	50x30x2	5,0	46,2x26,3	15,0	M 10	nature	100	100
078260300004000	60x30x2	5,0	56,1x26,4	15,0	M 10	nature	200	200
078480300004000	80x30x2,5	5,0	75,0x25,3	15,0	M 10	nature	75	75

JS



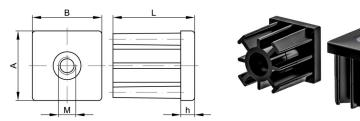
Heavy duty inserts with metal thread

Application: for square tubes

Additional Info: Attention! Please consider that not all

glides have the same clamping ribs form

Material: PA GF / steel




Order No.	Tube dimension	Thread	Flange height	Shaft dimension	Length	Axial load capacity	Colour	PU*	MOQ**
	AxB	M	h		L	N			
M170340001000	30 x 30 x 1,5	M 10	6,0	27,5 x 27,5	33,0	5500	black	140	100
M170350001000	30 x 30 x 1,5	M 12	6,0	27,5 x 27,5	33,0	5500	black	100	100
M170430001000	40 x 40 x 1,5	M 10	8,0	37,5 x 37,5	43,0	8000	black	100	100
M170440001000	40 x 40 x 1,5	M 12	8,0	37,5 x 37,5	43,0	8000	black	130	100
M170460001000	40 x 40 x 1,5	M 16	8,0	37,5 x 37,5	43,0	8000	black	130	100
M170480001000	40 x 40 x 2,0	M 10	8,0	36,5 x 36,5	43,0	8000	black	100	100
M170490001000	40 x 40 x 2,0	M 12	8,0	36,5 x 36,5	43,0	8000	black	100	100
M170510001000	40 x 40 x 2,0	M 16	8,0	36,5 x 36,5	43,0	8000	black	130	100
M170520001000	40 x 40 x 2,0	M 20	8,0	36,5 x 36,5	43,0	8000	black	100	100
M170530001000	50 x 50 x 1,5	M 12	10,0	47,5 x 47,5	55,0	9500	black	120	100
M170550001000	50 x 50 x 1,5	M 16	10,0	47,5 x 47,5	55,0	9500	black	130	100
M170590001000	50 x 50 x 2,5	M 16	10,0	45,5 x 45,5	55,0	9500	black	130	100
M170600001000	50 x 50 x 2,5	M 20	10,0	45,5 x 45,5	55,0	9500	black	130	100

Inserts with metal thread for square tubes

JV 1

Application: for square tubes Material: polyamide Standard-Colour: black





Order No.	Tube dimension	Thread	Head	Height	Ribs	Shaft length	Colour	PU*	MOQ**
		M	D x B	Н	d1 x b1	L			
068222220001000	22x22x1,5	M 8	22,0x22,0	5,0	21,0x21,0	33,5	black	1000	3500
068360600001000	60x60x2,0	M 10	60,0x60,0	5,0	Ø 59,3	33,5	black	144	-
068560600001000	60x60x2,0	M 12	60,0x60,0	5,0	Ø 59,4	33,5	black	144	-

JV 2

Inserts with metal thread for rectangular tubes

Application: for rectangular tubes

Material: polyamide Standard-Colour: black







	- · · · · ·								*****
Order No.	Tube dimension	Inread	Head	Height	Ribs	Shaft length	Colour	PU*	MOQ**
		M	D x B	н	d1 x b1	L			
068225200001000	25x20x1-2	M 8	25,2x20,2	5,0	22,0x18,7	33,5	black	500	-
068240250001000	40x25x2	M 8	40,0x25,0	5,0	35,7x22,0	33,5	black	450	-
068345250001000	45x25x1-2	M 10	45,0x24,0	5,0	42,5x22,0	22,5	black	500	1500
068260250001000	60x25x2	M 8	60,0x25,2	5,0	56,3x21,3	33,5	black	300	-
068360250001000	60x25x2	M 10	60,0x25,2	5,0	56,3x21,3	33,5	black	300	-
068370300001000	70x30x2	M 10	70,0x30,1	5,0	67,4x28,0	33,5	black	200	-
068380300001000	80x30x1-2	M 10	80,0x30,0	5,0	76,8x39,3	33,5	black	150	-

J 1



Threaded inserts for triangle tubes

Application: for triangular tubes polyethylene Material:





Order No.	Tube dimension	Thread insert	Head dimension	Height	For wall thickness	Shaft length	Colour	PU*	MOQ**
		M	D	Н		L			
068835350001000	35x35x35	M 10	je 34,5	7,5	1,5-2,0	14,6	black	500	1000

Roller holder for square/rectangular tubes

Application: roller holder

Additional Info: Attention! Please consider that not all

glides have the same clamping ribs form

polyethylene Material:







Order No.	Tube dimension	Drilled hole Ø	Head	Height	Shaft length	Insertion depth	Colour	PU*	MOQ**
			D x B	Н	L	T			
055020200001000	20x20	8	20,0x20,0	4,0	34,0	35,00	black	1000	1000
055120200001000	20x20	10	20,0x20,0	4,0	34,0	35,00	black	1000	1000
055025250001000	25x25	8	25,0x25,0	4,0	34,0	35,00	black	1000	1000
055125250001000	25x25	10	25,0x25,0	4,0	34,0	35,00	black	1000	1000
055030300001000	30x30	8	30,0x30,0	4,0	34,0	35,00	black	500	500
055130300001000	30x30	10	30,0x30,0	4,0	34,0	35,00	black	500	500


CE

Inserts for roller holders

Application: roller holder

Material: PA Standard-Colour: black







Order No.	Article	Head Ø	Height	Length	Hole Ø	Shaft Ø	Colour	PU*	MOQ**
		D	Н	L		d			
056000080001000	für Stift Ø 8 mm	18,1	2,1	28,4	8,0	10,0	black	5000	5000



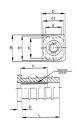
Roller holder CG 1

Application: roller holder

Additional Info: with tube coupling for square and

rectangular tubes

Material: polyethylene





Order No.	Tube dimension	Threaded coupling	Head	Ribs	Shaft	Height	Shaft length	Insertion	Colour	PU*	MOQ**
			D x B	d1 x b1	d x b	Н	L	h			
057320200001000	20x20	M 8	20,2x20,2	19,0x19, 0	15,0x15,0	6,8	30,5	25,0	black	500	-
057325250001000	25x25	M 8	25,7x25,7	23,0x23, 0	19,0x19,0	6,8	29,4	15,0	black	1000	-
057425250001000	25x25	M 10	25,0x25,0	23,0x23, 0	19,0x19,0	6,8	29,4	15,0	black	1000	-
057330300001000	30x30	M 8	30,0x30,0	28,0x28, 0	24,0x24,0	7,6	30,0	15,0	black	500	-
057430300001000	30x30	M 10	30,0x30,0	28,0x28, 0	24,0x24,0	7,6	30,0	15,0	black	500	-
057630300001000	30x30 R6	M 10	30,0x30,0	28,0x28, 0	24,0x24,0	7,6	30,0	15,0	black	500	-



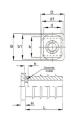
Roller holder **CG 2**

Application: roller holder

Additional Info: with nut for square and rectangular

tubes

Material: polyethylene







Order No.	Tube dimension	Thread nut	Head	Ribs	Shaft	Height	Shaft length	Insertion	Colour	PU*	MOQ**
			D x B	d1 x b1	d x b	Н	L	h			
057120200001000	20x20	M 8	20,2x20,2	19,0x19, 0	15,0x15,0	6,2	30,5	4,5	black	1000	-
057125250001000	25x25	M 8	25,7x25,7	23,0x23, 0	19,0x19,0	6,8	29,4	4,5	black	500	-
057225250001000	25x25	M 10	25,0x25,0	23,0x23, 0	19,0x19,0	6,8	29,4	5,0	black	500	-
057230300001000	30x30	M 10			24,0x24,0		30,0	5,0	black	500	-



For square, rectangular, triangular, oval, and round tubes. Height adjustment for wooden furniture.



Non-slip plugs YG2

Application:

Material: polyethylene Standard-Colour: uncolored

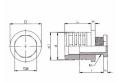


Order No.	Head Ø	Head height	For drilled hole Ø	Colour	PU*	MOQ**
094071050004001	7,5	1,0	5,0	nature	2500	-

Adjustable feet with plastic thread

for round tubes Application: Material: polyamide Standard-Colour: black

JLR





Order No.	Tube outside Ø	Height	Ribs Ø	Length	Adjusting screw	SW	Colour	PU*	MOQ**
	D	Н	d1 / d	L	Mxlxh				
070000200001000	20x1-1,5	5,0	19,0 / 16,0	33,0	12x27x5,0	19	black	2000	-
070000220001000	22x1,5-2	5,0	20,5 / 17,5	33,0	12x27x5,0	19	black	4000	4000
070000250001000	25x1-2	5,0	23,5 / 19,5	33,0	12x27x5,0	19	black	1500	-
070000280001000	28x1-2	5,0	26,5 / 22,5	33,0	16x31x5,0	27	black	1250	-
070000300001000	30x1,5-2	5,0	29,0 / 25,5	26,0	22x29x5,0	27	black	1250	-
070000320001000	32x1-2	5,0	29,5 / 27,0	33,0	22x29x5,0	27	black	1000	-
070000350001000	35x1-2	5,0	33,5 / 29,0	33,0	22x29x5,0	27	black	900	-
070000380001000	38x1,5-2	5,0	34,5 / 33,0	33,0	22x29x5,0	27	black	750	-
070000400001000	40x1-2	5,0	38,5 / 36,0	33,0	22x29x5,0	27	black	600	-
070000420001000	42x1,5-2	5,0	40,5 / 37,0	33,0	22x29x5,0	27	black	600	-
070000450001000	45x1,5-2	5,0	41,5 / 40,5	33,0	22x29x5,0	27	black	500	-
070000500001000	50x1,5-2	5,0	47,5 / 43,5	33,0	22x29x5,0	27	black	400	-

Height adjustment with movable base

Application: for round tubes Material: polyamide GF

Standard-Colour: black **JXB**






Order No.	Tube outside Ø	Rib Ø	Screwed in height	Adjusting angle	Base outside Ø	Total length L	Adjustment range	Colour	PU*	MOQ**
	D	d1	Н		D1	L				
070011400001000	40x1,5	37,3	34,0	0-40°	68,0	270,0	170	black	80	-
070041400001000	40x1,5	37,3	34,0	0-40°	68,0	185,0	100	black	80	240
070012400001000	40x2	36,5	34,0	0-40°	68,0	270,0	170	black	80	80
070042400001000	40x2	36,5	34,0	0-40°	68,0	185,0	100	black	100	400
070041420001000	42x1,5	39,3	34,0	0-40°	68,0	185,0	100	black	100	400
070012420001000	42x2	38,3	34,0	0-40°	68,0	270,0	170	black	80	240
070042420001000	42x2	38,3	34,0	0-40°	68,0	185,0	100	black	100	400

Height adjustment with fixed large base

Application: for round tubes Material: polyamide GF








Order No.	Tube outside Ø	Rib Ø	Screwed in spindle	Base outside Ø	Total length	Max. adjustment range	Colour	PU*	MOQ**
	D	d1	н	D1	L				
070001400001000	40 x 1,5	37,3	20,5	68,0	283,5	170	black	50	450
070031400001000	40 x 1,5	37,3	20,5	68,0	198,5	100	black	100	=
070002400001000	40 x 2	36,5	20,5	68,0	283,5	170	black	50	450
070032400001000	40 x 2	36,5	20,5	68,0	198,5	100	black	100	300
070001420001000	42 x 1,5	39,3	20,5	68,0	283,5	170	black	50	250
070031420001000	42 x 1,5	39,3	20,5	68,0	198,5	100	black	100	300
070032420001000	42 x 2	38,3	20,5	68,0	198,5	100	black	100	400

Height adjustment with fixed small base

Application: for round tubes Material: polyamide GF

Standard-Colour: black

JXF 2






Order No.	Tube outside Ø	Rib Ø	Screwed in spindle	Base outside Ø	Total length	Max. adjustment range	Colour	PU*	MOQ**
	D	d1	Н	D1	L				
070071400001000	40 x 1,5	37,3	20,5	40,0	283,5	170	black	100	-
070371400001000	40 x 1,5	37,3	20,5	40,0	198,5	100	black	100	500
070072400001000	40 x 2	36,5	20,5	40,0	283,5	170	black	100	-
070372400001000	40 x 2	36,5	20,5	40,0	198,5	100	black	100	-
070071420001000	42 x 1,5	39,3	20,5	40,0	283,5	170	black	50	250
070371420001000	42 x 1,5	39,3	20,5	40,0	198,5	100	black	50	250
070072420001000	42 x 2	38,3	20,5	40,0	283,5	170	black	50	400
070372420001000	42 x 2	38,3	20,5	40,0	198,5	100	black	50	400

Application: for round tubes

Material: acrylonitrile butadiene styrene





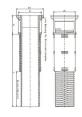


Order No.	Tube outside Ø	Rib Ø	Flange height	Base outside Ø	Adjustment range	Colour	PU*	MOQ**
	D	d1	Н	D1				
070011600001000	60x1,5	57,3	6,0	70,0	0-200	black	50	-
070012600001000	60x2,0	56,3	6,0	70,0	0-200	black	50	-
070001600001000	60x1,5	57,3	6,0	SW 60	0-200	black	50	250
070002600001000	60x2,0	56,3	6,0	SW 60	0-200	black	50	-

Application: for round tubes

Material: acrylonitrile butadiene styrene








Order No.	Tube outside Ø	Rib Ø	Screwed in spindle	Base outside Ø	Total length	Adjustment range	Colour	PU*	MOQ**
	D	d1	Н	D1	L				
070019510001000	50 x 1,5	47,3	20,5	50,0	213	120	black	75	-
070019660001000	60 x 1,5	57,3	20,5	60	213	120	black	50	100
070018660001000	60 x 2	56,3	20,5	60	213	120	black	50	350
070019530001000	50 x 1,5	47,3	20,5	60	313	200	black	60	240
070018610001000	60 x 2	56,3	20,5	66	213	120	black	50	350
070019610001000	60 x 1,5	57,3	20,5	66	213	120	black	50	100
070018530001000	50 x 2	46,3	20,5	60	313	200	black	60	180
070018510001000	50 x 2	46,3	20,5	50,0	213	120	black	75	300
070019500001000	50 x 1,5	47,3	20,5	60,0	213	120	black	80	-
070018500001000	50 x 2	46,3	20,5	60,0	213	120	black	50	-
070018550001000	55 x 2	51,2	20,5	65,0	213	120	black	50	-
070019600001000	60 x 1,5	57,3	20,5	70,0	213	120	black	50	-
070018600001000	60 x 2	56,3	20,5	70,0	213	120	black	50	-

Adjustable feet with plastic trapezoid thread

Application: for square and rectangular tubes

Material: polyamide Standard-Colour: black

JL 1





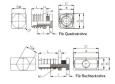
Order No.	Tube dimension	Height	Ribbed section	Length	Adjusting screw	SW	Radius	Colour	PU*	MOQ**
	D x B	Н	d x b	L	Mxlxh		R			
072030300001000	30x30x1-2	6,0	28,7x28,7	23,0	20x4x20x5,0	27	-	black	500	-
072130300001000	30x30x1-2	6,0	28,7x28,7	23,0	20x4x20x5,0	27	R6	black	500	2000



Adjustable feet with plastic thread

Application: for square and rectangular tubes Material: polyethylene, polyamide

Standard-Colour: black **JL 2**







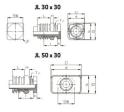
Order No.	Tube dimension	Tube wall thickness	Height	Ribbed section	Length	Adjusting screw	SW	Radius	Colour	PU*	MOQ**
	D x B		Н	d x b	L	Mxlxh		R			
070020200001000	20x20	1,5-2	5,0	17,4x17,4	17,0	10x24x4,0	20	-	black	1750	-
070025250001000	25x25	1-2	5,5	23,3x23,3	25,0	16x26x6,0	27	-	black	1000	-
070125250001000	25x25	1-2	5,5	23,3x23,3	25,0	16x26x6,0	27	R6	black	1000	2000
070030300001000	30x30	1-2	5,5	28,6x28,6	23,0	20x25x6,0	27	-	black	1000	-
070130300001000	30x30	1-2	5,5	28,6x28,6	23,0	20x25x6,0	27	R6	black	1000	-
070035350001000	35x35	1,5	5,0	32,5x32,5	29,2	22x20x5,0	28	-	black	550	-
070040400001000	40x40	1,5 - 2	5,0	37,0x37,0	29,0	22x20x5,0	28	-	black	425	-
070030200001000	30x20	1-2	5,0	28,5x18,0	32,0	12x27x5,0	20	-	black	1250	-
070040200001000	40x20	1,5	5,0	39,5x17,5	32,0	12x27x5,0	20	-	black	1000	-
070040300001000	40x30	1-2	5,0	38,5x28,5	32,0	22x30x5,0	28	-	black	700	-
070340300001000	40x30	3	5,0	35,0x25,0	32,0	22x30x5,0	28	-	black	250	-
070050200001000	50x20	1-2	5,0	48,5x18,5	32,0	12x30x5,0	20	-	black	750	-
070060300001000	60x30	1-2	5,0	58,5x28,5	32,0	22x47x5,0	27	-	black	500	-

Adjustable feet with plastic trapezoid thread

Application: for square and rectangular tubes

Material: polyethylene Standard-Colour: black

JL 3



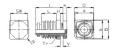


Order No.	Tube dimension	Height	Ribbed section	Length	Adjusting screw	SW	Radius	Colour	PU*	MOQ**
	D x B	Н	d x b	L	Trxlxh		R			
071030300001000	30x30x1-2	6,0	28,7x28,7	22,0	20x4x20x5,0	27	-	black	500	-
071130300001000	30x30x1-2	6,0	28,7x28,7	22,0	20x4x20x5,0	27	R6	black	500	2000
071050300001000	50x30x1,5	9,5	48,5x28,3	20,0	20x4x20x5,0	27	-	black	500	2000

Adjustable feet with plastic thread and internal safety ring

Application: for square tubes Material: polyethylene Standard-Colour: black










Order No.	Tube dimension	Height	Ribbed section	Length	Adjusting screw	SW	Radius	Colour	PU*	MOQ**
	D x B	Н	d x b	L	Mxlxh		R			
073030300001000	30x30x1-2	5,5	28,6x28,6	23,0	20x41x6,0	27	-	black	500	2000
073130300001000	30x30x1-2	5,5	28,6x28,6	23,0	20x41x6,0	27	R6	black	500	2000

Adjustable feet with plastic thread and internal safety ring

Application: for square and rectangular tubes

Material: polyethylene Standard-Colour: black









Order No.	Tube dimension	Height	Ribbed section	Length	Adjusting screw	SW	Radius	Colour	PU*	MOQ**
	D x B	Н	d x b	L	Trxlxh		R			
074030300001000	30x30x1-2	6,0	28,6x28,6	22,0	20x4x42x5,0	27	-	black	500	2000
074130300001000	30x30x1-2	6,0	28,6x28,6	22,0	20x4x42x5,0	27	R6	black	500	2000
074050300001000	50x30x1,5	9,5	48,5x28,3	20,0	20x4x42x5,0	27	-	black	500	2000

Application: for square tubes Material: polyamide GF Standard-Colour: black








Order No.	Tube dimension	Rib Ø	Screwed in spindle	Base outside Ø	Total length	Adjustment range	Colour	PU*	MOQ**
	D	d1	н	D1	L				
070084400001000	40x40x1,5	37,5x37,5	20,5	68	283,5	170	black	50	200
070094400001000	40x40x1,5	37,5x37,5	20,5	68	198,5	100	black	100	200
070084010001000	40x40x1,5	37,5x37,5	20,5	40	283,5	170	black	100	-
070094020001000	40x40x1,5	37,5x37,5	20,5	40	198,5	100	black	100	200
070024400001000	40 x 40 x 2	36,5 x 36,5	20,5	68	283,5	170	black	50	200
070034400001000	40 x 40 x 2	36,5 x 36,5	20,5	68	198,5	100	black	50	200
070044010001000	40 x 40 x 2	36,5 x 36,5	20,5	40	283,5	170	black	100	-
070044020001000	40 x 40 x 2	36,5 x 36,5	20,5	40	198,5	100	black	100	-

Application: for square tubes

Material: acrylonitrile butadiene styrene





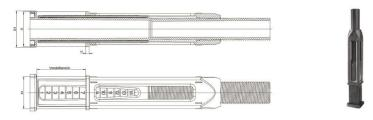


Order No.	Tube dimension	Rib dimension Ø	Screwed in spindle	Base outside Ø	Base outside	Total length	Adjustment range	Colour	PU*	MOQ**
	D	d1	H	D1	D1 x D1	L				
070035510001000	50x50x1,5	47,5x47,5	20,5	50,0	-	213	120	black	80	-
070026670001000	60x60x2	56,5x56,5	20,5	66	-	213	120	black	50	100
070026660001000	60x60x2	56,5x56,5	20,5	60	-	213	120	black	50	-
070025520001000	50x50x2	46,5x46,5	20,5	60	-	313	200	black	60	-
070025510001000	50x50x2	46,5x46,5	20,5	50,0	-	213	120	black	75	-
070035500001000	50x50x1,5	47,5x47,5	20,5	60,0	-	213	120	black	50	-
070025500001000	50x50x2	46,5x46,5	20,5	60,0	-	213	120	black	50	-
070045500001000	50x50x2	46,5x46,5	20,5	-	50x50	213	120	black	100	-
070055500001000	50x50x1,5	47,5x47,5	20,5	-	50x50	213	120	black	100	-
070026600001000	60x60x2	56,5x56x5	20,5	70,0	-	213	120	black	50	-

Application: for square tubes

Material: ABS Standard-Colour: black











Bearing bushings and spacers

Washers, spacers. Coupling and saddle spacers. Bearing and insulating bushes.





















Page: 245





Page: 257

Page: 258 Page: 267

Page: 268

Page: 269







Page: 273





Page: 275

Page: 270

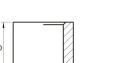
Page: 272

TB

Bearing bushes without flange

Application: bearing and insulating bushes

Material: polyamide Standard-Colour: uncoloured



С





Order No.	Drilled hole Ø	Shaft Ø	Total height	Tolerance dimension	Tolerance dimension	Colour	PU*	MOQ**
	С	Α	D	C - min/max	A - min/max			
880622010004000	8,0	12,0	10,0	8,07/8,32	12,12/12,30	nature	5000	-
880622020004000	10,0	12,0	10,0	10,09/10,32	12,07/12,36	nature	1000	-
880622030004000	8,0	14,0	10,0	8,07/8,25	14,03/14,21	nature	10000	10000
880622040004000	10,0	14,0	10,0	10,09/10,27	14,07/14,35	nature	10000	-
880622050004000	12,0	14,0	10,0	12,09/12,31	14,18/14,30	nature	5000	-
880622060004000	10,0	16,0	10,0	10,09/10,27	16,00/16,27	nature	5000	5000
880622070004000	12,0	16,0	10,0	12,09/12,27	16,09/16,27	nature	5000	-
880622080004000	12,0	18,0	14,0	12,09/12,34	18,03/18,30	nature	5000	5000
880622090004000	15,0	20,0	15,0	15,11/15,33	20,07/20,38	nature	5000	5000
880622100004000	16,0	20,0	15,0	16,11/16,43	20,17/20,36	nature	5000	5000
880622110004000	15,0	22,0	15,0	15,11/15,33	22,07/22,33	nature	5000	5000
880622120004000	16,0	22,0	15,0	16,11/16,43	22,08/22,33	nature	5000	5000
880622130004000	16,0	24,0	15,0	16,11/16,38	23,91/24,19	nature	500	-
880622140004000	20,0	24,0	15,0	20,15/20,45	24,20/24,54	nature	2000	4000
880622150004000	15,0	25,0	15,0	15,11/15,33	25,15/25,45	nature	2000	2000
880622160004000	20,0	25,0	15,0	20,15/20,45	25,15/25,45	nature	2500	2500
880622170004000	20,0	26,0	20,0	20,15/20,45	26,15/26,45	nature	2000	2000
880622180004000	20,0	28,0	20,0	20,15/20,45	28,15/28,45	nature	2000	2000
880622190004000	20,0	30,0	20,0	20,01/20,29	30,14/30,50	nature	2500	2500
880622200004000	25,0	30,0	20,0	25,15/25,66	30,45/30,69	nature	2500	2500
880622210004000	25,0	30,0	32,0	25,15/25,45	30,15/30,45	nature	500	1500
880622220004000	25,0	32,0	20,0	25,15/25,45	32,15/32,47	nature	2500	2500
880622230004000	28,0	32,0	20,0	28,20/28,60	32,15/32,45	nature	2500	2500
880622240004000	25,0	35,0	20,0	25,10/25,45	34,91/35,39	nature	500	1000
880622250004000	28,0	35,0	20,0	28,20/28,60	35,20/35,60	nature	500	1000
880622260004000	30,0	35,0	20,0	30,20/30,62	35,20/35,75	nature	500	1500
880622270004000	30,0	36,0	30,0	30,20/30,60	36,20/36,60	nature	500	1500
880622280004000	32,0	36,0	30,0	32,52/32,86	36,32/36,70	nature	500	1000
880622290004000	28,0	38,0	19,0	28,49/28,72	38,20/38,60	nature	1000	1000
880622300004000	30,0	40,0	30,0	30,20/30,60	40,15/40,60	nature	500	1500
880622310004000	32,0	40,0	30,0	32,20/32,60	40,20/40,66	nature	500	1500

Please note that the product illustrations are exemplary images that could deviate from the ordered/delivered products.

All of the dimensions are in mm should nothing to the contrary be stated.

**PU = Packaging Unit, SW = Spanner opening, n.w. = not detachable, o. K. = excl. The head, o. B. = excl. The collar, m. R. = with the radius, MOQ = Minimum Order Quantity.

** MOQ: Parts with MOQ, set-up costs may apply.

TB

Bearing bushes without flange

Application: bearing and insulating bushes

Material: polyamide Standard-Colour: uncoloured



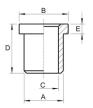




Order No.	Drilled hole Ø	Shaft Ø	Total height	Tolerance dimension	Tolerance dimension	Colour	PU*	MOQ**
	С	Α	D	C - min/max	A - min/max			
880622320004000	40,0	45,0	40,0	40,23/40,91	45,26/45,70	nature	250	1500
880622330004000	40,0	48,0	40,0	40,23/40,69	48,23/48,69	nature	150	1050
880622340004000	40,0	50,0	40,0	40,23/40,69	50,19/50,80	nature	150	750
880622350004000	50,0	56,0	50,0	50,30/50,90	56,30/56,90	nature	150	750
880622360004000	50,0	60,0	50,0	50,30/51,03	60,30/61,27	nature	150	600
880622370004000	54,0	62,0	60,0	54,30/54,90	62,30/63,27	nature	150	600

Application: bearing and insulating bushes

Material: polyamide Standard-Colour: uncoloured





Order No.	Drilled holeØ	ShaftØ	FlangeØ	Total height	Flange height	Tolerance dimension	Tolerance dimension	Colour	PU*	MOQ**
	С	Α	В	D	E	C - min/max	A - min/max			
880619010004000	6,0	8,0	10,0	10,0	2,0	6,10/6,20	7,80/8,20	nature	25000	25000
880619010004001	6,0	8,0	10,0	10,0	2,0	6,10/6,20	7,80/8,20	nature	1000	-
880619020004000	6,0	10,0	15,0	8,0	1,5	6,20/6,30	10,1/10,26	nature	1000	-
880619030004000	6,0	10,0	15,0	10,0	1,5	6,07/6,21	10,07/10,2	nature	10000	-
880619030004001	6,0	10,0	15,0	10,0	1,5	6,07/6,30	10,07/10,2	nature	1000	-
880619040004000	8,0	12,0	16,0	6,0	2,0	8,07/8,21	12,07/12,21	nature	1000	-
880619050004000	8,0	12,0	16,0	12,0	2,0	8,07/8,21	12,07/12,24	nature	1000	-
880619060004000	10,0	12,0	16,0	6,0	2,0	10,07/10,21	12,22/12,25	nature	1000	-
880619070004000	10,0	12,0	16,0	12,0	2,0	10,14/10,26	12,07/12,26	nature	1000	-
880619080004000	8,0	14,0	20,0	10,0	2,0	8,07/8,21	14,03/14,21	nature	5000	5000
380619090004000	8,0	14,0	20,0	12,0	2,0	8,15/8,24	14,05/14,26	nature	5000	5000
380619100004000	10,0	14,0	20,0	10,0	2,0	10,09/10,27	14,07/14,21	nature	1000	-
880619110004000	10,0	14,0	20,0	12,0	2,0	10,09/10,25	14,07/14,24	nature	5000	-
380619120004001	12,0	14,0	20,0	10,0	2,0	12,09/12,32	14,07/14,23	nature	1000	-
380619130004000	12,0	14,0	20,0	12,0	2,0	12,35/12,45	14,28/14,37	nature	5000	-
380619140004000	10,0	16,0	20,0	10,0	2,0	10,09/10,25	16,07/16,20	nature	1000	-
380619150004000	10,0	16,0	20,0	12,0	2,0	10,09/10,27	16,07/16,19	nature	1000	-
380619160004001	12,0	16,0	20,0	10,0	2,0	12,21/12,32	16,09/16,27	nature	1000	-
380619170004000	12,0	16,0	20,0	12,0	2,0	12,21/12,32	16,09/16,22	nature	1000	-
880619180004000	13,0	17,0	24,0	20,0	4,0	13,09/13,27	17,09/17,27	nature	5000	5000
380619190004000	14,0	17,0	24,0	20,0	4,0	14,10/14,25	17,14/17,32	nature	1000	-
380619200004000	10,0	18,0	24,0	20,0	4,0	10,16/10,34	18,11/18,27	nature	5000	5000
380619210004000	12,0	18,0	24,0	20,0	4,0	12,09/12,27	18,12/18,30	nature	500	-
880619220004000	13,0	20,0	28,0	20,0	4,0	13,09/13,27	20,08/20,27	nature	2000	2000
880619230004000	14,0	20,0	28,0	20,0	4,0	14,04/14,22	20,10/20,31	nature	2000	2000
880619240004000	15,0	20,0	28,0	20,0	4,0	15,11/15,32	20,09/20,31	nature	2000	-
880619250004000	16,0	20,0	28,0	15,0	2,0	16,11/16,33	20,09/20,29	nature	500	-
880619260004000	16,0	20,0	28,0	20,0	4,0	16,11/16,33	20,09/20,32	nature	2500	2500
880619270004000	14,0	20,0	30,0	20,0	4,0	14,06/14,27	20,09/20,27	nature	2500	2500
880619280004000	14,0	20,0	30,0	24,0	2,0	14,09/14,27	19,09/20,27	nature	2500	2500
880619290004000	15,0	20,0	30,0	20,0	4,0	15,11/15,33	20,09/20,27	nature	2500	2500

Please note that the product illustrations are exemplary images that could deviate from the ordered/delivered products.

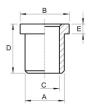
All of the dimensions are in mm should nothing to the contrary be stated.

**PU = Packaging Unit, SW = Spanner opening, n.w. = not detachable, o. K. = excl. The head, o. B. = excl. The collar, m. R. = with the radius, MOQ = Minimum Order Quantity.

** MOQ: Parts with MOQ, set-up costs may apply.

Application: bearing and insulating bushes

Material: polyamide Standard-Colour: uncoloured





Order No.	Drilled holeØ	ShaftØ	FlangeØ	Total height	Flange height	Tolerance dimension	Tolerance dimension	Colour	PU*	MOQ**
	С	Α	В	D	E	C - min/max	A - min/max			
880619300004000	16,0	20,0	30,0	20,0	4,0	16,11/16,28	20,09/20,27	nature	2500	-
880619310004000	12,0	22,0	30,0	20,0	4,0	12,26/12,38	22,05/22,25	nature	2500	-
880619320004000	14,0	22,0	30,0	20,0	4,0	14,09/14,31	22,11/22,33	nature	2500	2500
880619330004000	15,0	22,0	30,0	20,0	4,0	15,11/15,34	22,11/22,47	nature	2500	2500
880619340004000	16,0	22,0	30,0	15,0	2,0	16,11/16,41	22,15/22,39	nature	2500	-
880619350004000	16,0	22,0	30,0	20,0	4,0	16,29/16,39	22,24/22,38	nature	2500	2500
880619360004000	18,0	22,0	30,0	20,0	4,0	18,40/18,51	22,33/22,57	nature	2500	5000
880619370004000	14,0	24,0	30,0	20,0	4,0	14,09/14,27	24,11/24,33	nature	1000	2000
880619380004000	16,0	24,0	30,0	15,0	2,0	16,25/16,41	23,99/24,19	nature	2500	-
880619390004000	16,0	24,0	30,0	20,0	4,0	16,11/16,35	24,11/24,33	nature	2500	2500
380619400004000	18,0	24,0	30,0	20,0	4,0	18,11/18,37	24,11/24,33	nature	2500	2500
380619410004000	20,0	24,0	30,0	15,0	2,0	20,15/20,56	24,11/24,33	nature	2000	-
880619420004000	20,0	24,0	30,0	20,0	4,0	20,15/20,45	24,11/24,33	nature	2500	5000
380619430004000	15,0	25,0	30,0	20,0	4,0	15,11/15,33	25,11/25,33	nature	2500	2500
380619440004000	16,0	25,0	30,0	20,0	4,0	16,11/16,33	24,92/25,14	nature	2500	2500
880619450004000	18,0	25,0	30,0	20,0	4,0	18,11/18,33	25,11/25,33	nature	2500	2500
380619460004000	20,0	25,0	30,0	15,0	2,0	20,15/20,47	25,05/25,33	nature	2500	-
380619470004000	20,0	25,0	30,0	20,0	4,0	20,34/20,45	25,22/25,40	nature	2500	5000
880619480004000	22,0	25,0	30,0	20,0	4,0	22,49/22,61	25,37/25,56	nature	2500	2500
380619490004000	16,0	26,0	30,0	20,0	4,0	16,11/16,33	26,15/26,45	nature	2500	2500
880619500004000	18,0	26,0	30,0	20,0	4,0	18,11/18,33	26,15/26,45	nature	2500	2500
880619510004000	20,0	26,0	30,0	12,0	2,0	20,45/20,55	26,15/26,45	nature	2500	2500
880619520004000	20,0	26,0	30,0	20,0	4,0	20,15/20,45	26,15/26,45	nature	2500	2500
880619530004000	22,0	26,0	30,0	20,0	4,0	22,49/22,58	26,45/26,55	nature	2500	2500
380619540004000	16,0	26,0	32,0	20,0	4,0	16,11/16,33	26,15/26,45	nature	2500	2500
380619550004000	18,0	26,0	32,0	20,0	4,0	18,11/18,33	26,15/26,45	nature	2500	2500
880619560004000	20,0	26,0	32,0	15,0	2,0	20,15/20,45	26,05/26,45	nature	2500	2500
880619570004000	20,0	26,0	32,0	20,0	3,0	20,15/20,45	26,05/26,45	nature	2500	2500
880619580004000	20,0	26,0	32,0	20,0	4,0	20,15/20,45	26,15/26,45	nature	1000	2000
880619590004000	22,0	26,0	32,0	20,0	4,0	22,15/22,63	26,68/26,81	nature	2500	2500
380619600004000	20,0	28,0	34,0	20,0	4,0	20,15/20,45	28,00/28,45	nature	1000	3000

Please note that the product illustrations are exemplary images that could deviate from the ordered/delivered products.

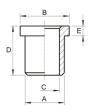
All of the dimensions are in mm should nothing to the contrary be stated.

**PU = Packaging Unit, SW = Spanner opening, n.w. = not detachable, o. K. = excl. The head, o. B. = excl. The collar, m. R. = with the radius, MOQ = Minimum Order Quantity.

** MOQ: Parts with MOQ, set-up costs may apply.

Application: bearing and insulating bushes

Material: polyamide Standard-Colour: uncoloured





Order No.	Drilled holeØ	ShaftØ	FlangeØ	Total height	Flange height	Tolerance dimension	Tolerance dimension	Colour	PU*	MOQ**
	С	Α	В	D	Е	C - min/max	A - min/max			
880619610004000	22,0	28,0	34,0	20,0	4,0	21,70/22,30	27,66/28,34	nature	1000	3000
880619620004000	20,0	30,0	36,0	20,0	3,0	20,15/20,45	30,15/30,45	nature	500	1000
880619630004000	20,0	30,0	36,0	24,0	4,0	20,15/20,45	30,15/30,45	nature	1000	2000
880619640004000	22,0	30,0	36,0	24,0	4,0	22,15/22,45	30,00/30,45	nature	1000	2000
880619650004000	24,0	30,0	36,0	24,0	4,0	24,15/24,59	30,07/30,50	nature	1000	1000
880619660004000	25,0	30,0	36,0	20,0	3,0	25,15/25,45	30,15/30,45	nature	1000	-
880619670004000	25,0	30,0	36,0	24,0	4,0	25,55 / 28,85	30,55 / 30,65	nature	1000	-
880619680004000	22,0	32,0	40,0	24,0	4,0	22,15/22,45	32,15/32,45	nature	500	1500
880619690004000	24,0	32,0	40,0	24,0	4,0	24,15/24,46	32,15/32,45	nature	500	2000
880619700004000	25,0	32,0	40,0	20,0	3,0	25,15/25,45	32,15/32,45	nature	500	1000
880619710004000	25,0	32,0	40,0	24,0	4,0	25,35/25,59	32,15/32,47	nature	500	1500
880619720004000	26,0	32,0	40,0	24,0	4,0	26,20/26,61	32,15/32,56	nature	500	-
880619730004000	28,0	32,0	40,0	24,0	4,0	28,70/28,95	32,62/32,75	nature	500	1500
880619740004000	28,0	32,0	40,0	30,0	4,0	28,70/28,95	32,15/32,45	nature	500	1500
880619750004000	30,0	32,0	40,0	24,0	4,0	30,45/30,87	32,71/32,87	nature	500	2000
880619760004000	30,0	32,0	40,0	30,0	4,0	30,62/31,05	32,57/32,75	nature	500	1000
880619770004000	24,0	35,0	45,0	24,0	4,0	24,15/24,45	34,80/35,07	nature	500	1500
880619780004000	25,0	35,0	45,0	20,0	3,0	25,15/25,45	35,16/35,26	nature	500	1000
880619790004000	25,0	35,0	45,0	24,0	4,0	25,45/25,70	35,10/35,40	nature	500	1000
880619800004000	25,0	35,0	45,0	30,0	4,0	25,15/25,45	35,20/35,60	nature	500	1000
880619810004000	26,0	35,0	45,0	24,0	4,0	26,15/26,45	34,93/35,17	nature	500	1000
880619820004000	28,0	35,0	45,0	24,0	4,0	28,63/28,78	35,14/35,27	nature	500	1000
880619830004000	28,0	35,0	45,0	30,0	4,0	28,60/28,84	35,20/35,60	nature	500	1000
880619840004000	30,0	35,0	45,0	24,0	4,0	30,60/30,80	35,20/35,60	nature	500	1500
880619850004000	30,0	35,0	45,0	30,0	4,0	30,20/30,65	35,20/35,60	nature	500	1500
880619860004000	32,0	35,0	45,0	24,0	4,0	32,71/33,22	35,20/35,71	nature	500	1000
880619870004000	32,0	35,0	45,0	30,0	4,0	32,60/32,95	35,20/35,72	nature	500	2000
880619880004000	25,0	36,0	45,0	24,0	4,0	25,23/25,60	35,88/36,23	nature	500	1000
880619890004000	26,0	36,0	45,0	24,0	4,0	26,15/26,45	36,08/36,60	nature	500	1000
880619900004000	28,0	36,0	45,0	24,0	4,0	28,62/28,78	36,17/36,60	nature	500	1000
880619910004000	30,0	36,0	45,0	24,0	4,0	30,20/30,73	36,20/36,60	nature	500	1500

Please note that the product illustrations are exemplary images that could deviate from the ordered/delivered products.

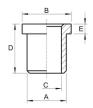
All of the dimensions are in mm should nothing to the contrary be stated.

**PU = Packaging Unit, SW = Spanner opening, n.w. = not detachable, o. K. = excl. The head, o. B. = excl. The collar, m. R. = with the radius, MOQ = Minimum Order Quantity.

** MOQ: Parts with MOQ, set-up costs may apply.

Application: bearing and insulating bushes

Material: polyamide Standard-Colour: uncoloured





Order No.	Drilled holeØ	ShaftØ	FlangeØ	Total height	Flange height	Tolerance dimension	Tolerance dimension	Colour	PU*	MOQ**
	С	Α	В	D	Е	C - min/max	A - min/max			
880619920004000	32,0	36,0	45,0	24,0	4,0	32,60/32,99	36,20/36,75	nature	500	-
880619930004000	26,0	38,0	48,0	24,0	4,0	26,05/26,30	38,20/38,60	nature	500	1000
880619940004000	28,0	38,0	48,0	24,0	4,0	28,20/28,60	38,15/38,45	nature	500	1000
880619950004000	28,0	38,0	48,0	30,0	4,0	28,20/28,60	38,18/38,60	nature	500	1000
880619960004000	30,0	38,0	48,0	24,0	4,0	30,20/30,60	38,20/38,60	nature	500	1000
880619970004000								nature	500	1000
880619980004000								nature	500	1500
880619990004000	32,0	38,0	48,0	24,0	4,0	32,20/32,60	38,20/38,60	nature	500	1500
880620000004000	28,0	40,0	50,0	24,0	4,0	28,20/28,60	40,20/40,60	nature	500	1000
880620010004000	30,0	40,0	50,0	24,0	4,0	30,20/30,60	40,20/40,60	nature	500	1000
880620020004000	32,0	40,0	50,0	24,0	4,0	32,20/32,60	40,20/40,60	nature	500	1000
380620030004000	32,0	40,0	50,0	30,0	4,0	32,20/32,60	40,20/40,60	nature	500	1000
880620040004000	33,0	40,0	50,0	24,0	4,0	33,39/33,70	40,20/40,60	nature	500	1000
880620060004000	36,0	40,0	50,0	24,0	4,0	36,56/36,89	40,20/40,60	nature	500	1000
880620070004000	32,0	44,0	54,0	40,0	5,0	32,46/32,97	44,52/44,92	nature	500	1000
880620080004000	33,0	44,0	54,0	40,0	5,0	33,20/33,66	44,20/44,75	nature	250	1000
380620090004000	36,0	44,0	54,0	40,0	5,0	36,23/36,69	44,20/44,68	nature	250	1000
880620100004000	38,0	44,0	54,0	40,0	5,0	38,23/38,69	44,67/44,92	nature	250	-
380621110004000	40,0	44,0	54,0	40,0	5,0	40,37/40,94	44,44/44,85	nature	250	-
880621120004000	36,0	48,0	58,0	40,0	5,0	36,23/36,69	48,23/48,69	nature	300	900
880621130004000	38,0	48,0	58,0	40,0	5,0	38,23/38,69	48,23/48,74	nature	250	1000
380621140004000	40,0	48,0	58,0	40,0	5,0	40,23/40,69	48,59/48,85	nature	250	1000
380621150004000	42,0	48,0	58,0	40,0	5,0	42,30/42,90	48,23/48,90	nature	250	1000
380621160004000	38,0	50,0	60,0	40,0	5,0	38,23/38,69	50,26/50,69	nature	300	600
880621170004000	40,0	50,0	60,0	40,0	5,0	40,12/40,69	50,15/50,69	nature	250	1000
380621180004000	42,0	50,0	60,0	40,0	5,0	42,30/42,90	50,23/50,80	nature	250	1000
880621190004000	40,0	56,0	70,0	40,0	5,0	40,17/40,69	55,63/56,52	nature	200	600
880621200004000	42,0	56,0	70,0	40,0	5,0	42,10/42,90	56,15/56,90	nature	200	600
880621210004000	45,0	56,0	70,0	40,0	5,0	45,30/45,90	56,20/56,90	nature	300	600
880621220004000	48,0	56,0	70,0	40,0	5,0	48,58/48,93	56,20/56,90	nature	200	1000
880621230004000	50,0	56,0	70,0	40,0	5,0	50,30/51,10	56,30/56,99	nature	200	-

Please note that the product illustrations are exemplary images that could deviate from the ordered/delivered products.


All of the dimensions are in mm should nothing to the contrary be stated.

**PU = Packaging Unit, SW = Spanner opening, n.w. = not detachable, o. K. = excl. The head, o. B. = excl. The collar, m. R. = with the radius, MOQ = Minimum Order Quantity.

** MOQ: Parts with MOQ, set-up costs may apply.

Application: bearing and insulating bushes

Material: polyamide Standard-Colour: uncoloured





Order No.	Drilled holeØ	ShaftØ	FlangeØ	Total height	Flange height	Tolerance dimension C - min/max	Tolerance dimension	Colour	PU*	MOQ**
	С	Α	В	D	E		A - min/max			
880621240004000	50,0	56,0	70,0	50,0	5,0	50,60/51,03	56,60/56,90	nature	200	1000
880621250004000	45,0	60,0	70,0	40,0	5,0	45,16/46,08	60,14/61,22	nature	200	400
880621260004000	48,0	60,0	70,0	40,0	5,0	48,30/48,95	60,30/60,90	nature	200	600
880621270004000	50,0	60,0	70,0	40,0	5,0	50,30/50,90	60,30/60,90	nature	200	800
880621280004000	50,0	60,0	70,0	50,0	5,0	50,30/50,90	60,10/60,80	nature	200	800

ΤI



Insulating bushes

Application: bearing and insulating bushes

Material: polyamide Standard-Colour: uncoloured



Order No.	Drilled hole Ø	Shaft Ø	Flange Ø	Total height	Flange height	Colour	PU*	MOQ**
	С	Α	В	D	E			
880617010004000	1,6	2,9	5,2	3,0	1,0	nature	10000	10000
880617020004000	2,1	2,9	5,2	3,0	1,0	nature	10000	-
880617030004000	1,6	2,9	6,3	3,0	1,0	nature	5000	5000
880617040004000	2,1	2,9	6,3	2,0	0,8	nature	10000	10000
880617050004000	1,6	3,2	5,2	3,0	1,0	nature	10000	10000
880617060004000	2,1	3,2	5,2	3,0	1,0	nature	10000	10000
880617070004000	2,4	3,2	5,2	3,0	1,0	nature	10000	10000
880617080004000	1,6	3,3	6,0	3,0	1,0	nature	10000	10000
880617090004000	2,1	3,3	6,0	2,5	1,0	nature	10000	10000
880617100004000	2,1	3,3	6,0	3,0	1,0	nature	10000	10000
880617110004000	2,4	3,3	6,0	3,0	1,0	nature	10000	10000
880617120004000	2,6	3,3	6,0	3,0	1,0	nature	10000	10000
380617130004000	1,6	3,5	5,1	2,0	0,8	nature	10000	10000
880617140004000	2,1	3,5	5,1	2,0	0,8	nature	10000	10000
880617150004000	2,4	3,5	5,1	2,0	0,8	nature	10000	10000
880617160004000	2,6	3,5	5,1	2,0	0,8	nature	25000	25000
880617170004000	2,8	3,5	5,1	2,0	0,8	nature	10000	10000
880617180004000	2,1	3,5	6,1	2,0	0,8	nature	10000	10000
880617190004000	2,4	3,5	6,1	2,0	0,8	nature	10000	10000
880617200004000	2,6	3,5	6,1	2,0	0,8	nature	10000	10000
880617210004000	2,8	3,5	6,1	2,0	0,8	nature	10000	10000
880617220004000	2,1	3,8	6,1	2,0	0,8	nature	10000	10000
880617230004000	2,4	3,8	6,1	2,0	0,8	nature	10000	10000
380617240004000	2,6	3,8	6,1	2,0	0,8	nature	10000	10000
880617250004000	2,8	3,8	6,1	2,0	0,8	nature	10000	10000
880617260004000	3,1	3,8	6,1	2,0	0,8	nature	10000	10000
380617270004000	2,1	3,9	10,0	3,0	1,3	nature	10000	10000
880617280004000	2,4	3,9	10,0	3,0	1,3	nature	10000	10000
880617290004000	2,6	3,9	10,0	3,0	1,3	nature	10000	10000
880617300004000	2,8	3,9	10,0	3,0	1,3	nature	10000	10000
880617310004000	3,1	3,9	10,0	3,0	1,3	nature	10000	10000

Please note that the product illustrations are exemplary images that could deviate from the ordered/delivered products.

All of the dimensions are in mm should nothing to the contrary be stated.

**PU = Packaging Unit, SW = Spanner opening, n.w. = not detachable, o. K. = excl. The head, o. B. = excl. The collar, m. R. = with the radius, MOQ = Minimum Order Quantity.

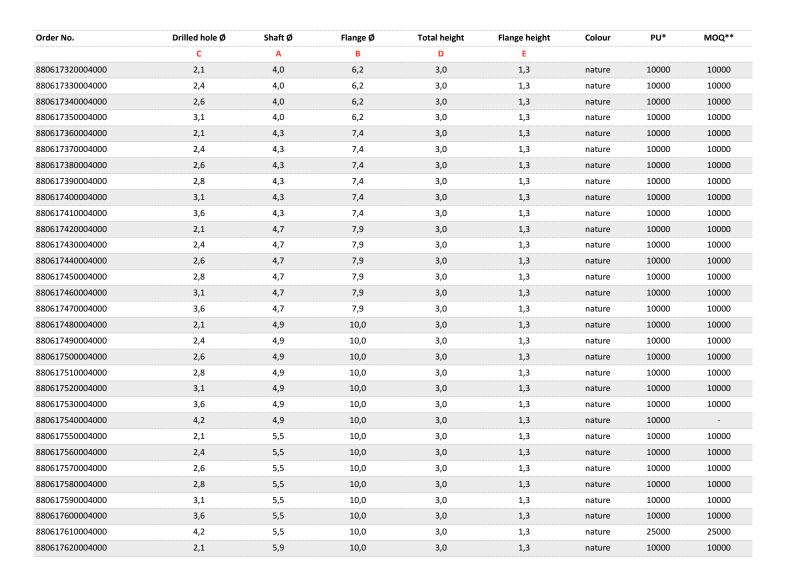
** MOQ: Parts with MOQ, set-up costs may apply.



Insulating bushes

Application: bearing and insulating bushes





^{*}PU = Packaging Unit, SW = Spanner opening, n.w. ** MOQ: Parts with MOQ, set-up costs may apply.



Insulating bushes

Application: bearing and insulating bushes



Order No.	Drilled hole Ø	Shaft Ø	Flange Ø	Total height	Flange height	Colour	PU*	MOQ**
	С	Α	В	D	E			
880617630004000	2,4	5,9	10,0	3,0	1,3	nature	10000	10000
880617640004000	2,6	5,9	10,0	3,0	1,3	nature	10000	10000
880617650004000	2,8	5,9	10,0	3,0	1,3	nature	10000	10000
880617660004000	3,1	5,9	10,0	3,0	1,3	nature	10000	10000
880617670004000	3,6	5,9	10,0	3,0	1,3	nature	10000	10000
880617680004000	4,2	5,9	10,0	3,0	1,3	nature	10000	10000
880617690004000	5,2	5,9	10,0	3,0	1,3	nature	2500	-
880617700004000	3,1	6,0	8,2	3,0	1,3	nature	10000	10000
380617710004000	3,6	6,0	8,2	3,0	1,3	nature	10000	10000
880617720004000	4,2	6,0	8,2	3,0	1,3	nature	10000	10000
880617730004000	5,2	6,0	8,2	3,0	1,3	nature	10000	10000
380617740004000	3,1	6,3	9,5	3,0	1,3	nature	10000	10000
380617750004000	3,6	6,3	9,5	3,0	1,3	nature	10000	10000
380617760004000	4,2	6,3	9,5	3,0	1,3	nature	10000	10000
380617770004000	5,2	6,3	9,5	3,0	1,3	nature	10000	10000
380617780004000	3,1	6,3	13,0	3,0	1,3	nature	10000	10000
380617790004000	3,6	6,3	13,0	3,0	1,3	nature	10000	10000
380617800004000	4,2	6,3	13,0	3,0	1,3	nature	10000	10000
880617810004000	5,2	6,3	13,0	3,0	1,3	nature	10000	10000
880618010004000	5,1	6,0	15,0	9,4	3,2	nature	10000	10000
880618020004000	3,1	6,9	15,0	3,5	1,5	nature	10000	10000
880618030004000	3,6	6,9	15,0	3,5	1,5	nature	10000	10000
380618040004000	4,2	6,9	15,0	3,5	1,5	nature	10000	10000
380618050004000	5,2	6,9	15,0	3,5	1,5	nature	2500	-
380618060004000	6,2	6,9	15,0	3,5	1,5	nature	10000	-
380618070004000	3,1	7,9	15,0	3,5	1,5	nature	10000	10000
880618080004000	3,6	7,9	15,0	3,5	1,5	nature	10000	10000
380618090004000	4,2	7,9	15,0	3,5	1,5	nature	10000	10000
880618100004000	5,2	7,9	15,0	3,5	1,5	nature	10000	10000
380618110004000	6,2	7,9	15,0	3,5	1,5	nature	10000	-
380618120004000	3,1	8,9	15,0	3,5	1,5	nature	10000	10000

Please note that the product illustrations are exemplary images that could deviate from the ordered/delivered products.

All of the dimensions are in mm should nothing to the contrary be stated.

**PU = Packaging Unit, SW = Spanner opening, n.w. = not detachable, o. K. = excl. The head, o. B. = excl. The collar, m. R. = with the radius, MOQ = Minimum Order Quantity.

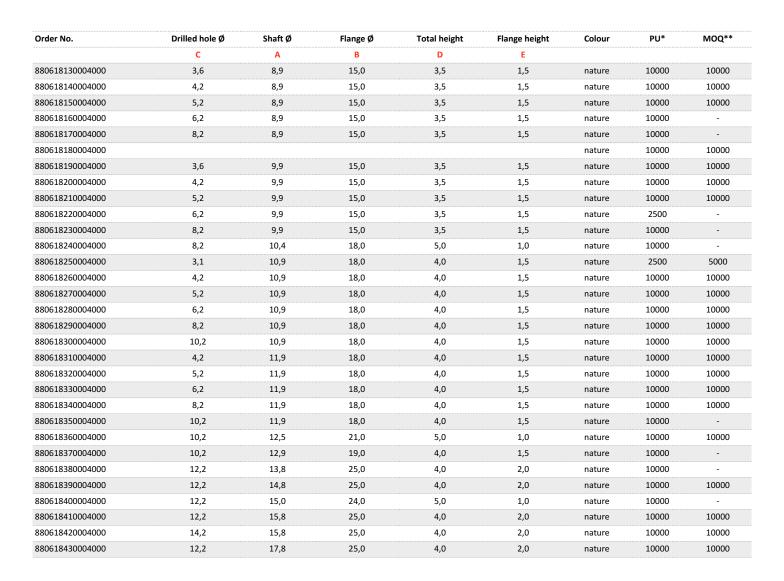
** MOQ: Parts with MOQ, set-up costs may apply.



Insulating bushes

Application: bearing and insulating bushes





^{*}PU = Packaging Unit, SW = Spanner opening, n.w. ** MOQ: Parts with MOQ, set-up costs may apply.

Insulating bushes

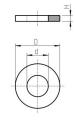
Application: bearing and insulating bushes



Order No.	Drilled hole Ø	Shaft Ø	Flange Ø	Total height	Flange height	Colour	PU*	MOQ**
	С	Α	В	D	E			
880618440004000	14,2	17,8	25,0	4,0	2,0	nature	10000	-
880618450004000	16,2	17,8	25,0	4,0	2,0	nature	10000	10000
880618460004000	16,2	19,0	23,0	25,0	1,0	nature	2500	5000
880618470004000	3,6	10,9	18,0	4,0	1,5	nature	10000	10000

Application: washers / spacers Material: polyethylene Standard-Colour: black







Order No.	Outside Ø	Height	Hole Ø	Colour	PU*	MOQ**
	D	Н	d			
088150270001000	15	2,0	7,2	black	10000	10000
088150570001000	15	5,0	7,0	black	10000	10000
088150640001000	15	6,0	4,0	black	10000	10000
088150650001000	15	6,0	5,1	black	10000	-
088150660001000	15	6,0	6,1	black	25000	-
088150850001000	15	8,0	5,0	black	10000	10000
088150860001000	15	8,0	6,2	black	1000	-
088151470001000	14	14,0	7,0	black	10000	10000
088185540001000	18	5,5	4,0***	black	10000	10000
088221060001000	22	10,0	6,0	black	5000	-
088250560001000	25	5,0	6,0	black	500	-
088320370001000	32	3,0	7,1	black	5000	5000
088401050001000	40	10,0	5,5	black	1000	-
088401010001000	40	10,0	10,5	black	2000	-

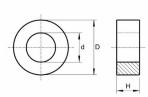
Application: washers / spacers

Additional Info: All measurements also available made of

PA 6, Surcharge: respective scale price +

20 %







Order No.	Outside Ø	Height	Hole Ø	For threads	Colour	PU*	MOQ**
	D	Н	d				
880601700001000	6	2,5	3,2	M 3	black	10000	10000
880601720001000	6	3,0	3,2	M 3	black	10000	-
880607280001000	6	3,5	3,2	M 3	black	10000	10000
880601740001000	6	5,0	3,2	M 3	black	10000	10000
880601760001000	6	7,5	3,2	M 3	black	10000	10000
880601780001000	6	10,0	3,2	M 3	black	10000	10000
880601800001000	6	12,5	3,2	M 3	black	10000	10000
880601820001000	6	15,0	3,2	M 3	black	10000	10000
880601840001000	6	17,5	3,2	M 3	black	10000	10000
880601860001000	6	20,0	3,2	M 3	black	10000	10000
880601880001000	6	22,5	3,2	M 3	black	10000	10000
880601900001000	6	25,0	3,2	M 3	black	10000	10000
880601920001000	6	30,0	3,2	M 3	black	10000	10000
880602180001000	8	2,5	3,2	M 3	black	10000	10000
880602200001000	8	3,0	3,2	M 3	black	10000	10000
880602220001000	8	5,0	3,2	M 3	black	10000	10000
880602240001000	8	7,5	3,2	M 3	black	10000	10000
880602260001000	8	10,0	3,2	M 3	black	10000	10000
880602280001000	8	12,5	3,2	M 3	black	10000	10000
880602300001000	8	15,0	3,2	M 3	black	10000	10000
880602320001000	8	17,5	3,2	M 3	black	10000	10000
880602340001000	8	20,0	3,2	M 3	black	10000	10000
880602360001000	8	22,5	3,2	M 3	black	10000	10000
880602380001000	8	25,0	3,2	M 3	black	10000	10000
880602400001000	8	30,0	3,2	M 3	black	10000	10000
880602660001000	8	2,5	4,3	M 4	black	10000	-
880602680001000	8	3,0	4,3	M 4	black	10000	10000
880602700001000	8	5,0	4,3	M 4	black	10000	-
880602720001000	8	7,5	4,3	M 4	black	10000	-
880602740001000	8	10,0	4,3	M 4	black	10000	10000
880602760001000	8	12,5	4,3	M 4	black	10000	10000

Please note that the product illustrations are exemplary images that could deviate from the ordered/delivered products.

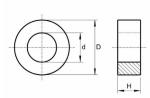
All of the dimensions are in mm should nothing to the contrary be stated.

**PU = Packaging Unit, SW = Spanner opening, n.w. = not detachable, o. K. = excl. The head, o. B. = excl. The collar, m. R. = with the radius, MOQ = Minimum Order Quantity.

** MOQ: Parts with MOQ, set-up costs may apply.

Application: washers / spacers







Order No.	Outside Ø	Height	Hole Ø	For threads	Colour	PU*	MOQ**
	D	H	d				
880602780001000	8	15,0	4,3	M 4	black	10000	10000
880602800001000	8	17,5	4,3	M 4	black	10000	10000
880602820001000	8	20,0	4,3	M 4	black	10000	10000
880602840001000	8	22,5	4,3	M 4	black	10000	10000
880602860001000	8	25,0	4,3	M 4	black	10000	10000
880602880001000	8	30,0	4,3	M 4	black	10000	10000
880602900001000	8	2,5	5,3	M 5	black	10000	10000
880602920001000	8	3,0	5,3	M 5	black	10000	10000
880602940001000	8	5,0	5,3	M 5	black	10000	10000
880602960001000	8	7,5	5,3	M 5	black	10000	10000
880602980001000	8	10,0	5,3	M 5	black	10000	10000
880603000001000	8	12,5	5,3	M 5	black	10000	10000
880603020001000	8	15,0	5,3	M 5	black	10000	10000
880603040001000	8	17,5	5,3	M 5	black	10000	10000
880603060001000	8	20,0	5,3	M 5	black	10000	10000
880603080001000	8	22,5	5,3	M 5	black	10000	10000
880603100001000	8	25,0	5,3	M 5	black	10000	10000
880603120001000	8	30,0	5,3	M 5	black	10000	10000
880603140001000	10	2,5	5,3	M 5	black	5000	-
880603160001000	10	3,0	5,3	M 5	black	20000	20000
880603180001000	10	5,0	5,3	M 5	black	10000	-
880603200001000	10	7,5	5,3	M 5	black	10000	10000
880603220001000	10	10,0	5,3	M 5	black	10000	-
880603240001000	10	12,5	5,3	M 5	black	10000	10000
880603260001000	10	15,0	5,3	M 5	black	10000	10000
880603280001000	10	17,5	5,3	M 5	black	10000	10000
880603300001000	10	20,0	5,3	M 5	black	10000	10000
880603320001000	10	22,5	5,3	M 5	black	10000	10000
880603340001000	10	25,0	5,3	M 5	black	10000	10000
880603360001000	10	30,0	5,3	M 5	black	5000	5000
880603620001000	12	2,5	5,3	M 5	black	5000	10000

Please note that the product illustrations are exemplary images that could deviate from the ordered/delivered products.

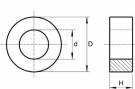
All of the dimensions are in mm should nothing to the contrary be stated.

**PU = Packaging Unit, SW = Spanner opening, n.w. = not detachable, o. K. = excl. The head, o. B. = excl. The collar, m. R. = with the radius, MOQ = Minimum Order Quantity.

** MOQ: Parts with MOQ, set-up costs may apply.

Application: washers / spacers









Outside Ø	Height	Hole Ø	For threads	Colour	PU*	MOQ**
D	Н	d				
12	3,0	5,3	M 5	black	5000	10000
12	5,0	5,3	M 5	black	10000	-
12	7,5	5,3	M 5	black	10000	10000
12	10,0	5,3	M 5	black	10000	-
12	12,5	5,3	M 5	black	10000	10000
12	15,0	5,3	M 5	black	10000	10000
12	17,5	5,3	M 5	black	10000	10000
12	20,0	5,3	M 5	black	10000	-
12	22,5	5,3	M 5	black	10000	10000
12	25,0	5,3	M 5	black	10000	10000
12	30,0	5,3	M 5	black	5000	5000
15	2,5	5,3	M 5	black	10000	10000
15	3,0	5,3	M 5	black	10000	-
15	5,0	5,3	M 5	black	20000	-
15	7,5	5,3	M 5	black	10000	10000
15	10,0	5,3	M 5	black	10000	-
15	12,5	5,3	M 5	black	10000	10000
15	15,0	5,3	M 5	black	5000	5000
15	16,0	5,3	M 5	black	5000	-
15	17,5	5,3	M 5	black	5000	-
15	20,0	5,3	M 5	black	5000	-
15	22,5	5,3	M 5	black	5000	10000
15	25,0	5,3	M 5	black	5000	5000
15	30,0	5,3	M 5	black	5000	5000
15	5,0	6,3	M 6	black	10000	-
15	6,0	6,3	M 6	black	5000	-
20	2,5	5,3	M 5	black	10000	10000
20	3,0	5,3	M 5	black	10000	10000
20	5,0	5,3	M 5	black	10000	-
20	7,5	5,3	M 5	black	10000	-
20	10,0	5,3	M 5	black	5000	10000
	D 12 12 12 12 12 12 12 12 12 12 12 12 12	D H 12 3,0 12 5,0 12 7,5 12 10,0 12 12,5 12 15,0 12 15,0 12 20,0 12 22,5 12 20,0 12 22,5 13 3,0 15 2,5 15 10,0 15 7,5 15 10,0 15 12,5 15 15,0 15 15 15,0	D H d 12 3,0 5,3 12 5,0 5,3 12 7,5 5,3 12 10,0 5,3 12 12,5 5,3 12 15,0 5,3 12 17,5 5,3 12 20,0 5,3 12 22,5 5,3 12 25,0 5,3 12 25,0 5,3 12 30,0 5,3 15 2,5 5,3 15 3,0 5,3 15 5,0 5,3 15 7,5 5,3 15 10,0 5,3 15 12,5 5,3 15 16,0 5,3 15 16,0 5,3 15 17,5 5,3 15 20,0 5,3 15 20,0 5,3 15 20,0 5,3 <tr< td=""><td>D H d 12 3,0 5,3 M5 12 5,0 5,3 M5 12 7,5 5,3 M5 12 10,0 5,3 M5 12 12,5 5,3 M5 12 15,0 5,3 M5 12 17,5 5,3 M5 12 20,0 5,3 M5 12 20,0 5,3 M5 12 22,5 5,3 M5 12 25,0 5,3 M5 12 25,0 5,3 M5 12 30,0 5,3 M5 12 30,0 5,3 M5 15 2,5 5,3 M5 15 3,0 5,3 M5 15 5,0 5,3 M5 15 10,0 5,3 M5 15 12,5 5,3 M5 15</td><td>D H d 12 3,0 5,3 M 5 black 12 5,0 5,3 M 5 black 12 7,5 5,3 M 5 black 12 10,0 5,3 M 5 black 12 12,5 5,3 M 5 black 12 15,0 5,3 M 5 black 12 17,5 5,3 M 5 black 12 20,0 5,3 M 5 black 12 20,0 5,3 M 5 black 12 22,5 5,3 M 5 black 12 25,0 5,3 M 5 black 15 3,0 5,3 M 5 black 15 5,0 5,3 <td< td=""><td>D H d 12 3,0 5,3 M 5 black 5000 12 5,0 5,3 M 5 black 10000 12 7,5 5,3 M 5 black 10000 12 10,0 5,3 M 5 black 10000 12 12,5 5,3 M 5 black 10000 12 15,0 5,3 M 5 black 10000 12 17,5 5,3 M 5 black 10000 12 20,0 5,3 M 5 black 10000 12 22,5 5,3 M 5 black 10000 12 22,5 5,3 M 5 black 10000 12 22,5 5,3 M 5 black 10000 12 25,0 5,3 M 5 black 10000 15 3,0 5,3 M 5 black 10000 15</td></td<></td></tr<>	D H d 12 3,0 5,3 M5 12 5,0 5,3 M5 12 7,5 5,3 M5 12 10,0 5,3 M5 12 12,5 5,3 M5 12 15,0 5,3 M5 12 17,5 5,3 M5 12 20,0 5,3 M5 12 20,0 5,3 M5 12 22,5 5,3 M5 12 25,0 5,3 M5 12 25,0 5,3 M5 12 30,0 5,3 M5 12 30,0 5,3 M5 15 2,5 5,3 M5 15 3,0 5,3 M5 15 5,0 5,3 M5 15 10,0 5,3 M5 15 12,5 5,3 M5 15	D H d 12 3,0 5,3 M 5 black 12 5,0 5,3 M 5 black 12 7,5 5,3 M 5 black 12 10,0 5,3 M 5 black 12 12,5 5,3 M 5 black 12 15,0 5,3 M 5 black 12 17,5 5,3 M 5 black 12 20,0 5,3 M 5 black 12 20,0 5,3 M 5 black 12 22,5 5,3 M 5 black 12 25,0 5,3 M 5 black 15 3,0 5,3 M 5 black 15 5,0 5,3 <td< td=""><td>D H d 12 3,0 5,3 M 5 black 5000 12 5,0 5,3 M 5 black 10000 12 7,5 5,3 M 5 black 10000 12 10,0 5,3 M 5 black 10000 12 12,5 5,3 M 5 black 10000 12 15,0 5,3 M 5 black 10000 12 17,5 5,3 M 5 black 10000 12 20,0 5,3 M 5 black 10000 12 22,5 5,3 M 5 black 10000 12 22,5 5,3 M 5 black 10000 12 22,5 5,3 M 5 black 10000 12 25,0 5,3 M 5 black 10000 15 3,0 5,3 M 5 black 10000 15</td></td<>	D H d 12 3,0 5,3 M 5 black 5000 12 5,0 5,3 M 5 black 10000 12 7,5 5,3 M 5 black 10000 12 10,0 5,3 M 5 black 10000 12 12,5 5,3 M 5 black 10000 12 15,0 5,3 M 5 black 10000 12 17,5 5,3 M 5 black 10000 12 20,0 5,3 M 5 black 10000 12 22,5 5,3 M 5 black 10000 12 22,5 5,3 M 5 black 10000 12 22,5 5,3 M 5 black 10000 12 25,0 5,3 M 5 black 10000 15 3,0 5,3 M 5 black 10000 15

Please note that the product illustrations are exemplary images that could deviate from the ordered/delivered products.

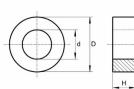
All of the dimensions are in mm should nothing to the contrary be stated.

**PU = Packaging Unit, SW = Spanner opening, n.w. = not detachable, o. K. = excl. The head, o. B. = excl. The collar, m. R. = with the radius, MOQ = Minimum Order Quantity.

** MOQ: Parts with MOQ, set-up costs may apply.

Application: washers / spacers









Order No.	Outside Ø	Height	Hole Ø	For threads	Colour	PU*	MOQ**
	D	H	d				
880605420001000	20	12,5	5,3	M 5	black	5000	10000
880605440001000	20	15,0	5,3	M 5	black	5000	5000
880605460001000	20	17,5	5,3	M 5	black	5000	-
880605480001000	20	20,0	5,3	M 5	black	2500	7500
880605500001000	20	22,5	5,3	M 5	black	2500	2500
880605520001000					black	2500	2500
880605540001000	20	30,0	5,3	M 5	black	2500	-
380603380001000	10	2,5	6,3	M 6	black	5000	10000
380603400001000	10	3,0	6,3	M 6	black	5000	-
880603420001000	10	5,0	6,3	M 6	black	1000	-
880603440001000	10	7,5	6,3	M 6	black	10000	-
880603460001000	10	10,0	6,3	M 6	black	10000	-
380603480001000	10	12,5	6,3	M 6	black	10000	10000
380603500001000	10	15,0	6,3	M 6	black	10000	10000
380603520001000	10	17,5	6,3	M 6	black	10000	10000
380603540001000	10	20,0	6,3	M 6	black	10000	-
880603560001000	10	22,5	6,3	M 6	black	10000	10000
880603580001000	10	25,0	6,3	M 6	black	10000	10000
880603600001000	10	30,0	6,3	M 6	black	5000	5000
880603860001000	12	2,5	6,3	M 6	black	10000	-
380603880001000	12	3,0	6,3	M 6	black	5000	-
880603900001000	12	5,0	6,3	M 6	black	10000	-
880603920001000	12	7,5	6,3	M 6	black	10000	10000
380603940001000	12	10,0	6,3	M 6	black	20000	20000
880603960001000	12	12,5	6,3	M 6	black	10000	10000
380603980001000	12	15,0	6,3	M 6	black	10000	10000
380604000001000	12	17,5	6,3	M 6	black	10000	10000
380604020001000	12	20,0	6,3	M 6	black	10000	10000
380604040001000	12	22,5	6,3	M 6	black	10000	10000
380604060001000	12	25,0	6,3	M 6	black	10000	10000
380604080001000	12	30,0	6,3	M 6	black	5000	10000

Please note that the product illustrations are exemplary images that could deviate from the ordered/delivered products.

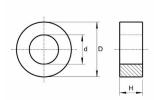
All of the dimensions are in mm should nothing to the contrary be stated.

**PU = Packaging Unit, SW = Spanner opening, n.w. = not detachable, o. K. = excl. The head, o. B. = excl. The collar, m. R. = with the radius, MOQ = Minimum Order Quantity.

** MOQ: Parts with MOQ, set-up costs may apply.

Application: washers / spacers







Order No.	Outside Ø	Height	Hole Ø	For threads	Colour	PU*	MOQ**
	D	H	d				
880604580001000	15	2,5	6,3	M 6	black	10000	-
880604600001000	15	3,0	6,3	M 6	black	20000	-
880604620001000	15	4,0	6,3	M 6	black	5000	-
880604660001000	15	7,5	6,3	M 6	black	5000	-
880604680001000	15	10,0	6,3	M 6	black	5000	-
880604700001000	15	12,5	6,3	M 6	black	10000	10000
880604720001000	15	15,0	6,3	M 6	black	5000	-
880604740001000	15	17,5	6,3	M 6	black	5000	5000
880604760001000	15	20,0	6,3	M 6	black	5000	-
880604780001000	15	22,5	6,3	M 6	black	5000	5000
880604800001000	15	25,0	6,3	M 6	black	5000	-
880604820001000	15	30,0	6,3	M 6	black	5000	-
880605560001000	20	2,5	6,3	M 6	black	10000	-
880605580001000	20	3,0	6,3	M 6	black	5000	-
880605600001000	20	5,0	6,3	M 6	black	5000	-
880605620001000	20	7,5	6,3	M 6	black	5000	-
880605640001001	20	10,0	6,3	M 6	black	1000	-
880605660001000	20	12,5	6,3	M 6	black	5000	-
880605680001000	20	15,0	6,3	M 6	black	5000	-
880605700001000	20	17,5	6,3	M 6	black	5000	-
880605720001000	20	20,0	6,3	M 6	black	2500	-
880605740001000	20	22,5	6,3	M 6	black	2500	5000
880605760001000	20	25,0	6,3	M 6	black	2500	2500
880605780001000	20	30,0	6,3	M 6	black	2000	-
880604100001000	12	2,5	8,4	M 8	black	5000	10000
880604120001000	12	3,0	8,4	M 8	black	5000	10000
880608130001000	12	4,0	8,4	M 8	black	10000	10000
880604140001000	12	5,0	8,4	M 8	black	10000	-
880604160001000	12	7,5	8,4	M 8	black	10000	-
880604180001000	12	10,0	8,4	M 8	black	10000	-
880604200001000	12	12,5	8,4	M 8	black	10000	10000

Please note that the product illustrations are exemplary images that could deviate from the ordered/delivered products.

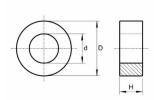
All of the dimensions are in mm should nothing to the contrary be stated.

**PU = Packaging Unit, SW = Spanner opening, n.w. = not detachable, o. K. = excl. The head, o. B. = excl. The collar, m. R. = with the radius, MOQ = Minimum Order Quantity.

** MOQ: Parts with MOQ, set-up costs may apply.

Application: washers / spacers







Order No.	Outside Ø	Height	Hole Ø	For threads	Colour	PU*	MOQ**
	D	Н	d				
880604220001000	12	15,0	8,4	M 8	black	10000	10000
880604240001000	12	17,5	8,4	M 8	black	10000	10000
880604260001000	12	20,0	8,4	M 8	black	10000	-
880604280001000	12	22,5	8,4	M 8	black	10000	-
880604300001000	12	25,0	8,4	M 8	black	10000	10000
880604320001000	12	30,0	8,4	M 8	black	5000	10000
880604840001000	15	2,5	8,4	M 8	black	10000	-
880604860001000	15	3,0	8,4	M 8	black	10000	-
880604880001000	15	5,0	8,4	M 8	black	1000	-
880604900001000	15	7,5	8,4	M 8	black	10000	-
880604920001000	15	10,0	8,4	M 8	black	5000	-
880604940001000	15	12,5	8,4	M 8	black	10000	10000
880604960001000	15	15,0	8,4	M 8	black	5000	-
880604980001000	15	17,5	8,4	M 8	black	5000	10000
880605000001000	15	20,0	8,4	M 8	black	5000	10000
880605020001000	15	22,5	8,4	M 8	black	5000	10000
880605040001000	15	25,0	8,4	M 8	black	5000	5000
880605060001000	15	30,0	8,4	M 8	black	5000	5000
880605800001000	20	2,5	8,4	M 8	black	5000	10000
880605820001000	20	3,0	8,4	M 8	black	5000	-
880605840001000	20	5,0	8,4	M 8	black	5000	-
880605860001000	20	7,5	8,4	M 8	black	10000	-
880605880001000	20	10,0	8,4	M 8	black	5000	-
880605900001000	20	12,5	8,4	M 8	black	5000	-
880605920001001	20	15,0	8,4	M 8	black	500	-
880605940001000	20	17,5	8,4	M 8	black	5000	-
880605960001000	20	20,0	8,4	M 8	black	1000	-
880605980001000	20	22,5	8,4	M 8	black	2500	5000
880606000001000	20	25,0	8,4	M 8	black	2500	-
880606020001000	20	30,0	8,4	M 8	black	2500	-
880606520001000	25	2,5	8,4	M 8	black	10000	-

Please note that the product illustrations are exemplary images that could deviate from the ordered/delivered products.

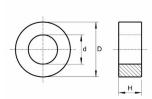
All of the dimensions are in mm should nothing to the contrary be stated.

**PU = Packaging Unit, SW = Spanner opening, n.w. = not detachable, o. K. = excl. The head, o. B. = excl. The collar, m. R. = with the radius, MOQ = Minimum Order Quantity.

** MOQ: Parts with MOQ, set-up costs may apply.

Application: washers / spacers








Order No.	Outside Ø	Height	Hole Ø	For threads	Colour	PU*	MOQ**
	D	Н	d				
880606540001000	25	3,0	8,4	M 8	black	10000	-
880606560001000	25	5,0	8,4	M 8	black	5000	-
880606580001000	25	7,5	8,4	M 8	black	5000	-
880606600001000	25	10,0	8,4	M 8	black	1000	-
880606620001000	25	12,5	8,4	M 8	black	2500	-
880606640001000	25	15,0	8,4	M 8	black	2500	-
880606660001000	25	17,5	8,4	M 8	black	2500	2500
880606680001000	25	20,0	8,4	M 8	black	2500	-
880606700001000	25	22,5	8,4	M 8	black	2000	4000
880606720001000	25	25,0	8,4	M 8	black	1000	-
880607240001000	25	28,0	8,4	M 8	black	2500	2500
880606740001000	25	30,0	8,4	M 8	black	2000	-
880605080001000	15	2,5	10,5	M 10	black	10000	-
880605100001000	15	3,0	10,5	M 10	black	10000	-
880605120001000	15	5,0	10,5	M 10	black	10000	-
880605140001000	15	7,5	10,5	M 10	black	10000	10000
880605160001000	15	10,0	10,5	M 10	black	5000	-
880605180001000	15	12,5	10,5	M 10	black	10000	-
880605200001000	15	15,0	10,5	M 10	black	5000	-
880605220001000	15	17,5	10,5	M 10	black	5000	5000
880605240001000	15	20,0	10,5	M 10	black	5000	10000
880605260001000	15	22,5	10,5	M 10	black	5000	5000
880605280001000	15	25,0	10,5	M 10	black	5000	10000
880605300001000	15	30,0	10,5	M 10	black	1000	-
880606040001000	20	2,5	10,5	M 10	black	25000	25000
880606060001000	20	3,0	10,5	M 10	black	10000	10000
880606080001000	20	5,0	10,5	M 10	black	5000	-
880606100001000	20	7,5	10,5	M 10	black	10000	-
880606120001000	20	10,0	10,5	M 10	black	5000	-
880606140001000	20	12,5	10,5	M 10	black	5000	5000
880606160001000	20	15,0	10,5	M 10	black	5000	-

Application: washers / spacers



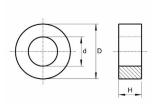




Order No.	Outside Ø	Height	Hole Ø	For threads	Colour	PU*	MOQ**
	D	Н	d				
880606180001000	20	17,5	10,5	M 10	black	5000	10000
880606200001000	20	20,0	10,5	M 10	black	2500	-
880606220001000	20	22,5	10,5	M 10	black	2500	5000
880606240001000	20	25,0	10,5	M 10	black	2500	-
880606260001000	20	30,0	10,5	M 10	black	2500	-
880606760001000	25	2,5	10,5	M 10	black	10000	10000
880606780001000	25	3,0	10,5	M 10	black	10000	-
880606800001000	25	5,0	10,5	M 10	black	10000	10000
880606820001000	25	7,5	10,5	M 10	black	5000	-
880606840001000	25	10,0	10,5	M 10	black	5000	-
880606860001000	25	12,5	10,5	M 10	black	1000	-
880606880001000	25	15,0	10,5	M 10	black	1000	6000
880606900001000	25	17,5	10,5	M 10	black	2000	4000
880606920001000	25	20,0	10,5	M 10	black	2500	-
880606940001000	25	22,5	10,5	M 10	black	2500	7500
880606960001000	25	25,0	10,5	M 10	black	2000	2000
880606980001000	25	30,0	10,5	M 10	black	1500	-
880606280001000	20	2,5	13,0	M 12	black	10000	10000
880606300001000	20	3,0	13,0	M 12	black	5000	5000
880606320001000	20	5,0	13,0	M 12	black	10000	10000
880606340001000	20	7,5	13,0	M 12	black	10000	-
880606360001000	20	10,0	13,0	M 12	black	5000	10000
880606380001000	20	12,5	13,0	M 12	black	5000	10000
880606400001000	20	15,0	13,0	M 12	black	5000	10000
880606420001000	20	17,5	13,0	M 12	black	5000	5000
880606440001000	20	20,0	13,0	M 12	black	2500	7500
880606460001000	20	22,5	13,0	M 12	black	2500	5000
880606480001000	20	25,0	13,0	M 12	black	500	-
880606500001000	20	30,0	13,0	M 12	black	2500	-
880607000001000	25	2,5	13,0	M 12	black	10000	10000
880607020001000	25	3,0	13,0	M 12	black	10000	10000

Application: washers / spacers





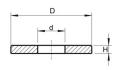


Order No.	Outside Ø	Height	Hole Ø	For threads	Colour	PU*	MOQ**
	D	H	d				
880607040001000	25	5,0	13,0	M 12	black	10000	-
880607060001000	25	7,5	13,0	M 12	black	5000	10000
880607080001000	25	10,0	13,0	M 12	black	5000	-
880607100001000	25	12,5	13,0	M 12	black	2000	6000
880607120001000	25	15,0	13,0	M 12	black	500	-
880607140001000	25	17,5	13,0	M 12	black	2000	6000
880607160001000	25	20,0	13,0	M 12	black	2500	5000
880607180001000	25	22,5	13,0	M 12	black	2500	5000
880607200001000	25	25,0	13,0	M 12	black	2000	4000
880607220001000	25	30,0	13,0	M 12	black	2000	4000

Washers similar to DIN 125

TU 1

Application: washers / spacers Material: polyamide Standard-Colour: uncoloured





Order No.	Outside Ø	Height	Hole Ø	For threads	Colour	PU*	MOQ**
	D	Н	d				
380600550004000	6,0	0,5	2,5	M 2,3	nature	5000	50000
380600560004000	6,0	0,5	2,7	M 2,5	nature	5000	-
380600570004000	7,0	0,5	2,8	M 2,6	nature	5000	-
380600580004000	7,0	0,5	3,2	M 3,0	nature	5000	10000
380600590004000	8,0	0,5	3,7	M 3,5	nature	5000	80000
380600600004000	9,0	0,8	4,3	M 4,0	nature	5000	-
380600610004000	10,0	1,0	5,3	M 5,0	nature	5000	-
380600490004000	12,0	1,5	5,4	M 5,0	nature	25000	25000
380600500004000	12,0	1,5	6,5	M 6,0	nature	5000	25000
880600620004000	12,0	1,6	6,4	M 6,0	nature	5000	-
880600630004000	14,0	1,6	7,4	M 7,0	nature	5000	-
880600640004000	16,0	1,6	8,4	M 8,0	nature	5000	-
380600510004000	17,0	2,0	8,6	M 8,0	nature	5000	-
880600650004000	20,0	2,0	10,5	M 10,0	nature	5000	-
880600520004000	21,0	2,5	10,6	M 10,0	nature	5000	20000
880600660004000	28,0	2,5	15,0	M 14,0	nature	1000	-
880600540004000	30,0	3,0	17,0	M 16,0	nature	1000	10000
880600670004000	37,0	3,0	21,0	M 20,0	nature	1000	-
80600680004000	39,0	3,0	23,0	M 22,0	nature	1000	-
880600690004000	44,0	4,0	25,0	M 24,0	nature	1000	-
880600700004000	50,0	4,0	27,0	M 26,0	nature	1000	-
880600710004000	50,0	4,0	28,0	M 27,0	nature	1000	-
880600720004000	50,0	4,0	29,0	M 28,0	nature	10000	10000
880600730004000	56,0	4,0	31,0	M 30,0	nature	1000	-
80600740004000	60,0	5,0	33,0	M 32,0	nature	500	-
880600750004000	60,0	5,0	34,0	M 33,0	nature	1000	1000
80600760004000	66,0	5,0	37,0	M 36,0	nature	500	-
880600780004000	72,0	6,0	40,0	M 39,0	nature	500	-
80600790004000	72,0	6,0	41,0	M 40,0	nature	500	

Please note that the product illustrations are exemplary images that could deviate from the ordered/delivered products.

All of the dimensions are in mm should nothing to the contrary be stated.

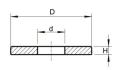
**PU = Packaging Unit, SW = Spanner opening, n.w. = not detachable, o. K. = excl. The head, o. B. = excl. The collar, m. R. = with the radius, MOQ = Minimum Order Quantity.

** MOQ: Parts with MOQ, set-up costs may apply.

Washers similar to DIN 433

TU 2

Application: washers / spacers Material: polyamide Standard-Colour: uncoloured



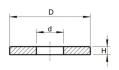


Order No.	Outside Ø	Height	Hole Ø	For threads	Colour	PU*	MOQ**
	D	Н	d				
880600800004000	6,0	0,5	3,2	M 3,0	nature	5000	-
880600820004000	8,0	0,5	4,3	M 4,0	nature	5000	-
880600830004000	9,0	1,0	5,3	M 5,0	nature	1000	-
880600840004000	11,0	1,6	6,4	M 6,0	nature	2500	-
880600850004000	15,0	1,6	8,8	M 8,0	nature	3000	-
880600860004000	18,0	1,6	10,5	M 10,0	nature	5000	-
880600870004000	20,0	2,0	13,0	M 12,0	nature	1000	-
880600880004000	24,0	2,5	15,0	M 14,0	nature	1000	-
880600890004000	28,0	2,5	17,0	M 16,0	nature	1000	-
880600900004000	30,0	2,5	19,0	M 18,0	nature	1000	-
880600910004000	34,0	3,0	21,0	M 20,0	nature	1000	-

Washers similar to DIN 9021

TU 3

Application: washers / spacers Material: polyamide Standard-Colour: uncoloured



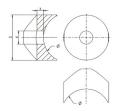


Order No.	Outside Ø	Height	Hole Ø	For threads	Colour	PU*	MOQ**
	D	Н	d				
880600920004000	8,0	0,8	2,7	M 2,5	nature	5000	10000
880600930004000	9,0	0,8	3,2	M 3,0	nature	5000	50000
880600950004000	12,0	1,0	4,3	M 4,0	nature	5000	-
880600960004000	15,0	1,2	5,3	M 5,0	nature	5000	-
880600970004000	18,0	1,6	6,4	M 6,0	nature	5000	-
880600990004000	24,0	2,0	8,4	M 8,0	nature	5000	-
880601000004000	30,0	2,5	10,5	M 10,0	nature	1000	-
880601010004000	37,0	3,0	13,0	M 12,0	nature	1000	-
880601020004000	44,0	3,0	15,0	M 14,0	nature	1000	-
880601030004000	50,0	3,0	17,0	M 16,0	nature	1000	-
380601040004000	56,0	4,0	20,0	M 18,0	nature	1000	-
880601050004000	60,0	4,0	22,0	M 20,0	nature	1000	-

Double sides spacers

Application: coupling and saddle spacers







Order No.	Outside Ø	Radius	Height	Hole Ø	Notch for tube Ø	Colour	PU*	MOQ**
		R	h	d				
980610010001000	11	6,0	2,5	5,2	12,0-14,0	black	5000	5000
980610020001000	15	8,0	7,5	6,2	16,0-20,0	black	5000	5000
980610030001000	15	8,0	10,0	6,2	16,0-20,0	black	5000	5000
980610040001000	15	8,0	12,5	6,2	16,0-20,0	black	5000	5000
980610050001000	15	8,0	15,0	6,2	16,0-20,0	black	5000	5000
980610060001000	15	8,0	17,5	6,2	16,0-20,0	black	5000	5000
980610070001000	17	9,0	2,5	5,2	18,0-20,0	black	5000	5000
980610080001000	17	9,0	2,5	6,2	18,0-20,0	black	5000	5000
980610090001000	19	10,0	3,0	5,2	20,0-23,0	black	5000	5000
980610100001000	19	10,0	3,0	6,2	20,0-23,0	black	5000	5000
980610110001000	19	10,0	11,5	5,2	20,0-23,0	black	5000	5000
980610120001000	19	10,0	11,5	6,2	20,0-23,0	black	5000	5000
980610130001000	22	12,0	3,0	6,2	24,0-26,0	black	5000	5000
980610140001000	22	12,0	3,0	8,2	24,0-26,0	black	5000	5000
980610150001000	22	12,5	3,0	8,2	25,0-28,0	black	5000	5000
980610160001000	22	12,5	5,0	8,2	25,0-28,0	black	2500	5000
980610170001000	22	12,5	7,5	8,2	25,0-28,0	black	2500	2500
980610180001000	22	12,5	10,0	8,2	25,0-28,0	black	2500	2500
980610190001000	22	12,5	12,5	8,2	25,0-28,0	black	2500	2500
980610200001000	22	12,5	15,0	8,2	25,0-28,0	black	2000	2000
980610210001000	22	12,5	17,5	8,2	25,0-28,0	black	2000	2000
980610220001000	22	12,5	20,0	8,2	25,0-28,0	black	2000	2000
980610230001000	22	12,5	22,5	8,2	25,0-28,0	black	2000	2000
980610240001000	22	12,5	25,0	8,2	25,0-28,0	black	2000	2000
980610250001000	22	12,5	27,5	8,2	25,0-28,0	black	2000	2000
980610260001000	22	12,5	30,0	8,2	25,0-28,0	black	2000	2000
980610270001000	25	14,5	3,0	8,2	29,0-32,0	black	2500	2500
980610280001000	25	14,5	5,0	8,2	29,0-32,0	black	2500	2500
980610290001000	25	14,5	7,5	8,2	29,0-32,0	black	2500	2500
980610300001000	25	14,5	10,0	8,2	29,0-32,0	black	2500	2500
980610310001000	25	14,5	12,5	8,2	29,0-32,0	black	2500	2500

Please note that the product illustrations are exemplary images that could deviate from the ordered/delivered products.

All of the dimensions are in mm should nothing to the contrary be stated.

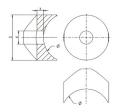
**PU = Packaging Unit, SW = Spanner opening, n.w. = not detachable, o. K. = excl. The head, o. B. = excl. The collar, m. R. = with the radius, MOQ = Minimum Order Quantity.

** MOQ: Parts with MOQ, set-up costs may apply.

Double sides spacers

Application: coupling and saddle spacers



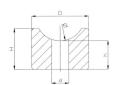




Order No.	Outside Ø	Radius	Height	Hole Ø	Notch for tube Ø	Colour	PU*	MOQ**
		R	h	d				
980610320001000	25	14,5	15,0	8,2	29,0-32,0	black	2500	2500
980610330001000	25	14,5	17,5	8,2	29,0-32,0	black	2000	2000
980610340001000	25	14,5	20,0	8,2	29,0-32,0	black	2000	2000
980610350001000	25	14,5	22,5	8,2	29,0-32,0	black	2000	2000
980610360001000	25	14,5	25,0	8,2	29,0-32,0	black	2000	2000
980610370001000	25	14,5	27,5	8,2	29,0-32,0	black	2000	2000
980610380001000	25	14,5	30,0	8,2	29,0-32,0	black	1000	1000
980610390001000	28	15,0	3,5	6,2	30,0-34,0	black	2500	2500
980610400001000	28	15,0	3,5	8,2	30,0-34,0	black	2500	2500
980610410001000	28	15,0	3,5	10,2	30,0-34,0	black	2500	2500
980610420001000	35	19,0	5,0	6,2	38,0-42,0	black	2000	2000
980610430001000	35	19,0	5,0	8,2	38,0-42,0	black	2000	2000
80610440001000	35	19,0	5,0	10,2	38,0-42,0	black	2000	2000

Application: coupling and saddle spacers



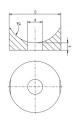




		••				coloui		WOQ
		н	h	d				
980607490001000	15	20,0	17,5	6,2	16,0-20,0	black	5000	10000
980607500001000	15	10,0	7,5	6,2	16,0-20,0	black	5000	10000
980607510001000	15	12,5	10,0	6,2	16,0-20,0	black	10000	-
980607520001000	15	15,0	12,5	6,2	16,0-20,0	black	5000	10000
980607530001000	15	17,5	15,0	6,2	16,0-20,0	black	5000	-
098182460001000	18	25,0	17,0	6,7	18,0-20,0	black	500	3000
098231770001000	23	16,0	11,5	6,8	20,0-23,0	black	1000	1000
098231740001000	23	16,0	11,5	4,1***	20,0-23,0	black	5000	5000

Application: coupling and saddle spacers





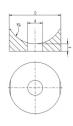




Order No.	Outside Ø	Radius	Height	Hole Ø	Notch for tube Ø	Colour	PU*	MOQ**
		R	Н	d				
980600010001000	11	6,0	2,5	5,2	12,0-14,0	black	10000	10000
980600020001000	15	8,0	7,5	6,2	16,0-20,0	black	10000	10000
980600030001000	15	8,0	10,0	6,2	16,0-20,0	black	10000	-
980600040001000	15	8,0	12,5	6,2	16,0-20,0	black	10000	10000
980600050001000	15	8,0	15,0	6,2	16,0-20,0	black	5000	5000
980600060001000	15	8,0	17,5	6,2	16,0-20,0	black	3000	3000
980600070001000	17	9,0	2,5	5,2	18,0-20,0	black	10000	10000
980600080001000	17	9,0	2,5	6,2	18,0-20,0	black	10000	-
980600090001000	19	10,0	3,0	5,2	20,0-23,0	black	5000	-
980600100001000	19	10,0	3,0	6,2	20,0-23,0	black	10000	-
980600110001000	19	10,0	11,5	5,2	20,0-23,0	black	5000	-
980600120001000	19	10,0	11,5	6,2	20,0-23,0	black	5000	-
980600130001000	22	12,0	3,0	6,2	24,0-26,0	black	10000	10000
980600140001000	22	12,0	3,0	8,2	24,0-26,0	black	10000	-
980600150001000	22	12,5	3,0	8,2	25,0-28,0	black	5000	-
980600160001000	22	12,5	5,0	8,2	25,0-28,0	black	5000	-
980600170001000	22	12,5	7,5	8,2	25,0-28,0	black	2500	2500
980600180001000	22	12,5	10,0	8,2	25,0-28,0	black	2500	-
980600190001000	22	12,5	12,5	8,2	25,0-28,0	black	2500	2500
980600200001000	22	12,5	15,0	8,2	25,0-28,0	black	2500	2500
980600210001000	22	12,5	17,5	8,2	25,0-28,0	black	2000	2000
980600220001000	22	12,5	20,0	8,2	25,0-28,0	black	1000	2000
980600230001000	22	12,5	22,5	8,2	25,0-28,0	black	2500	2500
980600240001000	22	12,5	25,0	8,2	25,0-28,0	black	2500	2500
980600250001000	22	12,5	27,5	8,2	25,0-28,0	black	2000	2000
980600260001000	22	12,5	30,0	8,2	25,0-28,0	black	2000	2000
980600270001000	25	14,5	3,0	8,2	29,0-32,0	black	5000	5000
980600280001000	25	14,5	5,0	8,2	29,0-32,0	black	5000	5000
980600290001000	25	14,5	7,5	8,2	29,0-32,0	black	2500	2500
980600300001000	25	14,5	10,0	8,2	29,0-32,0	black	2500	2500
980600310001000	25	14,5	12,5	8,2	29,0-32,0	black	2500	2500

Application: coupling and saddle spacers





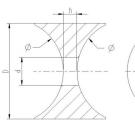


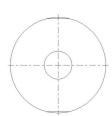


Order No.	Outside Ø	Radius	Height	Hole Ø	Notch for tube Ø	Colour	PU*	MOQ**
		R	Н	d				
980600320001000	25	14,5	15,0	8,2	29,0-32,0	black	2500	2500
980600330001000	25	14,5	17,5	8,2	29,0-32,0	black	2500	2500
980600340001000	25	14,5	20,0	8,2	29,0-32,0	black	1000	2000
980600350001000	25	14,5	22,5	8,2	29,0-32,0	black	2000	2000
980600360001000	25	14,5	25,0	8,2	29,0-32,0	black	2000	2000
980600370001000	25	14,5	27,5	8,2	29,0-32,0	black	1000	1000
980600380001000	25	14,5	30,0	8,2	29,0-32,0	black	1000	1000
980600390001000	28	15,0	3,5	6,2	30,0-34,0	black	5000	-
980600400001000	28	15,0	3,5	8,2	30,0-34,0	black	5000	-
980600410001000	28	15,0	3,5	10,2	30,0-34,0	black	5000	-
980600420001000	35	19,0	5,0	6,2	38,0-42,0	black	2500	-
980600430001000	35	19,0	5,0	8,2	38,0-42,0	black	2500	-
980600440001000	35	19,0	5,0	10,2	38,0-42,0	black	2500	-

Application: coupling and saddle spacers





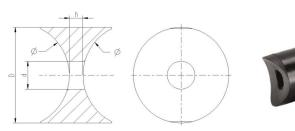




Order No.	Outside Ø	Radius	Height	Hole Ø	Notch for tube Ø	Colour	PU*	MOQ**
		R	h	d				
980620010001000	11	6,0	2,5	5,2	12,0-14,0	black	10000	10000
980620020001000	15	8,0	7,5	6,2	16,0-20,0	black	10000	10000
980620030001000	15	8,0	10,0	6,2	16,0-20,0	black	10000	10000
980620040001000	15	8,0	12,5	6,2	16,0-20,0	black	10000	10000
980620050001000	15	8,0	15,0	6,2	16,0-20,0	black	5000	5000
980620060001000	15	8,0	17,5	6,2	16,0-20,0	black	2500	2500
980620070001000	17	9,0	2,5	5,2	18,0-20,0	black	10000	10000
980620080001000	17	9,0	2,5	6,2	18,0-20,0	black	10000	10000
980620090001000	19	10,0	3,0	5,2	20,0-23,0	black	5000	5000
980620100001000	19	10,0	3,0	6,2	20,0-23,0	black	5000	5000
980620110001000	19	10,0	11,5	5,2	20,0-23,0	black	2500	2500
980620120001000	19	10,0	11,5	6,2	20,0-23,0	black	2500	-
980620130001000	22	12,0	3,0	6,2	24,0-26,0	black	5000	5000
980620140001000	22	12,0	3,0	8,2	24,0-26,0	black	5000	5000
980620150001000	22	12,5	3,0	8,2	25,0-28,0	black	5000	5000
980620160001000	22	12,5	5,0	8,2	25,0-28,0	black	5000	5000
980620170001000	22	12,5	7,5	8,2	25,0-28,0	black	5000	5000
980620180001000	22	12,5	10,0	8,2	25,0-28,0	black	5000	5000
980620190001000	22	12,5	12,5	8,2	25,0-28,0	black	2500	2500
980620200001000	22	12,5	15,0	8,2	25,0-28,0	black	2500	2500
980620210001000	22	12,5	17,5	8,2	25,0-28,0	black	2500	2500
980620220001000	22	12,5	20,0	8,2	25,0-28,0	black	2500	2500
980620230001000	22	12,5	22,5	8,2	25,0-28,0	black	2500	2500
980620240001000	22	12,5	25,0	8,2	25,0-28,0	black	2500	2500
980620250001000	22	12,5	27,5	8,2	25,0-28,0	black	2000	2000
980620260001000	22	12,5	30,0	8,2	25,0-28,0	black	2000	2000
980620270001000	25	14,5	3,0	8,2	29,0-32,0	black	2500	2500
980620280001000	25	14,5	5,0	8,2	29,0-32,0	black	2500	2500
980620290001000	25	14,5	7,5	8,2	29,0-32,0	black	2000	4000
980620300001000	25	14,5	10,0	8,2	29,0-32,0	black	2000	4000
980620310001000	25	14,5	12,5	8,2	29,0-32,0	black	2500	2500

Application: coupling and saddle spacers





Order No.	Outside Ø	Radius	Height	Hole Ø	Notch for tube Ø	Colour	PU*	MOQ**
		R	h	d				
980620320001000	25	14,5	15,0	8,2	29,0-32,0	black	2000	2000
980620330001000	25	14,5	17,5	8,2	29,0-32,0	black	2000	2000
980620340001000	25	14,5	20,0	8,2	29,0-32,0	black	2000	2000
980620350001000	25	14,5	22,5	8,2	29,0-32,0	black	2000	2000
980620360001000	25	14,5	25,0	8,2	29,0-32,0	black	2000	2000
980620370001000	25	14,5	27,5	8,2	29,0-32,0	black	1000	1000
980620380001000	25	14,5	30,0	8,2	29,0-32,0	black	1000	1000
980620390001000	28	15,0	3,5	6,2	30,0-34,0	black	1000	1000
980620400001000	28	15,0	3,5	8,2	30,0-34,0	black	5000	5000
980620410001000	28	15,0	3,5	10,2	30,0-34,0	black	5000	5000
980620420001000	35	19,0	5,0	6,2	38,0-42,0	black	2500	2500
980620430001000	35	19,0	5,0	8,2	38,0-42,0	black	2500	2500
80620440001000	35	19,0	5,0	10,2	38,0-42,0	black	2500	2500



Protective elements

Edge protectors for various applications. Caps and plugs for internal and external threads, for tubes and drill holes.















Page: 278

SEO Page: 279

Page: 280

Page: 281

Page: 282

Page: 283

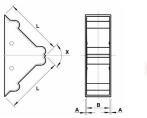
SKS

Page: 285

Edge protection caps

Application: protective elements Material: polyethylene Standard-Colour: black








A B L X 880624190001000 1 2-3 50 90° black 2500 88062420001000 1 3-4 30 90° black 1000 88063420001000 1 3-4 50 90° black 2500 88062421001000 1 4-5 50 90° black 2500 88062422001000 1 5-6 50 90° black 2500 880624230001000 1 7-8 50 90° black 2500 880624240001000 1 9-10 50 90° black 2000 880624250001000 1 11-12 50 90° black 2000 880624250001000 1 15-16 50 90° black 1500 880624270001000 1 19-20 50 90° black 1000 880624280001000 1 21-22 50 90° black 1000 </th <th>Order No.</th> <th>Wall thickness</th> <th>Plate thickness</th> <th>Edge length</th> <th>Angle</th> <th>Colour</th> <th>PU*</th> <th>MOQ**</th>	Order No.	Wall thickness	Plate thickness	Edge length	Angle	Colour	PU*	MOQ**
88062420001000 1 3-4 30 90° black 1000 88063420001000 1 3-4 50 90° black 2500 880624210001000 1 4-5 50 90° black 2500 880624220001000 1 5-6 50 90° black 2500 880624230001000 1 7-8 50 90° black 2500 880624240001000 1 9-10 50 90° black 2000 880624250001000 1 11-12 50 90° black 2000 880624260001000 1 15-16 50 90° black 1500 880624270001000 1 19-20 50 90° black 1250 88062429001000 1 21-22 50 90° black 1000 88062429001000 1 25-26 50 90° black 1000 880624300001000 1 32-33<		A	В	L	X			
880634200001000 1 3-4 50 90° black 2500 880624210001000 1 4-5 50 90° black 2500 880624220001000 1 5-6 50 90° black 2500 880624230001000 1 7-8 50 90° black 2500 880624240001000 1 9-10 50 90° black 2000 880624250001000 1 11-12 50 90° black 2000 880624260001000 1 15-16 50 90° black 1500 880624270001000 1 19-20 50 90° black 1250 880624280001000 1 21-22 50 90° black 1000 880624290001000 1 25-26 50 90° black 1000 880624300001000 1 32-33 50 90° black 720 880624310001000 1 3	880624190001000	1	2-3	50	90°	black	2500	-
880624210001000 1 4-5 50 90° black 2500 880624220001000 1 5-6 50 90° black 2500 880624230001000 1 7-8 50 90° black 2500 880624240001000 1 9-10 50 90° black 2000 880624250001000 1 11-12 50 90° black 2000 880624260001000 1 15-16 50 90° black 1500 880624270001000 1 19-20 50 90° black 1250 880624280001000 1 21-22 50 90° black 1000 880624290001000 1 25-26 50 90° black 1000 88062430001000 1 32-33 50 90° black 720 880624310001000 1 39-40 50 90° black 1000 880624330001000 1	880624200001000	1	3-4	30	90°	black	1000	3000
880624220001000 1 5-6 50 90° black 2500 880624230001000 1 7-8 50 90° black 2500 880624240001000 1 9-10 50 90° black 2000 880624250001000 1 11-12 50 90° black 2000 880624260001000 1 15-16 50 90° black 1500 880624270001000 1 19-20 50 90° black 1250 880624280001000 1 21-22 50 90° black 1000 880624290001000 1 25-26 50 90° black 1000 88062430001000 1 32-33 50 90° black 800 880624310001000 1 39-40 50 90° black 720 880624330001000 1 28,5-30 50 90° black 1000	880634200001000	1	3-4	50	90°	black	2500	5000
880624230001000 1 7-8 50 90° black 2500 880624240001000 1 9-10 50 90° black 2000 880624250001000 1 11-12 50 90° black 2000 880624260001000 1 15-16 50 90° black 1500 880624270001000 1 19-20 50 90° black 1250 880624280001000 1 21-22 50 90° black 1000 880624290001000 1 25-26 50 90° black 1000 880624290001000 1 32-33 50 90° black 1000 880624300001000 1 32-33 50 90° black 800 880624310001000 1 39-40 50 90° black 720 880624330001000 1 28,5-30 50 90° black 1000	880624210001000	1	4-5	50	90°	black	2500	-
880624240001000 1 9-10 50 90° black 2000 880624250001000 1 11-12 50 90° black 2000 880624260001000 1 15-16 50 90° black 1500 880624270001000 1 19-20 50 90° black 1250 880624280001000 1 21-22 50 90° black 1000 88062430001000 1 25-26 50 90° black 1000 880624300001000 1 32-33 50 90° black 800 880624310001000 1 39-40 50 90° black 720 880624330001000 1 28,5-30 50 90° black 1000	880624220001000	1	5-6	50	90°	black	2500	5000
880624250001000 1 11-12 50 90° black 2000 880624260001000 1 15-16 50 90° black 1500 880624270001000 1 19-20 50 90° black 1250 880624280001000 1 21-22 50 90° black 1000 880624290001000 1 25-26 50 90° black 1000 88062430001000 1 32-33 50 90° black 800 880624310001000 1 39-40 50 90° black 720 880624330001000 1 28,5-30 50 90° black 1000	880624230001000	1	7-8	50	90°	black	2500	-
880624260001000 1 15-16 50 90° black 1500 880624270001000 1 19-20 50 90° black 1250 880624280001000 1 21-22 50 90° black 1000 880624290001000 1 25-26 50 90° black 1000 88062430001000 1 32-33 50 90° black 800 880624310001000 1 39-40 50 90° black 720 880624330001000 1 28,5-30 50 90° black 1000	380624240001000	1	9-10	50	90°	black	2000	-
380624270001000 1 19-20 50 90° black 1250 380624280001000 1 21-22 50 90° black 1000 380624290001000 1 25-26 50 90° black 1000 380624300001000 1 32-33 50 90° black 800 380624310001000 1 39-40 50 90° black 720 380624330001000 1 28,5-30 50 90° black 1000	380624250001000	1	11-12	50	90°	black	2000	-
880624280001000 1 21-22 50 90° black 1000 880624290001000 1 25-26 50 90° black 1000 880624300001000 1 32-33 50 90° black 800 880624310001000 1 39-40 50 90° black 720 880624330001000 1 28,5-30 50 90° black 1000	880624260001000	1	15-16	50	90°	black	1500	-
380624290001000 1 25-26 50 90° black 1000 380624300001000 1 32-33 50 90° black 800 380624310001000 1 39-40 50 90° black 720 380624330001000 1 28,5-30 50 90° black 1000	880624270001000	1	19-20	50	90°	black	1250	-
380624300001000 1 32-33 50 90° black 800 380624310001000 1 39-40 50 90° black 720 380624330001000 1 28,5-30 50 90° black 1000	880624280001000	1	21-22	50	90°	black	1000	-
380624310001000 1 39-40 50 90° black 720 380624330001000 1 28,5-30 50 90° black 1000	880624290001000	1	25-26	50	90°	black	1000	-
1 28,5-30 50 90° black 1000	380624300001000	1	32-33	50	90°	black	800	-
	880624310001000	1	39-40	50	90°	black	720	-
881624320001000 1 49-50 50 90° black 500	880624330001000	1	28,5-30	50	90°	black	1000	-
	81624320001000	1	49-50	50	90°	black	500	-

Edge protective caps with one open side

Application: protective elements Material: polyethylene Standard-Colour: black



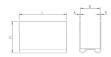


Order No.	Wall thickness	Plate thickness	Edge length	Angle	Colour	PU*	MOQ**
	Α	В	L	X			
880626810001000	1,0	25	50	90°	black	1500	3000

Edge protective caps

Application: protective elements







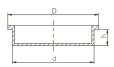
Order No.	Wall thickness	Plate thickness	Lenght	Height	Colour	PU*	MOQ**
	A	В	L	Н			
881624500001000	1	25	60,0	40,0	black	1000	2000

Flat plugs for internal threads and drill holes

for internal screw thread and drill holes Application:

Material: polyethylene Standard-Colour: uncoloured







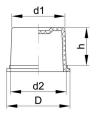


Order No.	Metric thread	DIN 13 thread	Shaft Ø	Flange Ø	Shaft length	Colour	PU*	MOQ**
			d	D	h			
C100420004000	M 5	-	4,2	9,0	4,5	nature	10000	-
C400910004000	-	M 10 x 1/M 10 x 1,25	9,1	12,9	6,5	nature	10000	-
C401210004000	M 14	-	12,1	15,9	7,0	nature	10000	-
C401600004000	M 18	M 17 x 1/M 18 x 2	16,0	19,6	7,7	nature	10000	-
C401960004000	-	M 20 x 0,75	19,6	23,3	8,3	nature	10000	-
C501960004000	-	M 20	22,3	25,0	11,7	nature	5000	-
C402510004000	-	M 27 x 2	25,1	28,8	8,5	nature	5000	-
C403180004000	M 36	M 33 x 1,5/M33 x 2	31,8	35,8	8,5	nature	4000	-
C404050004000	M 45	M 42 x 1,5/M 42 x 2	40,5	47,0	9,0	nature	2000	-
C404600004000	-	M 48 x 2	46,0	51,0	9,0	nature	2000	-
C405800004000	M 64	M 60 x 2/M 62 x 4	58,0	66,0	8,0	nature	1000	-
C407250004000	-	M 75 x 3/M76 x 4	72,1	83,0	13,0	nature	500	-
C411100004000	=	-	111,5	127,5	19,0	nature	150	-

Hat plugs for internal threads and drill holes Application: for internal screw thread and drill holes

Material: polyethylene Standard-Colour: uncoloured







Order No.	Metric	Thread DIN 13	Shaft Ø	Shaft Ø	Head Ø	Shaft length	Colour	PU*	MOQ**
			d1	d2	D	h			
CH0010004000	M 7	M 6 x 0,5	4,4	6,1	10,0	10,0	nature	10000	-
CH0020004000	M 9	-	6,0	7,7	11,0	10,0	nature	10000	-
CH0030004000	-	M 10 x 0,75	7,6	9,3	13,0	10,1	nature	10000	-
CH0040004000	-	M 11 x 1	8,4	10,1	14,0	10,0	nature	10000	-
CH0050004000	-	M 12 x 1,25	9,2	10,9	14,0	10,0	nature	10000	-
CH0060004000	-	-	9,9	11,6	15,0	10,0	nature	10000	-
CH0070004000	M 14	-	10,6	12,3	16,0	10,0	nature	10000	-
CH0080004000	-	M 14 x 1	11,2	13,0	17,0	10,0	nature	10000	-
CH0090004000	-	M 15 x 1	12,0	14,1	18,0	12,0	nature	10000	-
CH0100004000	-	M 16 x 1,5	12,5	14,6	18,0	12,0	nature	10000	-
CH0110004000	+	-	13,4	15,5	19,0	12,0	nature	10000	-
CH0120004000	-	M 17 x 2/M 18 x 2	14,0	16,1	19,0	12,0	nature	10000	-
CH0130004000	-	M 18 x 1	14,7	17,0	21,0	13,3	nature	10000	-
CH0140004000	M 20	M 20 x 1,5	16,3	18,6	22,0	13,0	nature	8000	-
CH0160004000	-	M 22 x 2	17,5	20,0	24,0	15,5	nature	5000	-
CH0180004000	-	-	19,0	21,5	25,0	15,0	nature	10000	-
CH0190004000	-	M 24 x 0,75 / M 25 x 2	20,5	23,3	27,0	16,0	nature	4000	-
CH0200004000	-	M 25 x 1,5	20,7	23,5	28,0	16,0	nature	4000	-
CH0210004000	-	-	22,0	24,8	29,0	16,0	nature	3000	-
CH0220004000	M 30	M 28 x 1,5	23,1	26,4	30,0	18,0	nature	3000	-
CH0240004000	M 33	M 30 x 1	26,4	29,2	33,0	19,0	nature	2500	-
CH0250004000	-	M 33 x 2	27,0	31,2	35,0	19,0	nature	2000	-
CH0260004000	-	M 34 x 1,5	29,8	32,6	37,0	16,0	nature	2000	-
CH0270004000	-	-	31,3	35,0	38,0	21,0	nature	1500	-
CH0280004000	-	M 39 x 2/M 40 x 3	33,3	37,1	41,0	22,0	nature	1200	-
CH0290004000	M 45	M 42 x 1,5	36,7	40,5	45,0	22,0	nature	1000	-
CH0300004000	-	-	39,0	42,5	48,0	23,0	nature	1000	-
CH0310004000	M 48	M 45 x 2	39,6	42,9	48,0	19,0	nature	1000	-
CH0320004000	-	-	41,4	44,7	49,0	19,0	nature	1000	-
CH0330004000	-	M 50 x 3	44,3	46,9	51,0	19,0	nature	1000	-

Please note that the product illustrations are exemplary images that could deviate from the ordered/delivered products.

All of the dimensions are in mm should nothing to the contrary be stated.

**PU = Packaging Unit, SW = Spanner opening, n.w. = not detachable, o. K. = excl. The head, o. B. = excl. The collar, m. R. = with the radius, MOQ = Minimum Order Quantity.

** MOQ: Parts with MOQ, set-up costs may apply.

ST

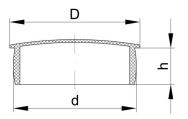


Protective plugs for internal threads and drill

holes Application:

for internal screw thread and drill holes

Material: polyethylene uncoloured Standard-Colour:





Order No.	Metric thread	DIN 13 thread	Withworth DIN 259	Shaft Ø	Head Ø	Shaft length	Colour	PU*	MOQ**
				d	D	h			
C100210004000	M 2,5	M 2,2 x 0,25	-	2,0	3,5	7,0	nature	10000	-
C100320004000	M 3,5	M 3,5 x 0,35	-	3,0	12,8	5,0	nature	10000	-
C100440004000	M 5	-	-	4,4	9,0	5,5	nature	10000	-
C100470004000	-	M 5 x 0,5	_	4,6	7,0	5,0	nature	10000	_
C100520004000	M 6	M 6 x 0,75	-	5,2	11,0	6,0	nature	10000	-
C100540004000	M 6	M 6 x 0,75	-	5,4	12,0	7,5	nature	10000	10000
C100600004000	M 7	-	-	6,0	11,0	7,0	nature	10000	-
C100660004000	-	-	-	6,6	7,5	5,0	nature	10000	-
C100700004000	M 8	M 8 x 1	-	7,0	11,0	6,5	nature	10000	-
C100730004000	M 8	M 8 x 0,75 / M 8 X 1	_	7,3	11,0	6,0	nature	10000	-
C100750004000	-	M 8 x 0,75	-	7,5	11,0	4,5	nature	10000	-
C100800004000	M 9	M 9 x 1	-	8,0	12,0	7,5	nature	10000	-
C100850004000	M 10	-	-	8,5	12,0	8,0	nature	10000	-
C100880004000	M 10	M 10 x 1,25	R 1/8	8,8	11,5	8,0	nature	10000	-
C100930004000	_	M 10 x 0,75/M 10 x 1	R 1/8	9,3	12,0	9,0	nature	10000	-
C101000004000	M 11	M 11 x 1	_	10,0	15,0	9,0	nature	10000	-
C1010010004000	M 11	M 11 x 1	-	10,0	12,0	4,0	nature	10000	-
C101070004000	M 12	M 12 x 1,25/M12 x 1,5	-	10,7	15,0	9,0	nature	10000	-
C101190004000	M 14	-	R 1/4	11,9	14,9	8,0	nature	10000	-
C1011910004000	M 14	_	R 1/4	12,0	23,0	8,0	nature	10000	-
C101250004000	M 14	M 14 x 1,5	-	12,6	17,5	9,0	nature	10000	-
C101320004000	M 14	M 14 x 1/M 14 x 1,25	-	13,2	17,5	8,0	nature	10000	-
C101360004000	-	M 14 x 0,5/M15 x 1,5	-	13,8	19,5	8,5	nature	10000	-
C101430004000	M 16	M 16 x 1,5	-	14,8	18,5	9,0	nature	10000	-
C101540004000	M 18	M 16 x 0,75/M 16 x 1	R 3/8	15,4	19,5	8,5	nature	10000	-
C101570004000	M 18	M 16 x 0,75	R 3/8	16,0	19,0	8,5	nature	10000	-
C101680004000	-	M 18 x 1,5	-	16,8	20,0	9,0	nature	10000	-
C101720004000	-	M 18 x 0,75/M 16 x 1	-	17,2	23,0	9,5	nature	10000	-
C101830004000	-	M 20 x 2	-	18,9	21,5	9,2	nature	10000	-
C1019610004000	-	M 20 x 0,75	R 1/2	19,6	29,0	9,3	nature	5000	-
C102000004000	-	M 22 x 2	-	20,5	25,5	9,0	nature	5000	-

Please note that the product illustrations are exemplary images that could deviate from the ordered/delivered products.

All of the dimensions are in mm should nothing to the contrary be stated.

**PU = Packaging Unit, SW = Spanner opening, n.w. = not detachable, o. K. = excl. The head, o. B. = excl. The collar, m. R. = with the radius, MOQ = Minimum Order Quantity.

** MOQ: Parts with MOQ, set-up costs may apply.

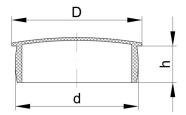
ST



Protective plugs for internal threads and drill holes

Application: for internal screw thread and drill holes

Material: polyethylene Standard-Colour: uncoloured





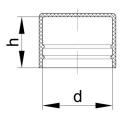
Order No.	Metric thread	DIN 13 thread	Withworth DIN 259	Shaft Ø	Head Ø	Shaft length	Colour	PU*	MOQ**
				d	D	h			
C102100004000	M 24	M 22 x 1/ 22 x 1,5	R 5/8	21,1	26,0	13,0	nature	5000	-
C102230004000	-	M 24 x 2	-	22,7	29,0	9,0	nature	5000	-
C102300004000	-	M 24 x 1	-	23,0	27,4	19,6	nature	4000	-
C102400004000	M 27	M 25 x 1	R 3/4	24,0	27,0	12,5	nature	4000	-
C102450004000	M 27	M 26 x 1/M 26 x 1,5	R 3/4	25,0	32,0	13,2	nature	1500	-
C1024510004000	M 27	M 25 x 1/M 26 x 1,5	R 3/4	25,0	36,0	13,0	nature	3000	-
C102600004000	M 28 x 2	-	-	26,0	31,5	12,0	nature	3000	-
C102720004000	M 30	M 28 x 1/M 30 x 3	-	27,1	29,6	15,0	nature	3000	-
C102860004000	-	M 30 x 1,5/M 30 x 2	R 7/8	29,0	34,5	15,0	nature	3000	-
C103120004000	M 33	M 32 x 1,5/M 33 x 2	R 1	31,2	38,0	13,0	nature	2000	-
C1031210004000	M 33	M 32 x 1,5/M 33 x 2	R 1	31,2	45,0	13,0	nature	2000	-
C103350004000	-	M 35 x 1,5	-	33,5	41,0	12,1	nature	2000	-
C103400004000	-	M 36 x 2	-	34,0	40,0	20,0	nature	1500	-
C103560004000	M 39	-	R 1 1/8	35,5	47,0	14,5	nature	1500	-
C103650004000	-	M 38 x 1,5/M39 x 3	R 1 1/8	36,5	47,0	18,0	nature	1250	-
C103950004000	-	M 42 x 3	R 1 1/4	39,7	46,0	16,0	nature	1500	-
C1039510004000	-	M 42 x 3	R 1 1/4	39,7	51,0	15,0	nature	1200	-
C104200004000	-	M 45 x 3	-	42,0	44,5	12,8	nature	1500	-
C104330004000	M 48	M 45 x 2	-	43,3	50,5	14,5	nature	1000	-
C104550004000	-	M 48 x 3	-	45,5	51,0	16,0	nature	1000	-
C104580004000	-	-	R 1 1/2	46,0	51,5	16,5	nature	1000	-
C1045810004000	-	-	R 1 1/2	46,2	58,0	16,5	nature	1000	-
C105050004000	M 56	M 52 x 1,5/M 52 x 2	R 1 3/4	51,3	57,0	15,5	nature	750	-
C105200004000	-	M 55 x 3/M 55 x 4/ M 56 x 4	R 1 3/4	52,3	60,0	16,0	nature	1000	-
C105530004000	M 60	M 58 x 3	-	55,3	59,5	19,5	nature	750	-
C105550004000	M 60	M 58 x 3	-	55,5	58,6	15,6	nature	1000	-
C105800004000	-	M 60 x 2/M 60 x 3/M 62 x 4	R 2	57,2	62,3	19,8	nature	500	-
C106150004000	M 68	M 64 x 3/M 65 x 4	-	61,5	74,7	20,0	nature	400	-
C107000004000	-	M 72 x 2/M 72 x 3/M 76 x 6	-	70,0	80,0	18,0	nature	350	-
C108500004000	-	-	-	85,0	95,0	18,0	nature	300	-
C111000004000	-	-	R 4	110,0	130,0	17,5	nature	150	-

SKS

Protective caps for external threads and tubes

Application: for external screw thread and tubes

Material: polyethylene Standard-Colour: uncoloured





Order No.	Metric thread	Withwort tube thread DIN 259	Steel tubes DIN 2448/2458	Inside Ø	Height	Colour	PU*	MOQ**
				d	h			
C500600004000	M 6	-	-	5,7	12,0	nature	10000	-
C500800004000	M 8	-	5/16	7,8	14,3	nature	10000	-
C501000004000	M 10	R 1/8	13/32	9,8	11,0	nature	10000	-
C501020004000	-	-	-	10,2	8,0	nature	10000	-
C501050004000	-	-	-	10,5	8,0	nature	10000	-
C501200004000	M 12	-	15/32	11,5	12,0	nature	10000	-
C501300004000	-	R 1/4	-	12,7	13,5	nature	10000	-
C5013010004000	-	R 1/4	-	12,7	18,0	nature	10000	-
C501350004000	M 14	-	17/32	13,5	13,5	nature	10000	10000
C501600004000	M 16	-	5/8	15,7	15,0	nature	10000	-
C5016010004000	M 16	-	5/8	15,7	22,8	nature	5000	-
C501700004000	-	3/8	11/16	15,9	14,0	nature	8000	-
C501800004000	M18	-	23/32	17,7	15,0	nature	8000	-
C502000004000	M 20	-	25/32	19,7	14,0	nature	5000	-
C502070004000	-	R 1/2	27/32	20,6	15,0	nature	5000	-
C502130004000	M 22	-	7/8	21,3	15,5	nature	5000	-
C502400004000	M 24	-	15/16	23,5	18,5	nature	4000	-
C502600004000	M 26	-	-	25,4	17,5	nature	3000	-
C502730004000	-	R 3/4	11/16	26,2	18,5	nature	3000	-
C503000004000	M 30	-	-	29,3	18,0	nature	2000	-
C503430004000	-	R 1	1 11/32	33,4	22,5	nature	1500	-
C5034310004000	-	R 1	1 11/32	33,4	45,0	nature	800	-
C503480004000	-	-	-	34,8	25,0	nature	1500	-
C503600004000	-	-	-	35,7	14,0	nature	1500	-
C503800004000	-	-	1 1/2	37,5	20,0	nature	1500	-
C504210004000	-	R 1 1/4	1 11/16	41,9	28,0	nature	800	-
C504840004000	-	R 1 1/2	1 29/32	47,8	29,5	nature	500	-
C505200004000	-		-	51,6	16,0	nature	500	-
C505300004000	-	R 1 3/4	-	52,5	30,0	nature	500	-
C505730004000	-	-	2 1/4	56,7	19,0	nature	500	-
C506060004000	-	R 2	2 3/8	59,7	30,0	nature	450	-

Please note that the product illustrations are exemplary images that could deviate from the ordered/delivered products.

All of the dimensions are in mm should nothing to the contrary be stated.

**PU = Packaging Unit, SW = Spanner opening, n.w. = not detachable, o. K. = excl. The head, o. B. = excl. The collar, m. R. = with the radius, MOQ = Minimum Order Quantity.

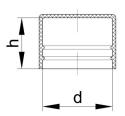
** MOQ: Parts with MOQ, set-up costs may apply.

SKS

Protective caps for external threads and tubes

Application: for external screw thread and tubes

Material: polyethylene Standard-Colour: uncoloured





Order No.	Metric thread	Withwort tube thread DIN 259	Steel tubes DIN 2448/2458	Inside Ø	Height	Colour	PU*	MOQ**
				d	h			
C5060620004000	-	R2	2 3/8	59,7	-	nature	400	-
C507000004000	-	-	2 1/4	69,8	25,0	nature	400	-
C507160004000	-	R 2 1/2	-	75,5	35,0	nature	200	-
C507650004000	-	-	3	75,8	18,0	nature	400	-
C508000004000	-	-	-	79,8	25,0	nature	300	-
C508920004000	-	R 3	-	88,4	36,0	nature	150	-
C510180004000	-	-	4	108,8	-	nature	150	-



Various furniture fittings

Fasteners, shelf supports, spring mounting, glass rests, stacking glides, shoe cabinet fittings, self-adhesive felts dampers - covers.Bearing blocks for tables with accessories.Excenters.



Page: 288



Page: 289



Page: 290



Page: 291



Page: 292



DOROBUMP Page: 293



Page: 295



Page: 297



Page: 298



Page: 299



Page: 300



Page: 301



SPK Page: 302



Page: 303



Page: 304



TLB 3 Page: 305



TLB 4 Page: 306

TLB 5 Page: 307

Page: 308



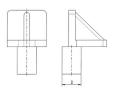
RV 1 Page: 309

Shelf supports

Application: supports for shelves / spring mounting

Material: polyamide Standard-Colour: black

BTW





Order No.	Peg Ø	Colour	PU*	MOQ**
	D			
080200050001000	5,0	black	1000	5000
080200060001000	6,0	black	1000	5000
080200070001000	7,0	black	5000	5000
080200080001000	8,0	black	1000	5000

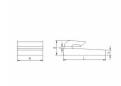
Spring mounting

Application: supports for shelves / spring mounting

Material: polypropylene

Standard-Colour: white







Order No.	Width	Height	Slot	Total length	Loop	Colour	PU*	MOQ**
	В	Н	F	L	b			
821040010003000	11,8	20,0	1,8	33,7	4,0	white	4000	4000



Stacking glides

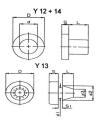
Application: stacking glides

Additional Info: Attention! Please consider that not all

glides have the same clamping ribs form

Material: polyethylene

Standard-Colour: black





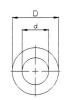


Order No.	Head Ø	Thickness	Pin Ø	Length	Slot Ø	Slot width	Cone Ø	Cone Ø	Colour	PU*	MOQ**
	D	S	d	L	d1	S1	d2	d3			
094143080001000	14,0	3,0	7,8	8,5	-	-	-	-	black	5000	5000
094123060001000	12,0	3,0	5,8	7,0	-	-	-	-	black	1000	-
094136070001000	13,0	5,2	-	5,0	5,4	2,0	7,5	5,5	black	5000	-
094134080001000	13,1	4,5	-	5,5	7,0	2,0	9,3	5,3	black	1000	-



YG1 **Glass rests**

Application: glass rests Material: polyvinyl chloride Standard-Colour: uncoloured









Order No.	Head Ø	Thickness	Pin Ø	Length	Colour	PU*	MOQ**
	D	S	d	L			
095083040004000	8,0	2,5	4,0	6,0	nature	1000	-
095143080004000	14,0	3,0	8,0	7,0	nature	1000	-

Self adhesive covers for drill holes

Application: self adhesive felts / damper / covers

Material:

Standard-Colour: white, grey, black, ash, pine, oak, beech,

walnut, cherry, mahogany





Order No.	Ø	Height	Colour	PU*	MOQ**
ISKA0130001000	13	0,45	black	2000	10000
ISKA0130002000	13	0,45	grey	2000	10000
ISKA0130003000	13	0,45	white	2000	10000
ISKA0131272000	13	0,45	silver	2000	10000
ISKA0131992000	13	0,45	pine	2000	10000
ISKA0131993000	13	0,45	oak	2000	10000
ISKA0131994000	13	0,45	beech	2000	10000
ISKA0131995000	13	0,45	walnut	2000	10000
ISKA0131996000	13	0,45	cherry	2000	10000
ISKA0131997000	13	0,45	mahagoni	2000	10000
ISKA0131998000	13	0,45	ash	2000	10000
ISKA0200001000	20	0,45	black	900	9000
ISKA0200002000	20	0,45	grey	900	9000
ISKA0200003000	20	0,45	white	900	9000
ISKA0201272000	20	0,45	silver	900	9000
ISKA0201992000	20	0,45	pine	900	9000
ISKA0201993000	20	0,45	oak	900	9000
ISKA0201994000	20	0,45	beech	900	9000
ISKA0201995000	20	0,45	walnut	900	9000
ISKA0201996000	20	0,45	cherry	900	9000
ISKA0201997000	20	0,45	mahagoni	900	9000
ISKA0201998000	20	0,45	ash	900	9000

Universal, elastic pads (self adhesive glass rests)

self adhesive felts / damper / covers

Material: polyurethane Standard-Colour: uncoloured, black

Application:

DOROBUMP



Order No.	Ø	Height	Note	Colour	PU*	MOQ**
DB30060004000	6,40	1,90	rund	nature	561	5049
DB30080001000	8,00	2,20	rund	black	480	14400
DB30080004000	8,00	2,20	rund	nature	392	5096
DB30790001000	7,90	2,50	rund	black	480	10192
DB30790004000	7,90	2,50	rund	nature	392	5096
DB30100001000	10,00	3,10	rund	black	288	10080
DB30100004000	10,00	3,10	rund	nature	288	10080
DB31150001000	11,10	5,00	rund	black	242	5082
DB31150004000	11,10	5,00	rund	nature	242	5082
DB31500001000	16,00	7,90	rund	black	128	3072
DB31500004000	16,00	7,90	rund	nature	128	1024
DB31900001000	19,00	9,50	rund	black	2058	2058
DB31900004000	19,00	9,50	rund	nature	2058	2058
DB30750001000	7,50	3,00	rund	black	288	10080
DB30750004000	7,50	3,00	rund	nature	288	4032
DB31200001000	10,10	1,80	rund	black	288	10080
DB31200004000	10,10	1,80	rund	nature	288	10080
DB31220001000	12,70	1,80	rund	black	200	10000
DB31220004000	12,70	1,80	rund	nature	200	10000
DB31250004000	12,70	3,50	rund	nature	200	5000
DB30140001000	14,00	4,50	rund	black	128	5120
DB30140004000	14,00	4,50	rund	nature	128	5120
DB31910001000	19,00	1,90	rund	black	98	2548
DB31910004000	19,00	1,90	rund	nature	98	2548
DB31000001000	10,00 x 10,00	2,50	eckig	black	242	10164
DB31000004000	10,00 x 10,00	2,50	eckig	nature	242	5082
DB31270001000	12,70 x 12,70	3,10	eckig	black	200	10000
DB31270004000	12,70 x 12,70	3,10	eckig	nature	200	10000
DB31260001000	12,60 x 12,60	5,70	eckig	black	200	2000
DB31260004000	12,60 x 12,60	5,70	eckig	nature	200	2000
DB32050001000	20,50 x 20,50	7,50	eckig	black	78	2028

Universal, elastic pads (self adhesive glass rests)

DOROBUMP

Application: self adhesive felts / damper / covers

Material: polyurethane Standard-Colour: uncoloured, black



Order No.	Ø	Height	Note	Colour	PU*	MOQ**
DB32050004000	20,50 x 20,50	7,50	eckig	nature	78	2028
DB32040001000	19,70	3,00	rund	black	84	5040
DB32040004000	19,70	3,00	rund	nature	84	2520
DB30240001000	19,00	4,00	rund	black	84	1008
DB30240004000	19,00	4,00	rund	nature	1008	1008
DB30190001000	19,00	6,00	rund	black	84	1008
DB30190004000	19,00	6,00	rund	nature	84	1008
DB30200001000	20,00	6,20	rund	black	2016	2016
DB30200004000	20,00	6,20	rund	nature	2016	2016
DB32100001000	22,30	10,10	rund	black	1008	1008
DB32100004000	22,30	10,10	rund	nature	1008	1008

Self adhesive felts

Application: self adhesive felts / damper / covers

Material: felt

Standard-Colour: white, brown





Order No.	Dimension mm	Height	Pieces per sheet	Colour	PU*	MOQ**
ISKF000010350003000	Ø 10	1,5	108	white	5076	10152
ISKF000010350003000	Ø 10	1,5	108	brown	5076	10152
ISKF000014350003000	Ø 14	3,5	60	white	1500	7500
ISKF000014351059000	Ø 14	3,5	60	brown	1500	7500
ISKF000014351033000	Ø 16	3,5	50	white	1000	5000
ISKF000016351059000	Ø 16	3,5	50	brown	1000	5000
ISKF000018350003000	Ø 18	3,5	40	white	1000	5000
ISKF000018351059000	Ø 18	3,5	40	brown	1000	5000
ISKF000020350003000	Ø 20	3,5	50	white	1000	5000
ISKF000020351059000	Ø 20	3,5	50	brown	1000	5000
ISKF000022350003000	Ø 22	3,5	50	white	1000	5000
ISKF000022351059000	Ø 22	3,5	50	brown	1000	5000
ISKF000024350003000	Ø 24	3,5	36	white	1008	5040
ISKF000024351059000	Ø 24	3,5	36	brown	1008	5040
ISKF000026350003000	Ø 26	3,5	32	white	1024	5120
ISKF000026351059000	Ø 26	3,5	32	brown	1024	5120
ISKF000028350003000	Ø 28	3,5	24	white	1008	4032
ISKF000028351059000	Ø 28	3,5	24	brown	1008	4032
ISKF000030350003000	Ø 30	3,5	21	white	1008	4032
ISKF000030351059000	Ø 30	3,5	21	brown	1008	4032
ISKF000032350003000	Ø 32	3,5	14	white	700	2800
ISKF000032351059000	Ø 32	3,5	14	brown	700	2800
ISKF000036350003000	Ø 36	3,5	18	white	504	2016
ISKF000036351059000	Ø 36	3,5	18	brown	504	2016
ISKF000040350003000	Ø 40	3,5	12	white	504	5040
ISKF000040351059000	Ø 40	3,5	12	brown	504	5040
ISKF000045350003000	Ø 45	3,5	10	white	500	2000
ISKF000045351059000	Ø 45	3,5	10	brown	500	2000
ISKF000050350003000	Ø 50	3,5	8	white	400	1600
ISKF000050351059000	Ø 50	3,5	8	brown	400	1600
ISKF000060350003000	Ø 60	3,5	8	white	400	1600

Please note that the product illustrations are exemplary images that could deviate from the ordered/delivered products.

All of the dimensions are in mm should nothing to the contrary be stated.

**PU = Packaging Unit, SW = Spanner opening, n.w. = not detachable, o. K. = excl. The head, o. B. = excl. The collar, m. R. = with the radius, MOQ = Minimum Order Quantity.

** MOQ: Parts with MOQ, set-up costs may apply.

Self adhesive felts

Application: self adhesive felts / damper / covers

Material: felt

Standard-Colour: white, brown





Order No.	Dimension mm	Height	Pieces per sheet	Colour	PU*	MOQ**
ISKF000060351059000	Ø 60	3,5	8	brown	400	1600
ISKF020020350003000	20 x 20	3,5	50	white	1000	5000
ISKF020020351059000	20 x 20	3,5	50	brown	1000	5000
ISKF025025350003000	25 x 25	3,5	32	white	1024	5120
ISKF025025351059000	25 x 25	3,5	32	brown	1024	5120
ISKF030030350003000	30 x 30	3,5	21	white	1008	4032
ISKF030030351059000	30 x 30	3,5	21	brown	1008	4032
ISKF034034350003000	34 x 34	3,5	12	white	504	2016
ISKF034034351059000	34 x 34	3,5	12	brown	504	2016
ISKF040040350003000	40 x 40	3,5	12	white	504	2016
ISKF040040351059000	40 x 40	3,5	12	brown	504	2016
ISKF045045350003000	45 x 45	3,5	10	white	500	2000
ISKF045045351059000	45 x 45	3,5	10	brown	500	2000
ISKF050050350003000	50 x 50	3,5	8	white	400	1600
ISKF050050351059000	50 x 50	3,5	8	brown	400	1600
ISKF030020350003000	30 x 20	3,5	28	white	1008	5040
ISKF030020351059000	30 x 20	3,5	28	brown	1008	5040
ISKF035025350003000	35 x 25	3,5	20	white	1008	4032
ISKF035025351059000	35 x 25	3,5	20	brown	1008	4032
ISKF040020350003000	40 x 20	3,5	36	white	1000	1000
ISKF040020351059000	40 x 20	3,5	36	brown	1000	1000
ISKF050025350003000	50 x 25	3,5	18	white	900	3600
ISKF050025351059000	50 x 25	3,5	18	brown	900	3600

Self adhesive universal pads

Application: self adhesive felts / damper / covers

Material: EVA Standard-Colour: transparent





Order No.	Diameter	Height	Pieces per sheet	Colour	PU*	MOQ**
DBI07150009000	7	1,5	100	transparent	1000	10000
DBI08160009000	8	1,6	100	transparent	100	10000
DBI10150009000	10	1,5	100	transparent	1000	10000
DBI10300009000	10	3,0	100	transparent	1000	10000
DBI13400009000	13 (konisch / conical)	4,0	80	transparent	4000	8000



Self adhesive anti-slip pads

Application: self adhesive felts / damper / covers

Material: EPDM Standard-Colour: white, black





Order No.	Dimension	Height	Pieces per sheet	Colour	PU*	MOQ**
ISKP000020250001000	Ø 20	2,5	50	black	1000	5000
ISKP000020250003000	Ø 20	2,5	50	white	1000	5000
ISKP000040250001000	Ø 40	2,5	12	black	504	2520
ISKP000040250003000	Ø 40	2,5	12	white	504	2520
ISKP030030250001000	30 x 30	2,5	21	black	1008	5040
ISKP030030250003000	30 x 30	2,5	21	white	1008	5040



Blind rivets BLN

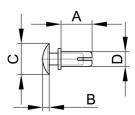
Application: fasteners

Additional Info: simple finger pressure mounting,

releasable

polyamide 6.6 Material:

Standard-Colour: black





Order No.	Mounting hole Ø	Clamping range	Shaft length	Head height	Head Ø	Colour	PU*	MOQ**
			Α	В	С			
056100280001000	4,1	5,5-6,5	8,0	1,8	8,0	black	1000	1000
H90220001000	2,7	1,8-2,6	4,0	1,4	5,0	black	1000	-
H90300001000	3,1	2,0-3,0	4,5	1,6	6,4	black	1000	-
H90340001000	3,1	4,0-5,0	6,5	1,6	6,4	black	5000	-
H90580001000	4,1	2,5-3,5	5,0	1,8	8,0	black	1000	-
H90600001000	4,1	3,5-4,5	6,0	1,8	8,0	black	500	-
H90620001000	4,1	4,5-5,5	7,0	1,8	8,0	black	5000	-
H90700001000	5,1	1,5-2,5	4,5	2,2	9,0	black	5000	-
H90740001000	5,1	3,5-4,5	6,5	2,2	9,0	black	4000	-
H90760001000	5,1	4,5-5,5	7,5	2,2	9,0	black	1000	-
H90780001000	5,1	5,5-6,5	8,5	2,2	9,0	black	2000	-
H90820001000	5,1	7,5-8,5	10,5	2,2	9,0	black	3000	3000

PTC

Pine-tree clips

Application: fasteners

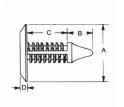
Additional Info: self-centering fastener for unthreaded

holes and blind holes, simple finger

pressure mounting

Material: polyamide 6.6

black Standard-Colour:





Order No.	Mounting hole Ø	Clamping range	Head Ø	Length tip	Shaft length ripped section	Head height	Special features	Head shape	Colour	PU*	MOQ**
			A	В	С						
H270240200001000	3,0	4,0-12,0	5,5	2,3	14,5	1,5	-	2	black	18000	1000
H270240300001000	5,0	1,7-8,0	11,0	3,4	9,2	1,0	-	2	black	2000	2000
H270241000001000	6,4	3,6-10,0	15,9	2,0	14,5	1,5	-	1	black	8000	8000
H270241700001000	7,0	3,5-20,0	19,0	4,5	22,9	1,5	-	1	black	500	500
H270242500001000	5,0	1,6-6,4	10,0	3,7	8,3	1,0	n. w.	1	black	12000	12000
H270242900001000	10,0	1,5-20,0	21,5	5,7	22,6	4,0	n. w.	1	black	1000	1000

SBN



Screw type blind rivets

Application: fasteners

Additional Info: for bonding metal, wood or plastic,

assambly by pressure on the rivet head,

disassembly with screwdriver

Material: polyoxymethylene black Standard-Colour:



Order No.	Mounting hole Ø	Clamping range	Pin head height	Flange Ø	Flange height	Shaft length	Colour	PU*	MOQ**
			A	В	С	D			
H270260100001000	4,5-4,8	8,4 -9,9	0,0	9,7	1,5	18,3	black	6500	6500
H270260400001000	5,8-6,1	3,0-5,0	2,5	11,0	1,5	17,5	black	1000	1000
H270260600001000	6,3-6,8	2,5-8,0	0,8	17,8	2,8	22,8	black	3500	3500
H270260700001000	6,3-6,8	2,5-8,5	0,8	15,5	3,0	22,8	black	4500	4500
H270261000001000	8,0-8,5	3,5-8,5	0,8	15,0	3,0	20,0	black	4500	4500



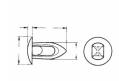
Arrow clips SPK

Application: fasteners

Additional Info: simple finger pressure mounting,

reuseable

Material: polyamide 6.6 Standard-Colour: uncoloured





Order No.	Mounting hole Ø	Clamping range	Shaft length	Head height	Head Ø	Shaft width	Colour	PU*	MOQ**
			Α	В	C	D			
H03010004000	4,6-4,9	1,6-3,2	10,7	1,5	9,4	5,7	nature	1000	-
H03020004000	3,3-3,4	1,6-3,2	9,9	1,5	7,1	4,1	nature	20000	-
H03040004000	3,8-4,1	1,6-3,7	10,2	1,5	7,1	4,6	nature	2000	-
H03050004000	5,4-5,6	3,2-4,7	13,7	1,5	9,4	6,3	nature	10000	-
H03070004000	5,4-5,6	1,6-3,2	11,4	1,5	9,4	5,7	nature	25000	-
H03090004000	6,4-6,6	3,2-4,7	14,6	1,5	12,3	7,4	nature	1000	-
H03110004000	4,6-4,9	4,2-4,7	13,2	1,5	9,4	5,2	nature	1000	-
H03130004000	3,3-3,4	3,2-3,6	8,1	1,5	7,1	4,1	nature	1000	-
H03140004000	3,7	7,4-7,6	13,5	1,5	7,1	5,0	nature	1000	-
H03160004000	6,4-6,6	9,1-9,7	20,6	1,7	15,5	6,2	nature	500	-
H03170004000	8,4-8,5	1,6-8,6	22,9	1,8	17,3	9,5	nature	3000	-

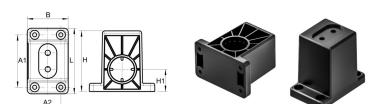
TLB 1

Table bearing mountings

Application: bearing blocks

Material:

Standard-Colour: black, grey brown similar to RAL 8019



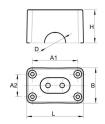
Order No.	Height	Height	Hole Ø	Width	Spacing	Length	Colour	PU*	MOQ**
	H	H1		В	A1 / A2	L			
098070250001000	74	27	30	50	64 / 32	80	black	250	-
098070251076000	74	27	30	50	64 / 32	80	brown	250	-
098070260001000	74	47	30	50	64 / 32	80	black	250	-
098070261076000	74	47	30	50	64 / 32	80	brown	250	250
098070290001000	56	27	30	50	64 / 32	80	black	250	-
098070291076000	56	27	30	50	64 / 32	80	brown	250	-

Half-shell table bearing mountings

Application: bearing blocks

Material: PA

Standard-Colour: black, grey brown similar to RAL 8019 **TLB 2**







Order No.	Height	Spacing	ø	Length	Width	Colour	PU*	MOQ**
	Н	A1 / A2	D	L	В			
098070180001000	27	64 / 32	30	80	50	black	500	500
098070181076000	27	64 / 32	30	80	50	brown	500	-
098070200001000	47	64 / 32	30	80	50	black	250	-
098070201076000	47	64 / 32	30	80	50	brown	250	-

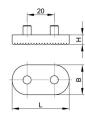
TLB 3

Stacking pads for table bearing mountings

bearing blocks

Application: Material:

Standard-Colour: uncoloured, black





Order No.	Length	Width	Height	Colour	PU*	MOQ**
	L	В	H			
098070210004001	42	22	7	nature	1000	-
098070210001000	42	22	7	black	250	3000

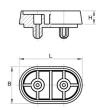
Adapters for table bearing mountings

Application: bearing blocks

Material: PE

black, grey brown similar to RAL 8019 Standard-Colour:

TLB 4





Order No.	Length	Width	Height	Colour	PU*	MOQ**
	L	В	H			
098070230001001	48	28	10	black	250	-
098070231076001	48	28	10	brown	250	2000

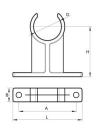
Retaining clips for table bearing mountings

Application: bearing blocks

Material:

black, grey brown similar to RAL 8019 Standard-Colour:

TLB 5





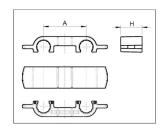
Order No.	For tube Ø	Length	Width	Height	Hole spacing	Colour	PU*	MOQ**
	D	L	W	Н	A			
098070270001001	30	72	14	27	60	black	250	-
098070271076000	30	72	14	27	60	brown	1000	1000
098070280001000	30	72	14	54	60	black	250	-
098070281076000	30	72	14	54	60	brown	250	500

RV

Row connectors

Application: row connectors

Material: Standard-Colour: black





Order No.	For tube outside Ø	Spacing	Height	Colour	PU*	MOQ**
		A	H			
098018600001000	18	60	30	black	200	400
098018800001000	18	80	30	black	200	400
098018100001000	18	100	30	black	100	300
098018120001000	18	120	30	black	100	300
098018140001000	18	140	30	black	100	300
098018160001000	18	160	30	black	100	300
098020600001000	20	60	30	black	200	-
098020800001000	20	80	30	black	200	-
098020100001000	20	100	30	black	200	400
098020120001000	20	120	30	black	200	400
098020140001000	20	140	30	black	200	400
098020160001000	20	160	30	black	200	400
098022600001000	22	60	30	black	200	400
098022800001000	22	80	30	black	200	400
098022100001000	22	100	30	black	200	400
098022120001000	22	120	30	black	200	400
098022140001000	22	140	30	black	200	400
098022160001000	22	160	30	black	200	400
098025600001000	25	60	30	black	200	400
098025800001000	25	80	30	black	200	400
098025100001000	25	100	30	black	200	400
098025120001000	25	120	30	black	200	400
98025140001000	25	140	30	black	200	-
98025160001000	25	160	30	black	200	400



Marking clip RV 1

Application: row connectors Material:

Standard-Colour: translucent



Order No.	Width	Height	Depth	Labeling text field	Colour	PU*	MOQ**
		Н					
098012000009000	47	42	10	38,1 x 25,4	translucent	500	500



Connectors and fasteners

For rectangular, square, and round tubes. Plug-in connectors for tubes.

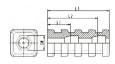




Expander connectors for square tubes

Application: for square tubes Material: polyamide Standard-Colour: black

JE 1





Order No.	Tube dimension	With / for nut	SW nut	Nut mounted on position	Colour	PU*	MOQ**
K20181580001000	18x18x1,5	M8	13	ohne/without	black	2000	-
K20201560001000	20x20x1,5	M6	10	ohne/without	black	1900	-
K20201580001000	20x20x1,5	M8	13	ohne/without	black	2000	-
K20202080001000	20x20x2	M8	13	ohne/without	black	2000	-
K20221560001000	22x22x1,5	M6	10	ohne/without	black	1500	-
K20221580001000	22x22x1,5	M8	13	ohne/without	black	1750	-
K21251580001000	25x25x1,5	M8	13	L1	black	700	-
K20251510001000	25x25x1,5	M10	17	ohne/without	black	1250	-
K20252080001000	25x25x2	M8	13	ohne/without	black	1250	-
K20301510001000	30x30x1,5	M10	17	ohne/without	black	850	-
K20302080001000	30x30x2	M8	13	ohne/without	black	1000	-
K20302010001000	30x30x2	M10	17	ohne/without	black	900	-
K20352010001000	35x35x2	M10	17	ohne/without	black	600	-
K20402010001000	40x40x2	M10	17	ohne/without	black	450	-
K20452010001000	45x45x1,5	M10	17	ohne/without	black	350	-

Please note that the product illustrations are exemplary images that could deviate from the ordered/delivered products.

All of the dimensions are in mm should nothing to the contrary be stated.

**PU = Packaging Unit, SW = Spanner opening, n.w. = not detachable, o. K. = excl. The head, o. B. = excl. The collar, m. R. = with the radius, MOQ = Minimum Order Quantity.

** MOQ: Parts with MOQ, set-up costs may apply.

JRE

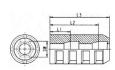
Expander connectors for round tubes

Application: for round tubes

Additional Info: Attention! Please consider that not all

glides have the same clamping ribs form

Material: polyamide Standard-Colour: black





Order No.	Tube outside Ø	With/for nut	SW nut	Nut mounted on position	Colour	PU*	MOQ**
K10161060001000	16x1	M6	10	ohne/without	black	3500	
K10191560001000	19x1,5	M6	10	ohne/without	black	3000	-
K10201080001000	20x1	M8	13	ohne/without	black	2000	-
K10201560001000	20x1,5	M6	10	ohne/without	black	2500	-
K11201560001000	20x1,5	M6	10	L1	black	1000	-
K10201580001000	20x1,5	M8	13	ohne/without	black	2500	-
K10202080001000	20x2	M8	13	ohne/without	black	3000	-
K10221080001000	22x1	M8	13	ohne/without	black	2000	-
K10221560001000	22x1,5	M6	10	ohne/without	black	2000	-
K10221580001000	22x1,5	M8	13	ohne/without	black	2000	4000
K11221580001000	22x1,5	M8	13	L1	black	1000	3000
K10251560001000	25x1,5	M6	10	ohne/without	black	1500	-
(11251560001000	25x1,5	M6	10	L1	black	750	-
(10251580001000	25x1,5	M8	13	ohne/without	black	1500	-
(11251580001000	25x1,5	M8	13	L1	black	750	-
K10281560001000	28x1,5	M6	10	ohne/without	black	1100	-
K10281580001000	28x1,5	M8	13	ohne/without	black	1250	-
(10282080001000	28x2	M8	13	ohne/without	black	1400	-
K10301580001000	30x1,5	M8	13	ohne/without	black	1100	-
K10301510001000	30x1,5	M8	17	ohne/without	black	1250	-
K10302080001000	30x2	M8	13	ohne/without	black	1250	-
K10302010001000	30x2	M10	17	ohne/without	black	1250	-
K10321260001000	32x1,2	M6	10	ohne/without	black	800	-
K10321510001000	32x1,5	M10	17	ohne/without	black	1000	-
K11321510001000	32x1,5	M10	17	L1	black	500	-
(10321060001000	32x2	M6	10	ohne/without	black	850	-
(10322010001000	32x2	M10	17	ohne/without	black	1000	-
(10322510001000	32x2,5	M10	17	ohne/without	black	1000	-
(10351560001000	35x1,5	M6	10	ohne/without	black	700	-
(10351510001000	35x1,5	M10	17	ohne/without	black	750	-
(10352010001000	35x2	M10	17	ohne/without	black	900	-

Please note that the product illustrations are exemplary images that could deviate from the ordered/delivered products.

All of the dimensions are in mm should nothing to the contrary be stated.

**PU = Packaging Unit, SW = Spanner opening, n.w. = not detachable, o. K. = excl. The head, o. B. = excl. The collar, m. R. = with the radius, MOQ = Minimum Order Quantity.

** MOQ: Parts with MOQ, set-up costs may apply.

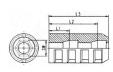
Expander connectors for round tubes

for round tubes polyamide Standard-Colour: black

Application:

Material:

JRE





Order No.	Tube outside Ø	With/for nut	SW nut	Nut mounted on position	Colour	PU*	MOQ**
K10352560001000	35x2,5	M6	10	ohne/without	black	900	-
K10402010001000	40x2	M10	17	ohne/without	black	500	-
K11402010001000	40x2	M10	17	L1	black	300	-
K10402560001000	40x2,5	M6	10	ohne/without	black	550	-
K10421510001000	42x1,5	M10	17	ohne/without	black	550	-
K10422010001000	42x2	M10	17	ohne/without	black	550	-
K10452010001000	45x2	M10	17	ohne/without	black	450	-
K10601610001000	60x1,6	M10	17	ohne/without	black	250	-
K10602080001000	60x2	M8	13	ohne/without	black	250	-

Plug-in connectors for square tubes, cross with outlet

Application: for square tubes

Additional Info: for square tubes, cross with outlet, half-

shells suitable for arming with steel cores

Standard-Colour: black





Order No.	For tube	Pin length	Colour	PU*	MOQ**
K3D5V20K0001000	20 x 20 x 1,5	36	black	50	100
K3D5V25K0001000	25 x 25 x 1,5	54	black	50	100
K3D5V30K0001000	30 x 30 x 2,0	47	black	50	100

Plug-in connectors for square tubes, cross with outlet

Application: for square tubes

Additional Info: for square tubes, cross with outlet, one-

piece

PA GF

grey similar to RAL 7035 Standard-Colour:





Order No.	For tube	Pin length	Colour	PU*	MOQ**
K3D5V20MKGF1157000	20 x 20 x 1,5	30	grey	200	200

Plug-in connectors for square tubes - angle with outlet

Application: for square tubes

Additional Info: for square tubes, angle with outlet, half-

shells suitable for arming with steel cores

Standard-Colour: black





Order No.	For tube	Pin length	Colour	PU*	MOQ**
K3D3V20K0001000	20 x 20 x 1,5	36	black	300	300
K3D3V25K0001000	25 x 25 x 1,5	52	black	100	100
K3D3V30K0001000	30 x 30 x 2,0	47	black	100	100

Plug-in connectors for square tubes - angle with outlet

Application: for square tubes

Additional Info: for square tubes, angle with outlet, one-

piece

PA GF

Standard-Colour: grey similar to RAL 7035





Order No.	For tube	Pin length	Colour	PU*	MOQ**
K3D3V20MKGF1157000	20 x 20 x 1,5	30	grey	350	350
K3D3V25X2MKGF1157000	25 x 25 x 2,0	40	grey	170	170

Plug-in connectors for square tubes, T-piece with outlet

Application: for square tubes

Additional Info: for square tubes, T-pieces with outlet, half-shells suitable for arming with steel

Material: polyamide Standard-Colour: black

VC1



Order No.	For tube	Pin length	Colour	PU*	MOQ**
K3D4V20K0001000	20 x 20 x 1,5	36	black	200	200
K3D4V25K0001000	25 x 25 x 1,5	52	black	75	75
K3D4V30K0001000	30 x 30 x 2,0	47	black	75	75



Plug-in connectors for square tubes, T-piece with outlet

Application: for square tubes

Additional Info: for square tubes, T-pieces with outlet,

one-piece

grey similar to RAL 7035 Standard-Colour:





Order No.	For tube	Pin length	Colour	PU*	MOQ**
K3D4V20MKGF1157000	20 x 20 x 1,5	30	grey	250	250
K3D4V25X2MKGF1157000	25 x 25 x 2,0	40	grey	120	120

Plug-in connectors for square tubes, joint

for square tubes Application: Additional Info: for square tubes, link

Material: polyamide Standard-Colour: black

VG1



Order No.	For tube	Pin length	Note	Angle	Colour	PU*	MOQ**
K2D2V20KGL1800001000	20 x 20 x 1,5	35		0°-220°	black	200	200
K2D2V25KGL0001000	25 x 25 x 1,5	38	-	45°-195°	black	150	150
K2D2V25KGL1800001000	25 x 25 x 1,5	39	-	0°-190°	black	100	100
K2D2V25KGLOK0001000	25 x 25 x 1,5	50	o. K.	60°-300°	black	200	200
K2D2V30KGL0001000	30 x 30 x 2,0	41	-	45°-200°	black	100	100

Plug-in connectors with link for square tubes

Application: for square tubes

Additional Info: for square tubes, link, one-piece

Material: Polyamide Standard-Colour: black





	for tube	Pin length	Note	Angel	Colour	PU*	MOQ**
K3D3V20KGL1800001000	20 x 20 x 1,5	42	-	0°-190°	black	100	100
K3D3V25KGL0001000	25 x 25 x 1,5	43	-	45°-195°	black	100	100
K3D3V25KGL1800001000	25 x 25 x 1,5	43	=	0°-190°	black	75	75
K3D3V25KGLOK0001000	25 x 25 x 1,5	50	o. K.	60°-300°	black	100	100
K3D3V30KGL0001000	30 x 30 x 2,0	41	-	45°-200°	black	100	100

Plug-in connectors with link for square tubes joints with two outlets

Application: for square tubes

Additional Info: for square tubes, link with two outlets

polyamide Material: Standard-Colour:





Order No.	For tube	Pin length	Note	Angle	Colour	PU*	MOQ**
K3D4V20KGL1800001000	20 x 20 x 1,5	42	-	0°-190°	black	100	100
K3D4V25KGL0001000	25 x 25 x 1,5	43	-	45°-195°	black	100	100
K3D4V25KGL1800001000	25 x 25 x 1,5	43	-	0°-190°	black	50	50
K3D4V25KGLOK0001000	25 x 25 x 1,5	50	o. K.	60°-300°	black	25	100
K3D4V30KGL0001000	30 x 30 x 2,0	41	-	45°-200°	black	50	50

Plug-in connectors for square tubes, straight

Application: for square tubes

for square tubes, straight, half-shells Additional Info:

suitable for arming with steel cores

Material: polyamide Standard-Colour: black





Order No.	For tube	Pin length mm	Flange	Note	Colour	PU*	MOQ**
K1D2V20K0001000	20 x 20 x 1,5	45	5,0		black	900	900
K1D2V20X2K0001	20 x 20 x 2,0	44	5,0		black	1000	1000
K1D2V25X1,5KL0001	25 x 25 x 1,5	35	5,0		black	700	700
K1D2V25X2KL0001	25 x 25 x 2,0	35	5,0		black	750	750
K1D2V30X1,5KLOB0001	30 x 30 x 1,5	61	-	o. B.	black	300	900
K1D2V30KOB0001	30 x 30 x 2,0	60	-	o. B.	black	300	900
K1D2V30KSO0001	30 x 30 x 2,0	50	5,0		black	350	350

Plug-in connectors for round tubes, straight

Application: for round tubes

Additional Info: for round tubes, straight, half-shells

suitable for arming with steel cores

Material: PA Standard-Colour: black





Order No.	For tube Ø	Pin length	Flange	Note	Colour	PU*	MOQ**
K1D2R19K0001000	19 x 1,0	43	5,0		black	1000	-
K1D2R20X1,5KL0001000	20 x 1,5	36	5,0		black	1200	-
K1D2R22X1K0001000	22 x 1,0	38	2,0		black	1000	-
K1D2R22X1,5K0001000	22 x 1,5	40	5,0		black	1000	-
K1D2R22X2K0001000	22 x 2,0	42	5,0		black	1000	-
K1D2R25X1,5KL0001000	25 x1,5	37	5,0		black	800	-
K1D2R28X1,5K0001000	28 x 1,5	49	5,0		black	500	-
K1D2R28X2K0001000	28 x 2,0	50	5,0		black	500	-
K1D2R30X1,5K0001000	30 x 1,5	49	5,0		black	400	-
K1D2R30X2K0001000	30 x 2,0	49	5,0		black	350	-
K1D2R32X1,5K0001000	32 x 1,5	50	5,0		black	350	-
K1D2R32X2K0001000	32 x 2,0	50	5,0		black	400	-

Plug-in connectors for square tubes, cross

Application: for square tubes

Additional Info: for square tubes, cross, half-shells

suitable for arming with steel cores

Material: polyamide Standard-Colour: black





Order No.	For tube	Pin length	Colour	PU*	MOQ**
K2D4V20K0001000	20 x 20 x 1,5	36	black	350	350
K2D4V25K0001000	25 x 25 x 1,5	54	black	75	75
K2D4V30K0001000	30 x 30 x 2,0	47	black	100	100

Plug-in connectors for square tubes, cross

Application: for square tubes

Additional Info: for square tubes, cross, one-piece

Material: PA GF

Standard-Colour: grey similar to RAL 7035





Order No.	For tube	Pin length	Colour	PU*	MOQ**
K2D4V20MKGF1157000	20 x 20 x 1,5	30	grey	250	250
K2D4V25X2MKGF1157000	25 x 25 x 2,0	40	grey	250	250

Plug-in connectors for square tubes, star

Application: for square tubes

for square tubes, stars, half-shells Additional Info:

suitable for arming with steel cores

Material: polyamide Standard-Colour: black





Order No.	For tube	Pin length	Colour	PU*	MOQ**
K3D6V20K0001000	20 x 20 x 1,5	36	black	200	200
K3D6V25K0001000	25 x 25 x 1,5	54	black	50	100
K3D6V30K0001000	30 x 30 x 2,0	47	black	50	100

Plug-in connectors for square tubes, star

Application: for square tubes

Additional Info: for square tubes, stars, one-piece

Material: PA GF

Standard-Colour: grey similar to RAL 7035





Order No.	For tube	Pin length	Colour	PU*	MOQ**
K3D6V20MKGF1157000	20 x 20 x 1,5	30	grey	150	150

Plug-in connectors for square tubes, T-piece

Application: for square tubes

Additional Info: for square tubes, T-pieces, half-shells

suitable for arming with steel cores

Material: polyamide Standard-Colour: black





Order No.	For tube	Pin length	Colour	PU*	MOQ**
K2D3V20K0001000	20 x 20 x 1,5	36	black	350	350
K2D3V25K0001000	25 x 25 x 1,5	51	black	150	150
K2D3V30K0001000	30 x 30 x 2,0	47	black	100	100

Plug-in connectors for square tubes, T-piece

Application: for square tubes

Additional Info: for square tubes, T-pieces, one-piece

Material: PA GF

Standard-Colour: grey similar to RAL 7035





Order No.	For tube	Pin length	Colour	PU*	MOQ**
K2D3V20MKGF1157000	20 x 20 x 1,5	30	grey	350	350
K2D3V25X2MKGF1157000	25 x 25 x 2,0	40	grey	300	300



Plug-in connectors

Application: for square tubes

Additional Info: for square tubes with right angles, half-

shells suitable for arming with steel cores

Material: polyamide Standard-Colour: black





Order No.	For tube	Pin length	Note	Colour	PU*	MOQ**
K2D2V20K0001000	20 x 20 x 1,5	36	-	black	500	500
K2D2V20KOK0001000	20 x 20 x 1,5	37	o. K.	black	750	750
K2D2V20X2K0001000	20 x 20 x 2,0	36	-	black	750	750
K2D2V25K0001000	25 x 25 x 1,5	52	-	black	250	250
K2D2V25KOK0001000	25 x 25 x 1,5	56	o. K.	black	350	350
K2D2V25KR0001000	25 x 25 x 1,5	55	m. R.	black	350	350
K2D2V30K0001000	30 x 30 x 2,0	47	-	black	150	150
K2D2V30KOK0001000	30 x 30 x 2,0	47	o. K.	black	200	200



Plug-in connectors

Application: for square tubes

Additional Info: for square tubes with right angles, one-

piece

Material: PA GF

Standard-Colour: grey similar to RAL 7035





Order No.	For tube	Pin length	Colour	PU*	MOQ**
K2D2V20MKGF1157000	20 x 20 x 1,5	30	grey	500	500
K2D2V25X2MKGF1157000	25 x 25 x 2,0	40	grey	250	250



Control elements

Hand wheels, star handles, star grips, clamping handles, and bow handles. Ball knobs. Wing screws and wing nuts.



HDB Page: 334



Page: 335



Page: 336



Page: 337



Page: 338



Page: 339



HSS Page: 340



Page: 341



HKB Page: 345

6

HKI Page: 346



HMC Page: 347



SKA Page: 348



HGA 1 Page: 350



HGB Page: 351

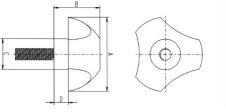


HGC Page: 352

Application: hand wheels / star knobs Material: polyamide / steel

Standard-Colour: black

HDB





Order No.	Handle Ø	Total height	Shaft Ø	Shaft height	Thread	Colour	PU*	MOQ**
	A	В	С	D				
767325010001000	25,0	16,0	12,0	5,0	M 4x15	black	100	-
767325020001000	25,0	16,0	12,0	5,0	M 5x18	black	100	500
767325030001000	25,0	16,0	12,0	5,0	M 6x20	black	100	500
767332010001000	32,0	20,0	15,0	6,0	M 6x10	black	100	500
767332020001000	32,0	20,0	15,0	6,0	M 6x20	black	100	100
767332030001000	32,0	20,0	15,0	6,0	M 6x30	black	100	-
767332040001000	32,0	20,0	15,0	6,0	M 8x27	black	100	-
767340010001000	40,0	25,0	17,0	8,0	M 6x15	black	100	-
767340020001000	40,0	25,0	17,0	8,0	M 6x20	black	100	-
767340030001000	40,0	25,0	17,0	8,0	M 6x30	black	100	-
767340040001000	40,0	25,0	17,0	8,0	M 6x40	black	100	-
767340050001000	40,0	25,0	17,0	8,0	M 8x20	black	100	-
767340060001000	40,0	25,0	17,0	8,0	M 8x33	black	50	100
767340070001000	40,0	25,0	17,0	8,0	M 8x47	black	50	100
767340080001000	40,0	25,0	17,0	8,0	M 10x20	black	50	100
767340090001000	40,0	25,0	17,0	8,0	M 10x33	black	50	100
767340100001000	40,0	25,0	17,0	8,0	M 10x44	black	75	-
767350010001000	50,0	31,0	19,0	9,0	M 8x15	black	50	100
767350020001000	50,0	31,0	19,0	9,0	M 8x27	black	50	100
767350030001000	50,0	31,0	19,0	9,0	M 8x40	black	50	100
767350040001000	50,0	31,0	19,0	9,0	M 10x33	black	50	100
767350050001000	50,0	31,0	19,0	9,0	M 10x50	black	50	-
767363010001000	63,0	39,0	26,0	12,0	M 10x33	black	25	100
767363020001000	63,0	39,0	26,0	12,0	M 12x40	black	25	100



Star knobs with threaded bush

HDG

Application: hand wheels / star knobs Material: polyamide / brass







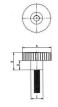
Order No.	Handle Ø	Total height	Shaft Ø	Shaft height	Thread	Thread depth	Colour	PU*	MOQ**
	Α	В	С	D		E			
089904010001000	25,0	16,0	12,0	5,0	M 4	8,0	black	100	200
089904020001000	25,0	16,0	12,0	5,0	M 5	9,0	black	100	200
089904030001000	25,0	16,0	12,0	5,0	M 6	10,0	black	100	200
089904040001000	32,0	20,0	15,0	6,0	M 5	9,0	black	100	200
089904050001000	32,0	20,0	15,0	6,0	M 6	10,0	black	100	200
089904060001000	40,0	25,0	17,0	8,0	M 6	10,0	black	75	225
089904070001000	40,0	25,0	17,0	8,0	M 8	14,0	black	75	225
089904080001000	40,0	25,0	17,0	8,0	M 10	17,0	black	75	225
089904090001000	50,0	31,0	19,0	9,0	M 8	14,0	black	50	100
089904100001000	50,0	31,0	19,0	9,0	M 10	17,0	black	50	100
089904110001000	63,0	39,0	26,0	12,0	M 10	17,0	black	50	100



Hand wheels with threaded bolt

Application: hand wheels / star knobs Material: polyamide / steel

Standard-Colour: black **HRB**





Order No.	Handle Ø	Height	Shaft Ø	Shaft height	Thread	Colour	PU*	MOQ**
	Α	В	С	D				
767222010001000	22,0	15,0	13,0	5,0	M 5x10	black	500	-
767222060001000	22,0	15,0	13,0	5,0	M 6x10	black	500	-
767222070001000	22,0	15,0	13,0	5,0	M 6x15	black	500	-
767222080001000	22,0	15,0	13,0	5,0	M 6x20	black	500	-
767222090001000	22,0	15,0	13,0	5,0	M 6x25	black	500	-
767222100001000	22,0	15,0	13,0	5,0	M 6x30	black	500	-
767230020001000	30,0	17,0	15,0	6,0	M 5x15	black	500	-
767230030001000	30,0	17,0	15,0	6,0	M 5x20	black	500	-
767230040001000	30,0	17,0	15,0	6,0	M 5x25	black	500	-
767230080001000	30,0	17,0	15,0	6,0	M 6x20	black	500	-
767230100001000	30,0	17,0	15,0	6,0	M 6x30	black	250	-
767230120001000	30,0	17,0	15,0	6,0	M 6x40	black	250	_
767230130001000	30,0	17,0	15,0	6,0	M 8x15	black	500	-
767230160001000	30,0	17,0	15,0	6,0	M 8x30	black	250	-
767230170001000	30,0	17,0	15,0	6,0	M 8x35	black	250	-
767240030001000	40,0	22,0	19,0	9,0	M 6x20	black	250	-
767240040001000	40,0	22,0	19,0	9,0	M 6x25	black	250	-
767240080001000	40,0	22,0	19,0	9,0	M 8x20	black	250	-
767240110001000	40,0	22,0	19,0	9,0	M 8x35	black	100	-
767250010001000	50,0	30,0	21,0	16,0	M 8x15	black	100	-
767250060001000	50,0	30,0	21,0	16,0	M 8x40	black	100	-
767250070001000	50,0	30,0	21,0	16,0	M 10x15	black	100	-
767250100001000	50,0	30,0	21,0	16,0	M 10x30	black	100	-
767250110001000	50,0	30,0	21,0	16,0	M 10x35	black	100	-

Please note that the product illustrations are exemplary images that could deviate from the ordered/delivered products.

All of the dimensions are in mm should nothing to the contrary be stated.

**PU = Packaging Unit, SW = Spanner opening, n.w. = not detachable, o. K. = excl. The head, o. B. = excl. The collar, m. R. = with the radius, MOQ = Minimum Order Quantity.

** MOQ: Parts with MOQ, set-up costs may apply.

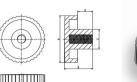
HRM



Hand wheels with threaded bush

hand wheels / star knobs

Application: Material: polyamide/brass Standard-Colour: black





Order No.	Handle Ø	Height	Shaft Ø	Shaft height	Thread	Colour	PU*	MOQ**
	Α	В	C	D				
089903010001000	22,0	15,0	13,0	5,0	M 4	black	500	500
089903020001000	22,0	15,0	13,0	5,0	M 5	black	500	500
089903030001000	22,0	15,0	13,0	5,0	M 6	black	500	500
089903050001000	30,0	17,0	15,0	6,0	M 6	black	500	500
089903060001000	30,0	17,0	15,0	6,0	M 8	black	500	500
089903070001000	40,0	22,0	19,0	9,0	M 6	black	250	250
089903080001000	40,0	22,0	19,0	9,0	M 8	black	250	250

Star knobs with brass threaded bush

Application: hand wheels / star knobs

Material: polyamide Standard-Colour: black







Order No.	Handle Ø	Thread Ø	Shaft Ø	Total length	Shaft height	Thread depth	Colour	PU*	MOQ**
	d1	d2	d3	h1	h2	t			
AR3020M6S0001000	Ø 30	M 6	15	20	10	10	black	250	250
AR4023M5S0001000	Ø 40	M 5	16	23	11	12	black	250	-
AR4023M6S0001000	Ø 40	M 6	16	23	11	12	black	250	250
AR4023M8S0001000	Ø 40	M 8	16	23	11	12	black	250	250
AR5032M6S0001000	Ø 50	M 6	21	32	19	12	black	100	-
AR5032M10S0001000	Ø 50	M 10	21	32	19	20	black	100	-
AR6040M8S0001000	Ø 60	M 8	24	40	20	24	black	250	250
AR6040M10S0001000	Ø 60	M 10	24	40	20	24	black	250	250
AR8047M16S0001000	Ø 80	M 16	34	47	26	24	black	50	-

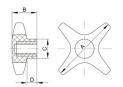
Hand knobs with threades bush

HSM hand wheels / star knobs

polyamide / brass Standard-Colour: black

Application:

Material:





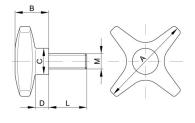
Order No.	Handle Ø	Height	Thread	Shaft Ø	Shaft height	Colour	PU*	MOQ**
	Α	В		С	D			
089906020001000	40,0	22,0	M 6	16,0	9,0	black	500	500
089906030001000	40,0	22,0	M 8	16,0	9,0	black	500	500
089906040001000	60,0	22,0	M 5	17,0	9,0	black	250	250
089906060001000	60,0	22,0	M 8	17,0	9,0	black	250	250
089906070001000	60,0	22,0	M 10	17,0	9,0	black	250	250

Hand knobs with threades bolt

Application: hand wheels / star knobs Material: polyamide / steel

Standard-Colour: black

HSS

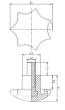




Order No.	Handle Ø	Height	Thread	Shaft Ø	Shaft height	Colour	PU*	MOQ**
	Α	В		С	D			
767440020001000	40,0	22,0	M 5 x 15	16,0	9,0	black	250	-
767440050001000	40,0	22,0	M 5 x 30	16,0	9,0	black	250	-
767440070001000	40,0	22,0	M 6 x 15	16,0	9,0	black	250	-
767440080001000	40,0	22,0	M 6 x 20	16,0	9,0	black	250	-
767440090001000	40,0	22,0	M 6 x 25	16,0	9,0	black	250	-
767440130001000	40,0	22,0	M 8 x 15	16,0	9,0	black	250	-
767440140001000	40,0	22,0	M 8 x 20	16,0	9,0	black	250	-
767440150001000	40,0	22,0	M 8 x 25	16,0	9,0	black	250	-
767440170001000	40,0	22,0	M 8 x 35	16,0	9,0	black	250	-
767440180001000	40,0	22,0	M 8 x 40	16,0	9,0	black	250	-
767460010001000	60,0	22,0	M 5 x 15	17,0	9,0	black	250	-
767460020001000	60,0	22,0	M 6 x 10	17,0	9,0	black	250	-
767460030001000	60,0	22,0	M 6 x 15	17,0	9,0	black	250	-
767460040001000	60,0	22,0	M 6 x 20	17,0	9,0	black	250	-
767460050001000	60,0	22,0	M 6 x 25	17,0	9,0	black	250	-
767460060001000	60,0	22,0	M 6 x 30	17,0	9,0	black	250	-
767460070001000	60,0	22,0	M 6 x 35	17,0	9,0	black	250	-
767460100001000	60,0	22,0	M 8 x 20	17,0	9,0	black	250	-
767460110001000	60,0	22,0	M 8 x 25	17,0	9,0	black	250	-
767460160001000	60,0	22,0	M 10 x 20	17,0	9,0	black	250	-
767460180001000	60,0	22,0	M 10 x 30	17,0	9,0	black	100	-

Application: hand wheels / star knobs

Material: polyamide Standard-Colour: black





Order No.	Handle Ø	Thread Ø	Shaft Ø	Total length	Shaft height	Colour	PU*	MOQ**
	d1	d2 x L	d3	h1	h2			
AR2516M410S0001000	Ø 25	M 4x10	13	16	8	black	250	-
AR2516M510S0001000	Ø 25	M 5x10	13	16	8	black	500	-
AR2516M515S0001000	Ø 25	M 5x15	13	16	8	black	500	500
AR2516M520S0001000	Ø 25	M 5x20	13	16	8	black	500	-
AR2516M540S0001000	Ø 25	M 5x40	13	16	8	black	250	-
AR2516M550S0001000	Ø 25	M 5x50	13	16	8	black	500	-
AR2516M610S0001000	Ø 25	M 6x10	13	16	8	black	500	-
AR2516M630S0001000	Ø 25	M 6x30	13	16	8	black	250	250
AR2516M645S0001000	Ø 25	M 6x45	13	16	8	black	500	500
AR2516M650S0001000	Ø 25	M 6x50	13	16	8	black	250	500
AR2516M660S0001000	Ø 25	M 6x60	13	16	8	black	250	500
AR3020M510S0001000	Ø 30	M 5x10	15	20	10	black	100	-
AR3020M515S0001000	Ø 30	M 5x15	15	20	10	black	100	-
AR3020M520S0001000	Ø 30	M 5x20	15	20	10	black	250	-
AR3020M525S0001000	Ø 30	M 5x25	15	20	10	black	250	-
AR3020M545S0001000	Ø 30	M 5x45	15	20	10	black	100	-
AR3020M610S0001000	Ø 30	M 6x10	15	20	10	black	250	-
AR3020M615S0001000	Ø 30	M 6x15	15	20	10	black	500	500
AR3020M620S0001000	Ø 30	M 6x20	15	20	10	black	500	500
AR3020M625S0001000	Ø 30	M 6x25	15	20	10	black	100	-
AR3020M630S0001000	Ø 30	M 6x30	15	20	10	black	250	-
AR3020M635S0001000	Ø 30	M 6x35	15	20	10	black	250	-
AR3020M645S0001000	Ø 30	M 6x45	15	20	10	black	250	250
AR3020M650S0001000	Ø 30	M 6x50	15	20	10	black	250	-
AR3020M660S0001000	Ø 30	M 6x60	15	20	10	black	250	-
AR3020M670S0001000	Ø 30	M 6x70	15	20	10	black	250	-
AR3020M815S0001000	Ø 30	M 8x15	15	20	10	black	250	250
AR3020M835S0001000	Ø 30	M 8x35	15	20	10	black	250	-
AR3020M860S0001000	Ø 30	M 8x60	15	20	10	black	250	-
AR4023M510S0001000	Ø 40	M 5x10	16	23	11	black	100	-
AR4023M520S0001000	Ø 40	M 5x20	16	23	11	black	250	-

Please note that the product illustrations are exemplary images that could deviate from the ordered/delivered products.

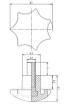
All of the dimensions are in mm should nothing to the contrary be stated.

**PU = Packaging Unit, SW = Spanner opening, n.w. = not detachable, o. K. = excl. The head, o. B. = excl. The collar, m. R. = with the radius, MOQ = Minimum Order Quantity.

** MOQ: Parts with MOQ, set-up costs may apply.

Application: hand wheels / star knobs

Material: polyamide Standard-Colour: black






Order No.	Handle Ø	Thread Ø	Shaft Ø	Total length	Shaft height	Colour	PU*	MOQ**
	d1	d2 x L	d3	h1	h2			
AR4023M610S0001000	Ø 40	M 6x10	16	23	11	black	250	-
AR4023M620S0001000	Ø 40	M 6x20	16	23	11	black	250	-
AR4023M625S0001000	Ø 40	M 6x25	16	23	11	black	250	-
AR4023M635S0001000	Ø 40	M 6x35	16	23	11	black	100	-
AR4023M640S0001000	Ø 40	M 6x40	16	23	11	black	250	-
AR4023M650S0001000	Ø 40	M 6x50	16	23	11	black	250	-
AR4023M660S0001000	Ø 40	M 6x60	16	23	11	black	250	-
AR4023M810S0001000	Ø 40	M 8x10	16	23	11	black	250	-
AR4023M820S0001000	Ø 40	M 8x20	16	23	11	black	250	-
AR4023M825S0001000	Ø 40	M 8x25	16	23	11	black	250	-
AR4023M830S0001000	Ø 40	M 8x30	16	23	11	black	250	-
AR4023M835S0001000	Ø 40	M 8x35	16	23	11	black	250	-
AR4023M850S0001000	Ø 40	M 8x50	16	23	11	black	250	-
AR4023M855S0001000	Ø 40	M 8x50	16	23	11	black	250	-
AR4023M860S0001000	Ø 40	M 8x60	16	23	11	black	250	-
AR4023M870S0001000	Ø 40	M 8x70	16	23	11	black	250	-
AR4023M880S0001000	Ø 40	M 8x80	16	23	11	black	100	-
AR4023M895S0001000	Ø 40	M 8x95	16	23	11	black	100	-
AR4023M8110S0001000	Ø 40	M 8x110	16	23	11	black	50	-
AR5032M620S0001000	Ø 50	M 6x20	21	32	19	black	250	-
AR5032M635S0001000	Ø 50	M 6x35	21	32	19	black	250	-
AR5032M640S0001000	Ø 50	M 6x40	21	32	19	black	250	-
AR5032M650S0001000	Ø 50	M 6x50	21	32	19	black	100	-
AR5032M660S0001000	Ø 50	M 6x60	21	32	19	black	250	-
AR5032M810S0001000	Ø 50	M 8x10	21	32	19	black	250	-
AR5032M815S0001000	Ø 50	M 8x15	21	32	19	black	250	-
AR5032M830S0001000	Ø 50	M 8x30	21	32	19	black	100	-
AR5032M835S0001000	Ø 50	M 8x35	21	32	19	black	250	-
AR5032M840S0001000	Ø 50	M 8x40	21	32	19	black	250	-
AR5032M845S0001000	Ø 50	M 8x45	21	32	19	black	250	-
AR5032M860S0001000	Ø 50	M 8x60	21	32	19	black	100	250

Application: hand wheels / star knobs

Material: polyamide Standard-Colour: black





Order No.	Handle Ø	Thread Ø	Shaft Ø	Total length	Shaft height	Colour	PU*	MOQ**
	d1	d2 x L	d3	h1	h2			
AR5032M870S0001000	Ø 50	M 8x70	21	32	19	black	50	-
AR5032M875S0001000	Ø 50	M 8x75	21	32	19	black	50	-
AR5032M890S0001000	Ø 50	M 8x90	21	32	19	black	200	-
AR5032M8100S0001000	Ø 50	M 8x100	21	32	19	black	200	200
AR5032M8120S0001000	Ø 50	M 8x120	21	32	19	black	200	200
AR5032M1025S0001000	Ø 50	M 10x25	21	32	19	black	100	-
AR5032M1030S0001000	Ø 50	M 10x30	21	32	19	black	100	-
AR5032M1045S0001000	Ø 50	M 10x45	21	32	19	black	100	-
AR5032M1050S0001000	Ø 50	M 10x50	21	32	19	black	100	-
AR5032M1060S0001000	Ø 50	M 10x60	21	32	19	black	100	-
AR5032M1080S0001000	Ø 50	M 10x80	21	32	19	black	100	-
AR6040M815S0001000	Ø 60	M 8x15	24	40	20	black	250	250
AR6040M820S0001000	Ø 60	M 8x20	24	40	20	black	50	50
AR6040M830S0001000	Ø 60	M 8x30	24	40	20	black	200	200
AR6040M845S0001000	Ø 60	M 8x45	24	40	20	black	200	200
AR6040M865S0001000	Ø 60	M 8x65	24	40	20	black	200	-
AR6040M8120S0001000	Ø 60	M 8x120	24	40	20	black	50	-
AR6040M1016S0001000	Ø 60	M 10x16	24	40	20	black	100	-
AR6040M1020S0001000	Ø 60	M 10x20	24	40	20	black	100	-
AR6040M1025S0001000	Ø 60	M 10x25	24	40	20	black	100	-
AR6040M1030S0001000	Ø 60	M 10x30	24	40	20	black	100	-
AR6040M1035S0001000	Ø 60	M 10x35	24	40	20	black	100	-
AR6040M1040S0001000	Ø 60	M 10x40	24	40	20	black	100	-
AR6040M1045S0001000	Ø 60	M 10x45	24	40	20	black	100	-
AR6040M1060S0001000	Ø 60	M 10x60	24	40	20	black	100	-
AR6040M1215S0001000	Ø 60	M 12x15	24	40	20	black	50	-
AR6040M1230S0001000	Ø 60	M 12x30	24	40	20	black	50	-
AR6040M1235S0001000	Ø 60	M 12x35	24	40	20	black	50	-
AR6040M1260S0001000	Ø 60	M 12x60	24	40	20	black	50	-
AR8049M820S0001000	Ø 80	M 8x20	34	49	26	black	50	-
AR8049M825S0001000	Ø 80	M 8x25	34	49	26	black	50	-

Please note that the product illustrations are exemplary images that could deviate from the ordered/delivered products.

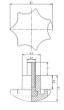
All of the dimensions are in mm should nothing to the contrary be stated.

**PU = Packaging Unit, SW = Spanner opening, n.w. = not detachable, o. K. = excl. The head, o. B. = excl. The collar, m. R. = with the radius, MOQ = Minimum Order Quantity.

** MOQ: Parts with MOQ, set-up costs may apply.

Application: hand wheels / star knobs

Material: polyamide Standard-Colour: black



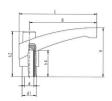


Order No.	Handle Ø	Thread Ø	Shaft Ø	Total length	Shaft height	Colour	PU*	MOQ**
	d1	d2 x L	d3	h1	h2			
AR8049M1030S0001000	Ø 80	M 10x30	34	49	26	black	25	-
AR8049M1050S0001000	Ø 80	M 10x50	34	49	26	black	50	-
AR8049M1240S0001000	Ø 80	M 12x40	34	49	26	black	50	-
AR8049M1250S0001000	Ø 80	M 12x50	34	49	26	black	50	-
AR8049M1260S0001000						black	50	-
AR8049M1290S0001000	Ø 80	M 12x90	34	49	26	black	50	-
AR8049M1615S0001000	Ø 80	M 16x15	34	49	26	black	50	-
AR8049M1640S0001000	Ø 80	M 16x40	34	49	26	black	25	50
AR8049M1650S0001000	Ø 80	M 16x50	34	49	26	black	50	-

Clamping handles with threaded bolt

HKB

Application: clamping handles Material: polyamide Standard-Colour: black



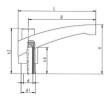


Order No.	Length	Threaded bolt	Shaft Ø	Total length	Height	Height	Height	Colour	PU*	MOQ**
	R	d x e	d1	L	h1	Н	h4			
ALSS43M510S0001000	43	M 5x10	13	51	33	37	23	black	50	-
ALSS43M520S0001000	43	M 5x20	13	51	33	37	23	black	50	-
ALSS43M615S0001000	43	M 6x15	13	51	33	37	23	black	50	-
ALSS43M625S0001000	43	M 6x25	13	51	33	37	23	black	50	-
ALSS43M640S0001000	43	M 6x40	13	51	33	37	23	black	50	-
ALSS65M615S0001000	65	M 6x15	16	75	41	50	26	black	50	-
ALSS65M620S0001000	65	M 6x20	16	75	41	50	26	black	50	-
ALSS65M630S0001000	65	M 6x30	16	75	41	50	26	black	50	-
ALSS65M640S0001000	65	M 6x40	16	75	41	50	26	black	50	-
ALSS65M820S0001000	65	M 8x20	16	75	41	50	26	black	50	-
ALSS65M833S0001000	65	M 8x33	16	75	41	50	26	black	50	-
ALSS65M847S0001000	65	M 8x47	16	75	40	50	26	black	50	-
ALSS65M1020S0001000	65	M 10x20	16	75	41	50	26	black	50	-
ALSS65M1030S0001000	65	M 10x30	16	75	41	50	26	black	50	-
ALSS65M1040S0001000	65	M 10x40	16	75	41	50	26	black	50	-
ALSS85M820S0001000	85	M 8x20	18	98	52	65	34	black	25	-
ALSS85M833S0001000	85	M 8x33	18	98	52	65	34	black	25	-
ALSS85M847S0001000	85	M 8x47	18	98	52	65	34	black	25	-
ALSS85M1020S0001000	85	M 10x20	18	98	52	65	34	black	25	-
ALSS85M1030S0001000	85	M 10x30	18	98	52	65	34	black	25	-
ALSS85M1040S0001000	85	M 10x40	18	98	52	65	34	black	25	-
ALSS85M1230S0001000	85	M 12x30	18	98	52	65	34	black	25	-
ALSS85M1240S0001000	85	M 12x40	18	98	52	65	34	black	25	-
ALSS85M1260S0001000	85	M 12x60	18	98	52	65	34	black	25	-

Clamping handles with brass threaded bush

Application: clamping handles Material: polyamide Standard-Colour: black

HKI





Order No.	Length	Thread Ø	Shaft Ø	Total length	Height	Total height	Height	Colour	PU*	MOQ**
	R	d	d1	L	h2	H	h4			
ALSS43M4S0001000	43	M 4	13	51	33	37	23	black	50	50
ALSS43M5S0001000	43	M 5	13	51	33	37	23	black	50	50
ALSS43M6S0001000	43	M 6	13	51	33	37	23	black	50	50
ALSS65M6S0001000	65	M 6	16	75	41	50	26	black	50	-
ALSS65M8S0001000	65	M 8	16	75	41	50	26	black	50	50
ALSS65M10S0001000	65	M 10	16	75	41	50	26	black	50	50
ALSS85M8S0001000	85	M 8	18	98	52	65	34	black	25	25
ALSS85M10S0001000	85	M 10	18	98	52	65	34	black	25	25
ALSS85M12S0001000	85	M 12	18	98	52	65	34	black	25	25



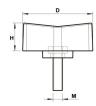
polyamide / steel

Wing screws

Application:

Material:

HMC wing screws / wing nuts





Order No.	Wing Ø	Wing height	Threaded bolt	Colour	PU*	MOQ**
	D	H	M			
IFI040120001000	30,0	12,0	M 4 x 12/13	black	1000	1000
IFI050100001000	30,0	12,0	M 5 x 10	black	1000	1000
IFI050150001000	30,0	12,0	M 5 x 15	black	1000	1000
IFI050190001000	30,0	12,0	M 5 x 19	black	1000	1000
IFI050240001000	30,0	12,0	M 5 x 24	black	1000	1000
IFI050290001000	30,0	12,0	M 5 x 29	black	1000	1000
IFI050340001000	30,0	12,0	M 5 x 34	black	1000	1000
IFI050390001000	30,0	12,0	M 5 x 39	black	1000	1000
IFI050490001000	30,0	12,0	M 5 x 49	black	1000	1000
IFI060100001000	30,0	12,0	M 6 x 10	black	1000	1000
IFI060120001000	30,0	12,0	M 6 x 12	black	1000	1000
IFI060140001000	30,0	12,0	M 6 x 14	black	1000	1000
IFI060160001000	30,0	12,0	M 6 x 16	black	1000	1000
IFI060200001000	30,0	12,0	M 6 x 20	black	1000	1000
IFI060230001000	30,0	12,0	M 6 x 23	black	1000	1000
IFI060280001000	30,0	12,0	M 6 x 28	black	1000	1000
IFI060330001000	30,0	12,0	M 6 x 33	black	1000	1000
IFI060380001000	30,0	12,0	M 6 x 38	black	1000	1000
IFI060430001000	30,0	12,0	M 6 x 43	black	1000	1000
IFI060480001000	30,0	12,0	M 6 x 48	black	1000	1000
IFI060530001000	30,0	12,0	M 6 x 53	black	1000	1000
IFI060580001000	30,0	12,0	M 6 x 58	black	1000	1000

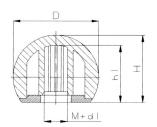
SKA



Ball knobs with cover disk

Application: balls

Material: acrylonitrile butadiene styrene





Order No.	Diameter	With thread	With hole	Depth	Height	Colour	PU*	MOQ**
		M	d1	h1	H			
870616260001000	Ø 20	M 5		15,5	18,0	black	2000	2000
870616130001000	Ø 20	M 6		15,5	18,0	black	2000	2000
870616140001000	Ø 20	M 8		15,5	18,0	black	2000	2000
870616160001000	Ø 20	M 10		15,5	18,0	black	2000	2000
870616250001000	Ø 20	-	Ø 5	15,5	18,0	black	2000	2000
870616110001000	Ø 20	-	Ø 6	15,5	18,0	black	2000	2000
870616120001000	Ø 20	-	Ø 8	15,5	18,0	black	2000	2000
870616150001000	Ø 20	-	Ø 10	15,5	18,0	black	2000	-
870616010001000	Ø 25	M 6	-	20,0	22,5	black	1000	-
870616020001000	Ø 25	M 8	-	20,0	22,5	black	500	-
870616180001000	Ø 25	M 10	-	20,0	22,5	black	2000	2000
870615990001000	Ø 25	-	Ø 6	20,0	22,5	black	2000	2000
870616000001000	Ø 25	-	Ø 8	20,0	22,5	black	2000	-
870616170001000	Ø 25	-	Ø 10	20,0	22,5	black	2000	2000
870616280001000	Ø 32	M 5	-	26,5	29,0	black	1000	1000
870616050001000	Ø 32	M 6	-	26,5	29,0	black	1000	2000
870616060001000	Ø 32	M 8	-	26,5	29,0	black	1000	-
870616200001000	Ø 32	M 10	-	26,5	29,0	black	500	-
870616300001000	Ø 32	M 12	=	26,5	29,0	black	1000	2000
870616030001000	Ø 32	-	Ø 6	26,5	29,0	black	1000	2000
870616040001000	Ø 32	-	Ø 8	26,5	29,0	black	1000	2000
870616190001000	Ø 32	-	Ø 10	26,5	29,0	black	1000	2000
870616290001000	Ø 32	-	Ø 12	26,5	29,0	black	1000	2000
870616220001000	Ø 40	M 6	-	34,5	37,0	black	500	1500
870616090001000	Ø 40	M 8	-	34,5	37,0	black	500	-
870616100001000	Ø 40	M 10	-	34,5	37,0	black	500	-
870616330001000	Ø 40	M 12	-	34,5	37,0	black	500	1500
870616310001000	Ø 40	-	Ø 5	34,5	37,0	black	500	1500
870616210001000	Ø 40	-	Ø 6	34,5	37,0	black	500	1500
870616070001000	Ø 40	-	Ø 8	34,5	37,0	black	500	1500
870616080001000	Ø 40	-	Ø 10	34,5	37,0	black	500	1500

Please note that the product illustrations are exemplary images that could deviate from the ordered/delivered products.

All of the dimensions are in mm should nothing to the contrary be stated.

**PU = Packaging Unit, SW = Spanner opening, n.w. = not detachable, o. K. = excl. The head, o. B. = excl. The collar, m. R. = with the radius, MOQ = Minimum Order Quantity.

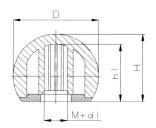
** MOQ: Parts with MOQ, set-up costs may apply.

SKA

Ball knobs with cover disk

Application: balls

Material: acrylonitrile butadiene styrene





Order No.	Diameter	With thread	With hole	Depth	Height	Colour	PU*	MOQ**
		M	d1	h1	Н			
870616320001000	Ø 40	-	Ø 12	34,5	37,0	black	500	1500

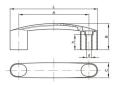
HGA 1

Bow-type handles

Application:

Material:

handles PA GF Standard-Colour: black





Order No.	Spacing	Length	Width	Height	Height	Hole Ø	Colour	PU*	MOQ**
	Α	L	С	В	h				
T1155090001000	93 +/-1	116	20	35	20	6,5	black	75	75
T1155100001000	109 +/-1	141	25	42	20	8,5	black	25	-
T1155110001000	117 +/-1	141	25	42	20	8,5	black	25	100
T1155130001000	132 +/-1	163	29	45	22	8,5	black	25	-
T1155140001000	150 +/-1	181	31	48	25	8,5	black	100	100



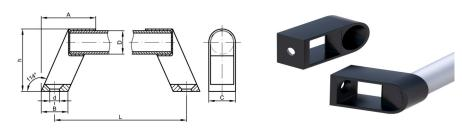
Bow-type handles

handles

Material: PA GF / aluminum

Standard-Colour: black

HGB Application:



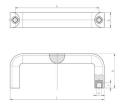
Order No.	Handle Ø	Length	Spacing	Width	Width	Height	Hole Ø	Colour	PU*	MOQ**
	D	L	Α	В	С	h	d			
T11560010001000	20	200 +/-1	47	23	26	53	6,4	black	10	10
T11560020001000	20	300 +/-1	47	23	26	53	6,4	black	10	10
T11560030001000	20	400 +/-1	47	23	26	53	6,4	black	10	10
T11560040001000	20	500 +/-1	47	23	26	53	6,4	black	10	-
T11560050001000	20	700 +/-1	47	23	26	53	6,4	black	10	10
T11560060001000	25	200 +/-1	56	29	32	60	8,4	black	10	10
T11560070001000	25	300 +/-1	56	29	32	60	8,4	black	10	10
T11560080001000	25	400 +/-1	56	29	32	60	8,4	black	10	10
T11560090001000	25	500 +/-1	56	29	32	60	8,4	black	10	10
Γ11560100001000	25	700 +/-1	56	29	32	60	8,4	black	10	10

Bow-type handles, brass tapped bushings

Application: duroplast products

Additional Info: Duroplast Material: Duroplast FS 31







Order No.	Spacing	Length	Depth	Height	Width	Thread	Colour	PU*	MOQ**
	Α	L	t	Н	В	M			
T11530010001000	109 +/- 1	124	13	45	21	M 6	black	25	150
T11530020001000	132 +/- 1	148	13	54	24	M 8	black	50	150





Cable management

Cable ducts, cable guides, clamps, holders and clips, strain reliefs.



KABA 35 Page: 354 Page: 355



KABA 50 Page: 356



Page: 357

KABA 65











Page: 362 Page: 363



Page: 364

KEBA Page: 365

Page: 366

KUBA 2 Page: 367



Page: 376





OLL60 Page: 370 Page: 371



Page: 372

ZOL Page: 373



Page: 374







Page: 377



KDF Page: 378 Page: 379



KDM Page: 380 Page: 381





Page: 375







SKR Page: 386 Page: 387





Page: 388



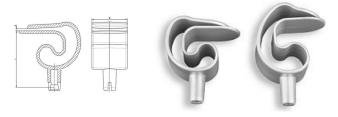
Clamp connector for cable guides

Application: cable guide

Material: acrylonitrile butadiene styrene Standard-Colour: black, aluminum-coloured similar to RAL

9006

KABA 3



Order No.	For plate thickness	Width	Lenght	Colour	PU*	MOQ**
	A	W	L			
099910060001000	8-12	40	63	black	250	-
099910061928000	8-12	40	63	silver	250	-
099910070001000	18-24	40	71	black	250	-
099910071928000	18-24	40	71	silver	250	-

Application: cable guide

Material: PP, metal plate in base Standard-Colour: black, light grey, white








	38	L	mm	mm			
099918000001000	38						
		20	760	78	black	12	-
099918002815000	38	20	760	78	white	12	-
099918007861000	38	20	760	78	grey	12	-
099918010001000	62	20	1.240	78	black	12	-
099918012815000	62	20	1.240	78	white	12	-
099918017861000	62	20	1.240	78	grey	12	-

Application:

cable guide

Material: PP, metal plate in base Standard-Colour: black, silver, white

KABA 50



Order No.	Number of chain elements	Length of element	Working total length	Mount and base	Colour	PU*	MOQ**
		mm	mm	mm			
099916021284000	25	30	750	61	black	12	-
099916021928000	25	30	750	61	silver	12	192
099916022815000	25	30	750	61	white	12	192
099916031284000	40	30	1200	61	black	12	-
099916031928000	40	30	1200	61	silver	12	192
099916032815000	40	30	1200	61	white	12	192

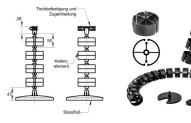


Application: cable guide

Additional Info: round, with table mount for 4 cables, in

Material: PP, metal plate in base

Standard-Colour: black, aluminum-coloured similar to RAL



Order No.	Number of chain elements	Length of element	Working total length	Mount and base	Colour	PU*	MOQ**
099941040004000	15	x 50	750	+72,5	nature	5	-
099941041284000	15	x 50	750	+72,5	black	5	-
099941041928000	15	x 50	750	+72,5	silver	5	-
099941050004000	24	x 50	1.200	+72,5	nature	5	-
099941051284000	24	x 50	1.200	+72,5	black	5	-
099941051928000	24	x 50	1.200	+72,5	silver	5	-

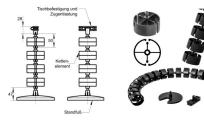


Application: cable guide

Additional Info: round, with table mount for 8 cables, in

Material: PP, metal plate in base

Standard-Colour: black, aluminium-coloured similar to RAL



Order No.	Number of chain elements	Length of element	Working total length	Mount and base	Colour	PU*	MOQ**
	15						
099941001284000	15	x 50	750	+72,5	black	5 5	-
099941001928000	15	x 50	750	+72,5	silver	5	-
099941010004000	24	x 50	1.200	+72,5	nature	5	-
099941011284000	24	x 50	1.200	+72,5	black	5	-
)99941011928000	24	x 50	1.200	+72,5	silver	5	-

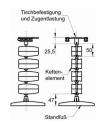


Application: cable guide

Additional Info: oval, with table mount for 4 cables, in

Material: PP, metal plate in base

Standard-Colour: black, aluminum-coloured similar to RAL





Order No.	Number of chain elements	Length of element	Working total length	Mount and base	Colour	PU*	MOQ**
	15						
099911051928000	24	x 50	1200	+72,5	silver	5	-
099911041284000	15	x 50	750	+72,5	black	12	-
099911051284000	24	x 50	1200	+72,5	black	5	-
099911040004000	15	x 50	750	+72,5	nature	12	-
099911050004000	24	x 50	1200	+72,5	nature	5	-



Application: cable guide

Additional Info: oval, with table mount for 8 cables, in

Material: PP, metal plate in base

Standard-Colour: black, aluminum-coloured similar to RAL





Order No.	Number of chain elements	Length of element	Working total length	Mount and base	Colour	PU*	MOQ**
	15						
099911011928000	24	x 50	1200	+72,5	silver	5	-
099911001284000	15	x 50	750	+72,5	black	12	-
099911011284000	24	x 50	1200	+72,5	black	5	-
099911000004000	15	x 50	750	+72,5	nature	12	-
099911010004000	24	x 50	1200	+72,5	nature	5	-



Cable guide **KAHA**

Application: cable guide

Additional Info: items in bulk - 10 items in a pouch = 1

packaging unit

Material:

Standard-Colour: black, aluminium-coloured similar to RAL

9006



Order No.	Total Length	Quantity of elements	Height	Width	Distance	Length	Distance	Colour	PU*	MOQ**
	in bulk package		H	В	L	L1	L2			
099921001928000	1000	10	35	70	66	80	100	silver	10	-
099921001284000	1000	10	35	70	66	80	100	black	10	-



Cable guide **KAHA**

Application: cable guide

Material:

Standard-Colour: black, aluminium-coloured similar to RAL

9006



Order No.	Total length	Number of elements	Height H	Width W	Spacing I	Length l1	Spacing I2	Colour	PU*	MOQ**
099921401928000										
099921401284000	1400	14	35	70	66	80	100	black	18	-
099921601928000	1600	16	35	71	66	80	100	silver	18	-
099921601284000	1600	16	35	71	66	80	100	black	18	-
099921801928000	1800	18	35	70	66	80	100	silver	18	-
099921801284000	1800	18	35	70	66	80	100	black	18	-



cable duct square

Application: cable ducts

Material: acrylonitrile butadiene styrene

Standard-Colour: black, white, grey





Order No.	Edge dimension	Edge height	Shaft length	Shaft dimension	Colour	PU*	MOQ**
	D	Н	L	d			
099909152704SET	95x95	3,5	12,3	78,3	black	160	-
099909151952SET	95x95	3,5	12,3	78,3	signalwhite	160	-
099909152711SET	95x95	3,5	12,3	78,3	grey	160	-
099909152711SEL	95x95	3,5	12,3	78,3	silver	160	-
099909162704SET	95x95	3,5	18,5	78,3	black	128	-
099909161952SET	95x95	3,5	18,5	78,3	signalwhite	128	-
099909162711SET	95x95	3,5	18,5	78,3	grey	128	-
099909162711SEL	95x95	3,5	18,5	78,3	silver	128	-
099909052704SET	95x95	3,5	22,0	78,3	black	128	-
099909051952SET	95x95	3,5	22,0	78,3	signalwhite	128	-
099909052711SET	95x95	3,5	22,0	78,3	grey	128	-
099909052711SEL	95x95	3,5	22,0	78,3	silver	128	-
099909172704SET	95x95	3,5	24,5	78,3	black	112	-
099909171952SET	95x95	3,5	24,5	78,3	signalwhite	112	-
099909172711SET	95x95	3,5	24,5	78,3	grey	112	-
099909172711SEL	95x95	3,5	24,5	78,3	silver	112	-



cable duct round **KDW**

Application: cable ducts

Material: acrylonitrile butadiene styrene

Standard-Colour: black, white, grey



Order No.	Edge dimension	Edge height	Shaft length	Shaft dimension	Colour	PU*	MOQ**
	D	Н	L	d			
099909122704SET	87,0	1,0	12,3	78,3	black	160	-
099909121952SET	87,0	1,0	12,3	78,3	signalwhite	160	-
099909122711SET	87,0	1,0	12,3	78,3	grey	160	-
099909122711SEL	87,0	1,0	12,3	78,3	silver	160	-
099909132704SET	87,0	1,0	18,5	78,3	black	128	-
099909131952SET	87,0	1,0	18,5	78,3	signalwhite	128	-
099909132711SET	87,0	1,0	18,5	78,3	grey	128	-
099909132711SEL	87,0	1,0	18,5	78,3	silver	128	-
099909042704SET	87,0	1,0	22,0	78,3	black	128	-
099909041952SET	87,0	1,0	22,0	78,3	signalwhite	128	-
099909042711SET	87,0	1,0	22,0	78,3	grey	128	-
099909042711SEL	87,0	1,0	22,0	78,3	silver	128	-
099909142704SET	87,0	1,0	24,5	78,3	black	112	-
099909141952SET	87,0	1,0	24,5	78,3	signalwhite	112	-
099909142711SET	87,0	1,0	24,5	78,3	grey	112	-
099909142711SEL	87,0	1,0	24,5	78,3	silver	112	-

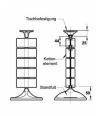
Cable guide

Application: cable guide

Material: polypropylene / metal plate in base Standard-Colour: black, white aluminum-coloured similar

to RAL 9006







Order No.	Number of chain elements	Length element mm	Working length	Fastening and base	Colour	PU*	MOQ**
099951000001000	17	x 44	748	84	black	5	180
099951001928000	17	x 44	748	84	silver	5	-
099951010001000	27	x 44	1188	84	black	5	-
)99951011928000	27	x 44	1188	84	silver	5	180

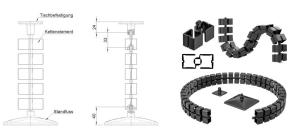
Cable guide

Application: cable guide

Material: PP, metal plate in base

Standard-Colour: black, white, aluminium-coloured





	Number of chain elements	Lenghts of elements	Effecive total lengh	Mount and base	Colour	PU*	MOQ**
099953010001000	23	x 33	759	64	black	12	-
099953010004000	23	x 33	759	64	nature	12	-
099953011928000	23	x 33	759	64	silver	12	-
099953012815000	23	x 33	759	64	white	12	-
099953020001000	38	x 33	1.254	64	black	12	-
099953020004000	38	x 33	1.254	64	nature	12	-
099953021928000	38	x 33	1.254	64	silver	12	-
099953022815000	38	x 33	1.254	64	white	12	-

Cable guide

Application: cable guide

Material: PP, metal plate in base Standard-Colour: black, silver, white, nature





	Number of chain elements	Lenghts of elements	Effecive total lengh	Mount and base	Colour	PU*	MOQ**
099953030001000	26	x 29	754	64	black	5	-
099953030004000	26	x 29	754	64	nature	5	-
099953031928000	26	x 29	754	64	silver	5	-
099953032815000	26	x 29	754	64	white	5	-
099953040001000	43	x 29	1.247	64	black	5	-
099953040004000	43	x 29	1.247	64	nature	5	-
099953041928000	43	x 29	1.247	64	silver	5	-
099953042815000	43	x 29	1.247	64	white	5	-



Cable guide **KUBA 3**

Application: cable guide

Additional Info: Please see detailed information on the

product variants in the cable management catalogue.

Material: PA, metal

black, light grey, white Standard-Colour:



Order No.	Number of chain elements	Working total length	Variant	Colour	PU*	MOQ**
099992311921000	27	756	Set zum Schrauben / Set for screwing	black	18	-
099992312833000	27	756	Set zum Schrauben / Set for screwing	white	18	-
099992321921000	45	1.260	Set zum Schrauben / Set for screwing	black	18	-
099992322833000	45	1.260	Set zum Schrauben / Set for screwing	white	18	-
099992331921000	44	1.270	Magnetvariante Tischbein / magnet version table-leg	black	18	-
099992332833000	44	1.270	Magnetvariante Tischbein / magnet version table-leg	white	18	-
099992341921000	46	1.320	freihstehende Variante / free- standing version	black	18	-
099992342833000	46	1.320	freihstehende Variante / free- standing version	white	18	-
099992317845000	27	756	Set zum Schrauben / Set for screwing	grey	18	-
099992327845000	45	1.260	Set zum Schrauben / Set for screwing	grey	18	-
099992337845000	44	1.270	Magnetvariante Tischbein / magnet version table-leg	grey	18	-
099992347845000	46	1.320	Magnetvariante Tischbein / magnet version table-leg	grey	18	-
099992121921000				black	1000	2000
099992122833000				white	1000	2000
099992127845000				grey	1000	2000

cable guide for floors

Application: cable guide

Material:

Standard-Colour: black, aluminium colored

KUBA Boden





Order No.	Lenght	Number of chain elements		PU*	MOQ**
099958010001000	1.000	25	black	30	=
099958011928000	1.000	25	silver	30	-

cable guide KUBA Slim Line

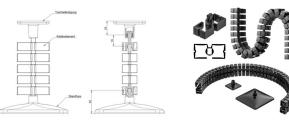
KUBA Slim

Application: cable guide

Material:

Standard-Colour: black, white, silver, uncoloured, pantone

greenery



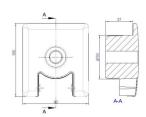
Order No.	Number of chain elements	Length of element	Working total length	Mount and base	Colour	PU*	MOQ**
099990100001000	40	x19	760	64	black	12	-
099990101928000	40	x19	760	64	silver	12	-
099990102815000	40	x19	760	64	white	12	-
099990110001000	66	x19	1260	64	black	12	-
099990111928000	66	x19	1260	64	silver	12	-
099990112815000	66	x19	1260	64	white	12	-

Adapter OL-Lock Ø60

OLL60

Application:

Material: PA 6 Standard-Colour: black






Order No.	Diameter	Drilling	Colour	PU*	MOQ**
	Ø	mm			
099980600003SET	60	16	white	84	168
099980601921SET	60	16	black	84	168

cable duct with adapter OL-Lock Ø80

OLL80

Application: cable duct Material: PA 6 GF Standard-Colour: black







Order No.	Diameter	Drilling	Colour	PU*	MOQ**
	Ø	mm			
099980801921SET	80	16	black	63	126
099980802828SET	80	16	white	63	126

ZOL

cable strain relief

Application: cable strain relief

Additional Info: for assembling in cable channel

Material: PA 6.6 Standard-Colour: black







Order No.	Туре	Remark	Colour	PU*	MOQ**
099930211921000	Kabelzugentlastung 2-teilig / Cable strain relief	Bild rechts / picture right	black	250	250
099930201921001	Adapter / adapter	Bild auf Anfrage / picture on request	black	500	-
099930240001000	Adapterplatte / adapter plate	Bild links / picture left	black	500	500

Cable holders KAT

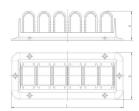
Application: cable guide

Material: acrylonitrile butadiene styrene /

polyethylene

Standard-Colour: black, white, aluminium similar to RAL

9006





Order No.	Number of loops	Length x Width	Height	Self- adhesive	Colour	PU*	MOQ**
		LxW	H				
880690270001SET	6	155 x 65	42		black	100	-
880690270003SET	6	155 x 65	42		white	100	-
880690271925SET	6	155 x 65	42		silver	100	-
880690270001SEK	6	155 x 65	42	X	black	100	200
880690270003SEK	6	155 x 65	42	X	white	100	200
880690271925SEK	6	155 x 65	42	X	silver	100	200
880690280001SET	4	110 x 65	42		black	100	-
880690280003SET	4	110 x 65	42		white	100	400
880690281925SET	4	110 x 65	42		silver	100	-
880690280001SEK	4	110 x 65	42	X	black	100	200
880690280003SEK	4	110 x 65	42	X	white	100	200
880690281925SEK	4	110 x 65	42	X	silver	100	200



Cable ducts KDN

Application: cable duct

Material: acrylonitrile butadiene styrene

Standard-Colour: black



Order No.	For plate thickness	Total height	Shaft height	Length x Width	Hole Ø	Colour	PU*	MOQ**
		Н	h	LxW	D			
099900270001000	25	26,9	25	107,8 x 27,5	4,0	black	288	288

Cable ducts to mount on table edge

Application: cable duct

Material: acrylonitrile butadiene styrene Standard-Colour: black, grey similar to RAL 7035









Order No.	For plate thickness mm		Shaft height	Width	Length	Screw down hole Ø mm	Colour	PU*	MOQ**
		Н	H1	W	L				
099908130001000	13	16,5	13,0	71,0	88,5	none	black	352	-
099908131157000	13	16,5	13,0	71,0	88,5	none	grey	352	-
099908190001000	19	22,5	19,0	71,0	88,5	4,0	black	320	-
099908191157000	19	22,5	19,0	71,0	88,5	4,0	grey	320	-
099908220001000	22	25,5	22,0	71,0	88,5	4,0	black	320	-
099908221157000	22	25,5	22,0	71,0	88,5	4,0	grey	320	-
099908250001000	25	28,5	25,0	71,0	88,5	4,0	black	320	-
099908251157000	25	28,5	25,0	71,0	88,5	4,0	grey	320	-



Cable duct KDC

Application:

Material: Standard-Colour:

ABS

black, white, grey



Order No.	Edge Ø D	Edge height	Shaft length	Shaft Ø	Colour	PU*	MOQ**
		Н	L	d			
099900650001000	71,5	3	21	60	black	400	-
099900650002000	71,5	3	21	60	grey	400	-
099900650003000	71,5	3	21	60	white	400	-
099900850001000	94,5	3	21	80	black	500	-
099900850002000	94,5	3	21	80	grey	500	500
099900850003000	94,5	3	21	80	white	500	-

Cable ducts to mount on table edge

Application: cable duct

Material: acrylonitrile butadiene styrene Standard-Colour: black, grey similar to RAL 7035









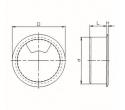
Order No.	For plate thickness mm	Edge height	Shaft height	Width	Length	Screw down hole Ø mm	Colour	PU*	MOQ**
		Н	H1	W	L				
099907130001000	13	16,5	13,0	71,0	88,5	-	black	352	704
099907131157000	13	16,5	13,0	71,0	88,5	-	grey	352	704
099907190001000	19	22,5	19,0	71,0	88,5	4,0	black	320	640
099907191157000	19	22,5	19,0	71,0	88,5	4,0	grey	320	640
099907220001000	22	25,5	22,0	71,0	88,5	4,0	black	320	-
099907221157000	22	25,5	22,0	71,0	88,5	4,0	grey	320	-
099907250001000	25	28,5	25,0	71,0	88,5	4,0	black	320	-
099907251157000	25	28,5	25,0	71,0	88,5	4,0	grey	320	-

Cable ducts with 3 sections

cable duct Application:

Material: acrylonitrile butadiene styrene Standard-Colour: black, white, grey similar to RAL 7035

KDF





Order No.	Edge Ø	Edge height	Shaft length	Shaft Ø	Colour	PU*	MOQ**
	D	H	L	d			
099900611157000	67,8	2,0	16,0	60,0	grey	250	-
099900610001000	67,8	2,0	16,0	60,0	black	200	-
099900610003000	67,8	2,0	16,0	60,0	white	200	-
099900600001000	67,8	2,0	22,0	60,0	black	200	-
099900600003000	67,8	2,0	22,0	60,0	white	200	-
099900601157000	67,8	2,0	22,0	60,0	grey	200	-

KDJ

Cable ducts with 3 sections

Application:

cable duct

Material: ABS Standard-Colour: black, white, grey similar to RAL7035,

silver painted similar to RAL 9006



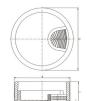
Order No.	Edge Ø	Edge height	Shaft length	Shaft outside Ø	Shaft inside Ø	Colour	PU*	MOQ**
099909192704SET	87	1,8	18,5	80	73	black	128	512
099909191952SET	87	1,8	18,5	80	73	signalwhite	128	512
099909192711SET	87	1,8	18,5	80	73	grey	128	512
099909192711902	87	1,8	18,5	80	73	silver	128	512
099909082704SET	87	1,8	21,8	80	73	black	128	-
099909081952SET	87	1,8	21,8	80	73	signalwhite	128	-
099909082711SET	87	1,8	21,8	80	73	grey	128	-
099909082711902	87	1,8	21,8	80	73	silver	128	-
099909202704SET	87	1,8	24,5	80	73	black	112	-
099909201952SET	87	1,8	24,5	80	73	signalwhite	112	-
099909202711SET	87	1,8	24,5	80	73	grey	112	-
099909202711902	87	1,8	24,5	80	73	silver	112	-



Cable ducts KDM

Application: cable duct Material: zinc diecasting

Standard-Colour: stainless steel, shiny chrome





Order No.	Surface	Edge Ø	Edge height	Shaft length	Shaft Ø	Colour	PU*	MOQ**
		D	H	L	d			
099902600004000	Edelstahl	66,0	1,3	22,0	59,0 + 1	stainless steel finish	12	-
099902600004953	Glanzchrom	66,0	1,3	22,0	59,0 + 1	shiny chrome	12	-
099901800004000	Edelstahl	88,0	1,3	22,0	79,0 + 1	stainless steel finish	8	-
099901800004953	Glanzchrom	88,0	1,3	22,0	79,0 + 1	shiny chrome	8	-

Cable ducts with 2 sections

KDQ

Application: cable duct

Material:

Standard-Colour: black, white, grey similar to RAL 7035







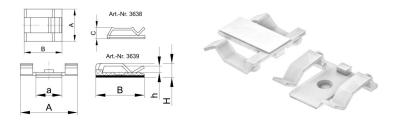
Order No.	Edge Ø	Edge height	Shaft length	Shaft Ø	Colour	PU*	MOQ**
099900660001000	70	3,8	18	60	black	200	200
099900661157000	70	3,8	18	60	grey	200	200

Cable clips

Application:

clips, cable holders

Material: polyamide Standard-Colour: uncoloured KC



Order No.	Width	Length	Height	Colour	PU*	MOQ**
	Α	В	C/H			
H36380004000	15,9	15,9	6,4	nature	5000	5000
056100000004000	15,9	16,2	6,3	nature	5000	5000
091136390004000	25,4	28,6	7,9	nature	2000	2000
H36390004000	28,6	25,4	7,9	nature	5000	-

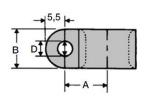


Cable clamps RRS 1

Application: clips, cable holders Material: polyamide

Standard-Colour: white







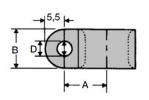
Order No.	Bundle Ø	Mounting hole Ø	Spacing	Width	Height	Colour	PU*	MOQ**
			Α	В	С			
H33120003000	3,2	4,3	8,7	9,5	1,3	white	5000	-
056100010003000	6,3	5,2-5,3	21,4	12,9	1,6	white	1000	4000
056100030003000	9,4	5,2-5,3	24,8	12,7	1,6	white	3000	3000
056100060003000	7,6	5,4-5,7	23,3	12,5	1,2	white	1000	2000
H33020003000	3,2	5,2	8,7	9,5	1,3	white	1000	-
H33130003000	4,8	4,3	9,6	9,5	1,3	white	2000	2000
H33030003000	4,8	5,2	9,6	9,5	1,3	white	2000	-
H33140003000	6,4	4,3	10,7	9,5	1,3	white	2000	-
H33150003000	7,9	4,3	11,2	9,5	1,3	white	3000	-
H33050003000	7,9	5,2	11,2	9,5	1,3	white	1000	-
H33060003000	9,5	5,2	11,8	9,5	1,3	white	2000	2000
H33070003000	11,1	5,2	12,7	9,5	1,3	white	12000	-
H33080003000	12,7	5,2	13,5	9,5	1,3	white	2000	-
H33280003000	12,7	5,2	14,1	12,7	1,3	white	10000	-
H33300003000	15,9	5,2	15,9	12,7	1,3	white	2000	-
H33320003000	19,1	5,2	17,8	12,7	1,3	white	500	-
H33330003000	20,6	5,2	19,9	12,7	1,3	white	1000	-
H33400003000	25,4	5,2	20,9	12,7	1,5	white	500	-
H33420003000	28,6	5,2	23,8	12,7	1,3	white	3000	-

Cable clamps RRS 2

Application: clips, cable holders Material: polyamide

Standard-Colour: black







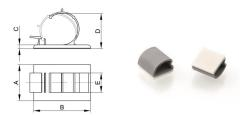
Order No.	Bundle Ø	Mounting hole Ø	Spacing	Width	Height	Colour	PU*	MOQ**
			Α	В	С			
056100040001000	12,2	5,2-5,3	28,2	12,3	1,5	black	1000	2000
056100050001000	4,7	4,5-4,7	19,6	9,6	1,2	black	1000	6000
H33620001000	3,2	4,3	8,7	9,5	1,3	black	1000	-
H33520001000	3,2	5,2	8,7	9,5	1,3	black	12000	-
H33530001000	4,8	5,2	9,6	9,5	1,3	black	2000	-
H33640001000	6,4	4,3	10,7	9,5	1,3	black	5000	-
H33540001000	6,4	5,2	10,7	9,5	1,3	black	20000	-
H33650001000	7,9	4,3	11,2	9,5	1,3	black	5000	-
H33550001000	7,9	5,2	11,2	9,5	1,3	black	2000	-
H33660001000	9,5	4,3	11,8	9,5	1,3	black	1000	-
H33740001000	6,4	5,2	11,1	12,7	1,3	black	500	-
H33760001000	9,5	5,2	12,7	12,7	1,3	black	1000	-
H33770001000	11,1	5,2	13,5	12,7	1,3	black	2000	-
H33790001000	14,3	5,2	15,3	12,7	1,3	black	1000	-
H33800001000	15,9	5,2	15,9	12,7	1,3	black	2000	-
H33810001000	17,4	5,2	16,9	12,7	1,3	black	500	-
H33830001000	20,6	5,2	19,9	12,7	1,3	black	500	-
H33900001000	25,4	5,2	20,9	12,7	1,5	black	2000	-

Self adhesive wire clamps

SKR

Application: clips, cable holders Material: polyvinyl chloride

Standard-Colour:




Order No.	Bundle Ø	Width	Lenght	Height	Height	Load capacity	Colour	PU*	MOQ**
		Α	В	h	Н	N			
056100070002000	6,1	13	13	9,4			grey	500	5000

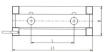


Cable strain relief ZE1

Application: strain relief Material: polypropylene

Standard-Colour: black, transparent-uncoloured








Order No.	Туре	Length	Width	spacing		Colour	PU*	MOQ**
		L1	W	Н	L			
099040011284000	Zugentlastung	60,0	22,0	18	32,0	black	500	-
099040010004000	Zugentlastung	60,0	22,0	18	32,0	nature	500	-

Strain relief ZEO

Application: strain relief Material: polyamide Standard-Colour: uncoloured





Order No.	Cable	Max. wall thickness	Mounting hole	Head Ø	Length	Head height	SW	Colour	PU*	MOQ**
	Ø		AxB	С	D	E				
099961100004000	7,0 - 7,5	0,8 - 3,0	22 x 20	25	23	8,0	17	nature	500	2500
099961110004000	7,5 - 8,5	0,8 - 3,0	22 x 20	25	23	8,0	17	nature	500	2500
099961120004000	8,5 - 9,5	0,8 - 3,0	22 x 20	25	23	8,0	17	nature	500	2500
099961650004000	9,5 - 9,8	0,8 - 3,0	26 x 23	29	23	8,5	21	nature	500	-
099961660004000	9,8 - 13,0	0,8 - 3,0	26 x 23	29	23	8,5	21	nature	500	-